# PERIYAR UNIVERSITY

(NAAC 'A++' Grade with CGPA 3.61 (Cycle - 3) State University - NIRF Rank 56 - State Public University Rank 25 SALEM - 636 011

## CENTRE FOR DISTANCE AND ONLINE EDUCATION (CDOE)

## MASTER OF COMPUTER APPLICATIONS SEMESTER - I



ELECTIVE – I: DATA ENGINEERING AND MANAGEMENT (Candidates admitted from 2024 onwards)

#### PERIYAR UNIVERSITY

CENTRE FOR DISTANCE AND ONLINE EDUCATION (CDOE) MCA 2024 admission onwards

Elective Course – I DATA ENGINEERING AND MANAGEMENT

Prepared by:

Centre for Distance and Online Education (CDOE) Periyar University Salem - 636011

#### LIST OF CONTENTS

UNIT	CONTENTS	PAGE
1	DATABASE DEVELOPMENT: Database architecture	5
	of an information system-Overview of the database	
	development process-Conceptual data modeling-	
	Relational data analysis-Roles of a data model-Physical	
	database design. DATA MANAGEMENT: Problems	60
	encountered without data management-Data	
	management responsibilities-Data management	
	activities-Roles within data management-benefits of	
	data management-Relationship between data	
	management and enterprise.	
	CORPORATE DATA MODELLING: Need for a	74
	corporate data model-Nature of a corporate data	
	model- Develop a corporate data model - Corporate	
	data model principles. DATA DEFINITION AND	86
2	NAMING: Elements of a data definition-Data naming	
Z	conventions. DATA QUALITY: Issues associated with	96
	poor data quality-Causes of poor data quality-	
	Dimensions of data quality-Data model quality-	
	Improving data quality. DATA ACCESSIBILITY: Data	105
	security-Data integrity-Data recovery.	
3	USE OF PACKAGED APPLICATION SOFTWARE:	118
	Application software packages-Impact on data	
	management. <b>DISTRIBUTED DATA AND</b>	122
	<b>DATABASES:</b> Rationale for distributing data- Perfect	
	distributed database system-Top down fragmentation	
	and partitioning. Bottom up integration-The	
	management of replication. BUSINESS	131
	INTELLIGENCE: Data warehousing- Multidimensional	
	model of data-Standard reporting tools-Online analytical	
	processing OLAP- Relational schema for a data	
	warehouse.	

	CRM: Three main pillars of CRM. GETTING TO KNOWYOURCUSTOMER:360-degreeclientview.UTILIZINGARTIFICIALINTELLIGENCEAND	141
4	<b>MACHINE LEARNING IN YOUR CRM STRATEGY:</b> Evolution of AI-Current state of AI-Teaming up AI with people- Applying AI to your CRM solution-ethical aspects of AI-An example of AI in CRM processes.	149
	CLOUD VERSUS ON PREMISE VERSUS HYBRID:	166
	Factors influencing vendor selection- Hybrid	
	deployment-what are your options. <b>CRM</b>	173
	DIFFERENTIATORS: It's not about the feature list;	
5	it's about the ecosystem-Fourth industrial revolution	
	and CRM-AI and smart cloud-To cloud or not to	
	cloud-Leveraging smart cloud into CRM-Big data-	
	Social selling and advertising- Implementation tools-	
	Sustainable CRM platform.	

## TABLE OF CONTENT

UNIT	TOPICS	PAGE NO
1		
	DATABASE DEVELOPMENT	06
2		
	CORPORATE DATA MODELLING	74
3		
	USE OF PACKAGED APPLICATION	118
	SOFTWARE	
4		
	CRM:	141
5		
	CLOUD VERSUS ON PREMISE VERSUS	166
	HYBRID:	

## UNIT I

## UNIT OBJECTIVES:

The objectives of the document focus on establishing effective data management practices within an information system. Key objectives include:

- Data Accuracy and Reliability: Ensure that data is accurate, consistent, and reliable, which is essential for informed decision-making and operational efficiency.
- Accessibility: Make data readily available to authorized users when and where needed while ensuring that it is stored for quick retrieval.
- Data Protection: Implement security measures to protect data from unauthorized access and breaches, including access controls and encryption.
- Data Integration: Combine data from various sources to provide a unified view, facilitating comprehensive analysis and reporting, often through data warehousing and ETL (Extract, Transform, Load) processes.
- Policy Establishment: Develop policies and procedures for managing data assets, including data ownership, stewardship, and compliance with regulations like GDPR or HIPAA.

These objectives aim to enhance the overall effectiveness of data management within database development and information systems

## **1. DATABASE DEVELOPMENT**

The document provides an in-depth overview of database development, explaining the key phases involved. Here's a summary of the main content for database development:

**1.1.1 Database Architecture**: The document introduces the concept of a database and its management through Database Management Systems (DBMS). It emphasizes how databases overcome the problems of traditional file-based systems by providing data independence, integration, and minimal redundancy. **1.1.2Development Process**: It outlines the development process starting from information requirements analysis, followed by creating a conceptual data model, and culminating in physical database design. The aim is to ensure that the database meets business requirements.

MCA

**1.1.3Data Clustering and Indexing**: The document explains how database performance can be enhanced through clustering and indexing techniques. These strategies are used to improve query retrieval times, though they may slow down updates.

#### 1.1.4Design Stages:

**First-cut Database Design**: In this stage, the logical schema is developed from the conceptual data model. The design should closely resemble the conceptual data model, with each entity type becoming a table and attributes forming columns.

**Optimized Database Design**: This stage involves enhancing the database design to meet performance requirements, such as faster query response times.

**1.1.5. Physical Database Design**: This final stage involves translating the conceptual data model into a physical database, using SQL-based tables and structures. It ensures that the design aligns with business needs and technical specifications.

# 1.2 DATABASE ARCHITECTURE OF AN INFORMATION SYSTEM-

#### 1.2.1 File Systems vs. Database Approach:

Initially, data was stored in file systems, closely tied to application programs. However, this led to problems such as tight coupling between programs and data structures, leading to maintenance difficulties. Databases were introduced to overcome these challenges, offering data independence, consistency, reduced redundancy, and improved data sharing.

#### 1.2.2 Database Management System (DBMS):

The document explains the role of a DBMS, which acts as an intermediary between user applications and physical data storage, allowing for data independence and managing data more efficiently.

DBMS ensures consistent and secure access to data and separates the physical storage from logical structures, enhancing flexibility.

#### **1.2.3Advantages of Database Architecture:**

**Data independence**: A layer of software separates users from how data is stored physically, ensuring that changes to physical storage do not affect applications.

**Integration and data sharing:** Databases enable data to be shared across different applications and business functions.

**Consistency and minimal redundancy**: Since data is centrally managed, issues like inconsistency and duplication are minimized.

#### 1.2.4 Schema and Physical Design:

The design of a database involves translating a conceptual data model

into a physical schema. This is typically done in stages:

#### 1.2.5 First-cut and optimized design

Each entity type from the conceptual model is turned into tables and columns in the physical design, maintaining the integrity of relationships using foreign keys and ensuring naming conventions are consistent.

This overview outlines how database architecture within an information system enhances data management, sharing, and consistency, and provides a structure for translating business requirements into a functioning database.

8

## **1.3 Overview of the database development process**

The **overview of the database development process** covers key stages of building an information system to meet user requirements. It outlines a structured approach for developing databases by following these phases:

- 1. **Information Requirements**: The first step involves gathering and understanding the specific data needs of users.
- Conceptual Data Model: After analyzing the requirements, a conceptual data model is created, often visualized as diagrams with entity types, attributes, and relationships.
- Physical Design: The conceptual model is translated into a physical database design, where database tables and their relationships are defined.
- 4. **Database Creation Scripts**: These are scripts (typically in SQL) that create the actual database structure based on the physical design.
- 5. **Implemented Database**: Finally, the database is built and populated with data, ready for use by applications.

This structure ensures that the database meets business needs and allows for efficient management and retrieval of data.

## 1.4 Conceptual data modelling-

The **Conceptual Data Modelling** a detailed explanation, including an example. It introduces key elements of data modelling, such as **entity types**, **attributes**, **and relationships**, and describes their role in defining business requirements. Here's a breakdown of the main points:

#### i. Entity Types:

An entity type represents a significant object or "thing" in the business, like an **employee**. For example, the entity type

"EMPLOYEE" may have attributes like **payroll number**, **name**, **birth date**, **department**, and **salary**.

#### ii. Attributes:

Attributes provide details about the entity. For the "EMPLOYEE" entity type, attributes such as **name** or **payroll number** represent individual data points about each employee. These attributes can identify, classify, or quantify the entity.

#### iii. Example:

A conceptual data model for an **employee** might include an additional entity type like **PROPERTY** to represent the address where employees live. This separation clarifies that **addresses** are significant objects on their own, with attributes like **number**, **postcode**, and **detail**.

The relationship between an employee and property would be represented as "resident at," showing that each employee lives at one or more properties.

#### iv. Relationships:

Relationships define how two or more entity types are associated. For example, an **employee** can "reside at" a **property**, which establishes a connection between the **EMPLOYEE** and **PROPERTY** entity types.

#### v. Relational data analysis i

Involves examining data stored in a relational database, which organizes data into tables that can be linked—or related—based on common data attributes.

This approach is foundational in modern database management systems (DBMS) and is essential for effective data management, retrieval, and manipulation.

#### **1.5 Relational Data Analysis**

**Relational Model:** The relational model organizes data into tables (also known as relations), where each table consists of rows (records) and columns (attributes). Each table represents a different entity, and relationships between tables are established through foreign keys.

#### 1.5.1 Tables and Relationships:

Tables: Each table contains data about a specific entity. For example, an "Employees" table may include columns like EmployeeID, Name, and DepartmentID.

**1.5.2 Relationships**: Relationships are established through foreign keys, which are primary keys from one table referenced in another table. For instance, the Department-ID in the Employees table may link to a Departments table.

**1.5.3 Normalization:** This process involves organizing data to reduce redundancy and improve data integrity. Normalization typically involves dividing large tables into smaller ones and defining relationships between them. The main normal forms include:

**First Normal Form (1NF):** Ensures that all columns contain atomic values and that each record is unique.

**Second Normal Form (2NF):** Builds on 1NF by ensuring that all nonkey attributes are fully functionally dependent on the primary key.

**Third Normal Form (3NF):** Ensures that all attributes are only dependent on the primary key, eliminating transitive dependencies.

**1.5.4 SQL for Data Manipulation:** Structured Query Language (SQL) is the standard language used to interact with relational databases. Key SQL commands include:

**SELECT:** Retrieve data from one or more tables.

**INSERT**: Add new records to a table.

**UPDATE:** Modify existing records.

**DELETE:** Remove records from a table.

Data Integrity: Maintaining data integrity is crucial in relational databases. This includes:

Entity Integrity: Ensures that each table has a primary key that uniquely identifies each record.

Referential Integrity: Ensures that foreign keys correctly reference primary keys in related tables, preventing orphaned records.

## 1.5.6 Data Analysis Techniques

i) Descriptive Analysis: This involves summarizing historical data to

understand trends and patterns. Common techniques include:

Aggregation functions (e.g., COUNT, SUM, AVG).

Grouping data using the GROUP BY clause.

ii) Inferential Analysis: This involves making predictions or inferences

about a population based on sample data. Techniques may include:

Hypothesis testing.

Regression analysis to identify relationships between variables.

**iii) Data Visualization**: Presenting data in graphical formats (e.g., charts, graphs) to make it easier to identify trends and insights.

Ad Hoc Queries: These are spontaneous queries created for specific analytical needs, allowing users to explore data without predefined reports.

Relational data analysis is integral to effective data management and decision-making in organizations. By leveraging the relational model, normalization, and SQL, analysts can ensure data accuracy, integrity, and accessibility, ultimately supporting informed business decisions. The structured approach to organizing and analyzing data enables organizations to harness their data assets effectively.

## 1.6 Role of a Data Model

A data model serves as a critical framework for organizing and structuring data within a database. It defines how data is connected, stored, and accessed, ensuring that the database meets the needs of users and applications effectively. Below are detailed aspects of the role of a data model:

#### a. Representation of Data Structures

A data model provides a visual representation of the data structures and their relationships. It outlines entities (such as tables in a relational database), attributes (fields within those tables), and the relationships between different entities. This representation helps stakeholders understand how data is organized and how it interacts within the system.

#### b. Facilitating Communication

Data models act as a communication tool between technical and nontechnical stakeholders. They help bridge the gap between business requirements and technical implementation by providing a common language and visual framework. This facilitates discussions about data requirements, ensuring that all parties have a clear understanding of the data needs and structure.

#### c. Guiding Database Design

A well-defined data model guides the database design process. It lays the groundwork for creating the database schema, including defining tables, columns, data types, and constraints. By following the data model, developers can ensure that the database is structured to support the necessary operations and queries efficiently.

#### d. Ensuring Data Integrity

Data models help enforce data integrity by defining rules and constraints that govern the data. For example, primary keys ensure that each record is unique, while foreign keys maintain relationships between tables. These constraints prevent data anomalies and ensure that the data remains consistent and accurate over time.

#### e Supporting Data Normalization

Data modelling plays a crucial role in the normalization process, which organizes data to minimize redundancy and dependency. By identifying entities and their attributes, a data model helps in structuring the database in a way that adheres to normalization forms (such as 1NF, 2NF, and 3NF), thereby improving data integrity and efficiency.

#### f Facilitating Change Management

As business requirements evolve, data models provide a framework for managing changes to the database structure. By maintaining a clear model, developers can assess the impact of changes, such as adding new attributes or relationships, without disrupting existing data integrity or application functionality.

#### g Enhancing Query Performance

A well-structured data model can enhance query performance by optimizing how data is stored and accessed. By defining relationships and indexing key attributes, the data model can facilitate faster data retrieval and more efficient query execution.

#### h Providing Documentation

Data models serve as documentation for the database design, capturing the rationale behind the structure and relationships. This documentation is invaluable for future reference, maintenance, and on boarding new team members who need to understand the database architecture.

#### **1.6.1 UNDERSTANDING INFORMATION REQUIREMENTS**

Understanding information requirements is a crucial phase in the development of information systems, particularly in the context of database design. This process involves gathering, analyzing, and documenting the data needs of users to ensure that the final database effectively supports their operations and decision-making processes. Below is a detailed description of this concept.

#### **o** Definition of Information Requirements

Information requirements refer to the specific data needs that users have to perform their tasks effectively. These requirements encompass the types of data to be collected, how the data will be used, the relationships between different data elements, and the constraints that must be observed.

#### **o** Importance of Information Requirements Analysis

- Alignment with Business Goals: Properly understanding and documenting information requirements ensures that the database aligns with the overall business objectives and processes. It helps in identifying what data is essential for achieving specific goals.
- User Satisfaction: By accurately capturing the needs of users, the system can be designed to provide relevant data, leading to higher user satisfaction and improved productivity.
- Reduction of Errors: A thorough analysis reduces the risk of errors in the database design, as it clarifies what data is necessary and how it should be structured.

#### • Process of Gathering Information Requirements

- > The process typically involves several steps:
- Interviews and Workshops: Engaging with stakeholders through interviews and workshops to understand their data needs and how they interact with the existing systems.
- Observation: Observing current workflows and data usage to identify gaps and opportunities for improvement.
- Document Review: Analyzing existing documentation, such as forms, reports, and user manuals, to extract relevant data requirements.
- Prototyping: Developing prototypes or mock-ups of the system to visualize how data will be used and to gather feedback from users.

#### • Documentation of Information Requirements

Once the information requirements are gathered, they must be documented clearly. This documentation typically includes:

- Conceptual Data Models: Visual representations of the data requirements, showing entities, attributes, and relationships. These models help stakeholders understand the structure of the data.
- Data Dictionaries: Detailed descriptions of each data element, including its type, constraints, and relationships with other data elements.
- Use Cases: Scenarios that describe how users will interact with the system and the data they need at each step.
- Challenges in Understanding Information Requirements
- Complexity of Business Processes: Business processes can be complex and may involve multiple stakeholders with differing needs, making it challenging to capture all requirements accurately.
- Changing Requirements: As business needs evolve, so too do information requirements. Continuous engagement with users is necessary to adapt to these changes.
- Communication Gaps: Miscommunication between technical teams and business users can lead to misunderstandings about data needs, resulting in a database that does not meet user expectations.

Understanding information requirements is a foundational step in the database development process. By thoroughly analyzing and documenting these requirements, organizations can ensure that their databases are designed to meet the specific needs of users, thereby enhancing operational efficiency and decision-making capabilities. This phase not only sets the stage for effective database design but also fosters better communication between stakeholders, ultimately leading to a successful information system implementation.

#### 1.6.2 The Basis for Physical Database Design

Physical database design is a critical phase in the database development process, translating the logical schema defined during conceptual design into a physical structure that optimizes performance, storage, and retrieval. This section outlines the key components and considerations that form the basis for effective physical database design.

#### Understanding the Logical Schema

- The logical schema represents the abstract structure of the database, detailing entities, attributes, and relationships without concern for how data is physically stored. The physical design process begins by thoroughly understanding this logical schema, which serves as the foundation for the physical implementation.
- Data Storage Considerations
- Storage Structures: The physical design must determine how data will be stored on disk. This includes choosing appropriate data structures (e.g., tables, indexes) that facilitate efficient access and modification.
- File Organization: Decisions about file organization (e.g., heap files, sorted files) impact how data is stored and accessed. The choice depends on the expected access patterns and the types of queries that will be executed.
- Indexing Strategies
- Indexes are crucial for enhancing data retrieval performance. The physical design should consider:
- Types of Indexes: Different index types (e.g., B-trees, hash indexes) may be employed depending on the data access patterns and the types of queries.
- Indexing Key Attributes: Identifying which attributes to index is essential. Primary keys and frequently queried fields are typical candidates for indexing to speed up data retrieval.
- Data Partitioning and Distribution
- Data partitioning involves dividing a database into smaller, more manageable pieces, which can improve performance and manageability. Considerations include:
- Horizontal Partitioning: Splitting a table into rows based on a specified criterion (e.g., date ranges) to enhance query performance.
- Vertical Partitioning: Dividing a table into smaller tables based on columns to optimize access to frequently accessed attributes.

#### Considerations for Data Integrity and Security

- Constraints Implementation: Physical design must enforce data integrity constraints defined in the logical schema, such as primary keys, foreign keys, and unique constraints.
- Access Control: Implementing security measures to restrict data access based on user roles is essential. This includes defining user permissions and access levels.

#### > Performance Optimization Techniques

- De-normalisation: In some cases, de-normalization may be employed to enhance performance by reducing the number of joins required during queries. This involves intentionally introducing redundancy.
- Caching Strategies: Implementing caching mechanisms can significantly improve performance by storing frequently accessed data in memory.

#### Backup and Recovery Planning

- A robust backup and recovery strategy is vital for ensuring data availability and integrity. The physical design should outline:
- Backup Frequency: Determining how often backups will be made based on data volatility and business requirements.
- Recovery Procedures: Establishing clear procedures for data recovery in the event of a failure, ensuring minimal downtime and data loss.

#### Documentation and Maintenance

- Finally, thorough documentation of the physical database design is crucial for ongoing maintenance and future enhancements. This includes:
- Schema Documentation: Detailed descriptions of the physical schema, including tables, indexes, and relationships.
- Change Management Procedures: Establishing processes for managing changes to the database structure, ensuring that updates do not disrupt operations.

The basis for physical database design lies in translating the logical schema into an optimized physical structure that meets performance, integrity, and security requirements. By carefully considering storage structures, indexing strategies, data partitioning, and backup procedures, organizations can create a robust database that supports their operational needs and facilitates efficient data management.

#### i) First Cut Database Design Stage

The first cut database design stage, often referred to as the initial or preliminary design phase, is a crucial step in the overall database development process. This stage focuses on creating a basic structure for the database based on the information requirements gathered during the analysis phase. Below is a detailed explanation of the key components and activities involved in this stage.

#### • Understanding Information Requirements

- Before embarking on the first cut design, it is essential to have a clear understanding of the information requirements. This involves:
- Gathering User Needs: Engaging with stakeholders to identify the data they need, how they will use it, and any specific constraints or requirements they may have.
- Documenting Requirements: Creating a comprehensive list of data elements, relationships, and constraints that will guide the design process.

#### • Creating a Conceptual Data Model

- The first cut design often involves developing a conceptual data model that visually represents the data requirements. This model includes:
- Entities and Attributes: Identifying the main entities (e.g., customers, products, orders) and their attributes (e.g., customer name, product price, order date).

Diagramming: Utilizing tools like Entity-Relationship Diagrams (ERD) to illustrate the entities, attributes, and relationships. This visual representation helps stakeholders understand the data structure.

## • Defining the Database Schema

- Once the conceptual model is established, the next step is to define the database schema, which includes:
- Tables: Determining the tables required to store each entity. Each table corresponds to an entity identified in the conceptual model.
- Columns and Data Types: Specifying the columns for each table based on the attributes identified. This includes selecting appropriate data types (e.g., INTEGER, VARCHAR, DATE) for each attribute.
- Primary Keys: Identifying primary keys for each table, which uniquely identify each record. For example, a customer table might use a Customer ID as the primary key.
- Foreign Keys: Establishing foreign keys to enforce relationships between tables. For instance, an Order table may include a Customer ID foreign key to link orders to customers.

#### • Normalization

- Normalization is a critical part of the first cut design stage, aimed at reducing data redundancy and improving data integrity. This involves:
- Applying Normal Forms: Ensuring that the database schema adheres to normalization rules, typically progressing through the first three normal forms (1NF, 2NF, and 3NF).
- Identifying Functional Dependencies: Analyzing the relationships between attributes to ensure that each attribute is functionally dependent on the primary key.
- Initial Performance Considerations

- While the primary focus of the first cut design is on structure and integrity, initial performance considerations should also be addressed:
- Indexing: Identifying key attributes that may benefit from indexing to improve query performance. For example, indexing frequently searched fields can enhance retrieval speed.
- Partitioning: Considering potential partitioning strategies for large tables to improve performance and manageability.
- Documentation and Review
- > The first cut design should be thoroughly documented, including:
- Schema Documentation: Detailed descriptions of tables, columns, data types, keys, and relationships.
- Model Diagrams: Visual representations of the data model, such as ER diagrams, to facilitate understanding and communication among stakeholders.
- Review and Feedback: Engaging stakeholders in a review process to gather feedback on the proposed design, ensuring that it meets their needs and expectations.

#### CONCLUSION

The first cut database design stage is a foundational step in the database development process, focusing on translating information requirements into a structured database schema. By creating a conceptual data model, defining tables and relationships, applying normalization, and considering initial performance aspects, organizations can establish a robust framework for their database that supports efficient data management and retrieval. This stage sets the groundwork for subsequent phases of the database development process, leading to a well-designed and effective information system.

#### ii) Optimized Database Design Stage

The optimized database design stage is a critical phase in the database development process that focuses on refining the initial database

design to enhance performance, efficiency, and usability. This stage involves several key activities aimed at ensuring that the database can handle the expected workload while providing quick access to data. Below is a detailed explanation of the components and considerations involved in the optimized database design stage.

#### • Reviewing the Initial Design

- Before optimization, the initial database design, often created during the first cut design stage, is reviewed. This involves:
- Assessing Data Structures: Evaluating the tables, relationships, and data types defined in the initial design to ensure they align with user requirements and performance expectations.
- Identifying Bottlenecks: Analyzing the design for potential performance bottlenecks, such as overly complex queries, redundant data, or inefficient indexing strategies.

#### • Normalization vs. De-normalization

- In the optimization stage, the balance between normalization and denormalization is carefully considered:
- Normalization: Ensures that the database is free from redundancy and maintains data integrity. This involves organizing data into separate tables and defining relationships. However, overnormalization can lead to complex queries that may degrade performance.
- De-normalization: In some cases, de-normalization may be applied intentionally to improve read performance. This process involves combining tables or adding redundant data to reduce the number of joins required during queries. De-normalization should be applied judiciously, as it can lead to data anomalies.

#### • Indexing Strategies

Effective indexing is crucial for optimizing database performance.
 This involves:

- Creating Indexes: Identifying key attributes that should be indexed to speed up data retrieval. Common choices for indexing include primary keys, foreign keys, and frequently queried columns.
- Choosing Index Types: Selecting appropriate index types (e.g., Btree, bitmap, hash) based on the nature of the data and the types of queries. For example, B-tree indexes are suitable for range queries, while hash indexes are effective for equality searches.
- Monitoring Index Performance: Regularly assessing the performance of existing indexes and adjusting them as necessary. This includes removing unused indexes that can slow down write operations.

## **o** Partitioning and Sharding

- To enhance performance and manageability, partitioning and sharding strategies may be employed:
- Partitioning: Dividing large tables into smaller, more manageable pieces (partitions) based on specific criteria (e.g., date ranges, geographical regions). This can improve query performance by allowing the database to scan only relevant partitions.
- Sharding: Distributing data across multiple database instances (shards) to balance the load and improve performance. Each shard contains a subset of the data, allowing for parallel processing of queries.
- Query Optimization
- Optimizing the queries that interact with the database is essential for performance:
- Analyzing Query Performance: Using tools to analyze the execution plans of queries to identify inefficiencies, such as full table scans or unnecessary joins.
- Refactoring Queries: Modifying queries to improve performance, which may involve rewriting them for efficiency, using subqueries, or implementing caching strategies.

- Using Stored Procedures: Implementing stored procedures to encapsulate complex logic and reduce the overhead of sending multiple queries from the application to the database.
- Data Security and Access Control
- Ensuring data security and implementing effective access controls is paramount during the optimization stage:
- Defining User Roles: Establishing user roles and permissions to restrict access to sensitive data, ensuring that users can only access the data necessary for their roles.
- Implementing Encryption: Applying encryption techniques for data at rest and in transit to protect sensitive information from unauthorized access.
- Backup and Recovery Planning
- An optimized database design must also consider backup and recovery strategies:
- Regular Backups: Establishing a schedule for regular backups to prevent data loss. This includes full, incremental, and differential backups based on the organization's needs.
- Testing Recovery Procedures: Regularly testing recovery procedures to ensure that data can be restored quickly and accurately in the event of a failure.
- Documentation and Maintenance
- Thorough documentation is essential for ongoing maintenance and optimization:
- Schema Documentation: Keeping detailed records of the database schema, including tables, indexes, constraints, and relationships.
- Change Management Procedures: Establishing processes for managing changes to the database design, ensuring that updates do not disrupt existing functionality or performance.

#### CONCLUSION

The optimized database design stage is vital for ensuring that the database not only meets the initial requirements but also performs efficiently under expected workloads. By reviewing the initial design, implementing effective indexing strategies, optimizing queries, and considering security and backup measures, organizations can create a robust and efficient database that supports their operational needs. This stage sets the foundation for a well-functioning information system that can adapt to changing requirements and scale as needed.

#### UNIT SUMMARY:

Database development is a multifaceted process that involves the creation and management of databases to meet specific information needs. This process ensures data accuracy, consistency, and reliability, which are crucial for informed decision-making and operational efficiency. Below is a comprehensive summary of the key components involved in database development based on the provided content.

#### **Objectives of Database Development**

- Data Accuracy and Reliability: Ensuring that data is correct and trustworthy for effective decision-making.
- Accessibility: Making data readily available to authorized users while maintaining quick retrieval.
- Data Protection: Implementing security measures to safeguard data from unauthorized access and breaches.
- Data Integration: Combining data from various sources to provide a unified view for comprehensive analysis and reporting.
- Policy Establishment: Developing procedures for managing data assets, including compliance with regulations like GDPR or HIPAA.

#### • Database Architecture

- File Systems vs. Database Approach: Traditional file systems were limited by their tight coupling with application programs, leading to inefficiencies. The database approach allows for data independence and better management of data as a shared resource through a Database Management System (DBMS).
- > Three-Level Schema Architecture: This architecture includes:

- > Logical Level: Defines the structure of the data and relationships.
- > Internal Level: Details how data is physically stored.
- > External Level: Represents how data is viewed by users.

#### • Database Development Process

- Understanding Information Requirements: Gathering and documenting user needs to ensure that the database meets their requirements.
- Conceptual Data Modelling: Creating a visual representation of data requirements, including entities, attributes, and relationships.
- Normalization: Organizing data to reduce redundancy and improve integrity, typically progressing through various normal forms (1NF, 2NF, 3NF).

#### • Physical Database Design

- Schema Definition: Translating the conceptual model into a physical schema, defining tables, columns, data types, and constraints.
- Physical Storage Design: Optimizing how data is stored on disk, including file organization, indexing strategies, and partitioning.
- Performance Optimization: Implementing techniques such as denormalization, caching, and indexing to enhance database performance.

#### • Relational Data Analysis

- Relational Model: Data is organized into relations (tables) consisting of attributes (columns) and tuples (rows).
- Normalization Process: Ensuring that data is structured to eliminate update anomalies and maintain data integrity.

#### • **Documentation and Maintenance**

- Schema Documentation: Keeping detailed records of the database schema for ongoing maintenance.
- Change Management: Establishing procedures for managing updates to the database structure without disrupting existing functionality.

Database development is a structured process that encompasses various stages, from understanding user requirements to designing and optimizing the database. By adhering to best practices in data management, organizations can create effective databases that support their operational needs, enhance data accessibility, and ensure data security and integrity. This comprehensive approach not only facilitates efficient data management but also aligns with business objectives, ultimately leading to improved decision-making and operational efficiency.

## 2. DATA MANGEMENT

Data Management: Data management refers to the systematic organization, storage, retrieval, and protection of data within an information system. It encompasses a variety of processes and practices aimed at ensuring that data is accurate, accessible, secure, and usable for decision-making and operational efficiency. Below is a detailed description of the key components and principles of data management.

- Objectives of Data Management
- > The primary objectives of data management include:
- Data Accuracy and Reliability: Ensuring that data is correct and trustworthy is crucial for informed decision-making and maintaining operational efficiency. High-quality data helps organizations avoid costly mistakes and enhances credibility.
- Data Accessibility: Data must be readily available to authorized users when and where it is needed. This involves implementing efficient storage solutions that support quick retrieval and use of data.
- Data Protection: Protecting data from unauthorized access, breaches, and other security threats is essential. This includes implementing access controls, encryption, and data masking techniques to safeguard sensitive information.

MCA

- Data Integration: Combining data from various sources to provide a unified view is vital for comprehensive analysis and reporting. This often involves data warehousing and ETL (Extract, Transform, Load) processes to consolidate data from disparate systems.
- Policy Establishment: Establishing policies and procedures for managing data assets is necessary for data ownership, stewardship, and compliance with regulations such as GDPR or HIPAA. This ensures that data is managed responsibly and ethically.
- Database Development Process
- Data management is closely tied to the database development process, which includes:
- Understanding Information Requirements: Gathering and documenting user needs to ensure that the database meets their requirements. This involves engaging with stakeholders to identify the data they need and how they will use it.
- Conceptual Data Modeling: Creating a visual representation of data requirements, including entities, attributes, and relationships. This model serves as a blueprint for the database design.
- Normalization: Organizing data to reduce redundancy and improve integrity. This process involves applying normalization rules to ensure that data is structured efficiently, typically progressing through various normal forms (1NF, 2NF, 3NF).
- Database Architecture
- Data management relies on a well-defined database architecture, which includes:
- > Three-Level Schema Architecture: This architecture consists of:
- > Logical Level: Defines the structure of the data and relationships.
- > Internal Level: Details how data is physically stored.
- > External Level: Represents how data is viewed by users.
- Database Management System (DBMS): The software that manages databases, providing a suite of tools for data definition,

manipulation, and administration. A DBMS facilitates data independence, integration, and security.

- > Data Governance and Compliance
- Effective data management includes establishing data governance frameworks to ensure data quality, security, and compliance with regulations. This involves:
- Data Stewardship: Assigning responsibilities for data management to ensure accountability and oversight.
- Compliance Monitoring: Implementing measures to monitor compliance with data protection regulations and industry standards.
- Data Quality Management
- > Data quality is a critical aspect of data management. It involves:
- Data Profiling: Assessing the quality of data by analyzing its accuracy, completeness, consistency, and timeliness.
- Data Cleansing: Identifying and correcting errors or inconsistencies in the data to ensure high-quality information.
- Data Validation: Establishing rules and processes to ensure that data entered into the system meets predefined standards.
- Data Security Measures
- Data management includes implementing security measures to protect data from unauthorized access and breaches:
- Access Control: Defining user roles and permissions to restrict access to sensitive data.
- Encryption: Using encryption techniques to protect data at rest and in transit.
- Backup and Recovery: Establishing robust backup and recovery strategies to ensure data availability and integrity in case of hardware or software failures.
- Data Lifecycle Management
- Managing the entire lifecycle of data from creation to deletion is essential for effective data management:

- Data Creation: Ensuring that data is captured accurately and efficiently.
- Data Maintenance: Regularly updating and maintaining data to ensure its relevance and accuracy.
- Data Archiving and Deletion: Implementing policies for archiving obsolete data and securely deleting data that is no longer needed.

#### Conclusion

Data management is a comprehensive discipline that encompasses various practices and processes aimed at ensuring the effective use of data within organizations. By focusing on data accuracy, accessibility, protection, integration, and compliance, organizations can leverage their data assets to support informed decision-making and enhance operational efficiency. Effective data management not only improves data quality but also fosters trust and accountability in data-driven environments.

## 2.1 THE PROBLEMS ENCOUNTERED WITHOUT DATA MANAGEMENT

Without effective data management, various problems can arise that negatively impact business operations, decision-making, and efficiency. Here's a detailed description of some key issues that can emerge:

#### • Data Inconsistency

Description: Different departments or systems may store different versions of the same data, leading to confusion and errors. For example, a customer's contact information may be updated in the sales database but not in the marketing or support systems, leading to miscommunication. Impact: This inconsistency can lead to erroneous analysis, loss of trust in the data, and inefficiency in operations due to duplicated or outdated information.

#### Data Redundancy

**Description**: When there is no central data management system, the same data is often stored in multiple locations. This duplication wastes storage space and increases maintenance efforts.

**Impact**: Data redundancy complicates updates and increases the likelihood of errors, as changes made in one system might not be reflected in another.

#### • Lack of Data Integrity

**Description**: Data integrity refers to the accuracy and reliability of data. Without proper management, data can become corrupted, incomplete, or inaccurate due to human errors, system failures, or improper data entry.

**Impact**: Poor data integrity affects decision-making, forecasting, and reporting, leading to misinformed business strategies and reduced competitiveness.

#### • Difficulty in Data Access and Retrieval

**Description**: Without centralized or well-organized data storage, retrieving specific data becomes a challenge. Users may struggle to find the right information in a timely manner.

**Impact**: This delays business processes, affects productivity, and can hinder the timely decision-making required in fast-paced environments.

#### • Data Security Risks

**Description**: Inadequate data management often leads to gaps in security, such as unsecured databases, lack of encryption, or improper access controls.

**Impact**: This makes data more vulnerable to breaches, theft, or unauthorized access, which can result in financial loss, legal penalties, and damage to reputation.

#### • Compliance Issues

**Description**: Organizations are required to comply with various regulations like GDPR, HIPAA, and others, which mandate strict rules on how data is collected, stored, and processed. Without proper data management, it's difficult to ensure compliance.

**Impact**: Non-compliance can result in heavy fines, legal action, and operational shutdowns, along with reputational damage.

#### Inefficient Data Analysis Description:

Without organized data management, it becomes hard to integrate and analyze data effectively, limiting the organization's ability to derive insights and make data-driven decisions.

Impact: This inefficiency stifles innovation, slows down problem-solving,

and leads to missed opportunities.

#### • High Operational Costs

**Description**: The cost of maintaining disorganized, duplicated, or inconsistent data across various systems can add up. This includes hardware, storage, and personnel costs associated with maintaining unoptimized systems.

#### • Poor Decision Making

**Description**: Without accurate, reliable, and timely data, decision-makers are forced to rely on incomplete or outdated information.

**Impact**: This can result in strategic missteps, misallocation of resources, and ultimately, lost business opportunities.

#### • Slow Innovation and Adaptability

**Description**: Data management enables the efficient organization, analysis, and leveraging of data for strategic insights. Without it, companies struggle to identify trends, emerging needs, or areas for innovation.

**Impact**: This limits a company's ability to adapt to changing market conditions or to innovate in response to new trends.

#### • Data Silos

**Description**: Data silos occur when data is isolated in separate systems or departments, preventing a holistic view of the organization's information.

**Impact**: This isolation hinders collaboration, reduces transparency, and makes cross-departmental analysis more difficult, impeding overall efficiency.

#### Conclusion

The absence of robust data management results in inefficiencies, increased risk, poor decision-making and operational bottlenecks. Investing in a good data management strategy is critical for ensuring data consistency, integrity, security, and accessibility, leading to improved business outcomes.

## 2.2 DATA MANAGEMENT RESPONSIBILITIES

Data management encompasses a range of activities and responsibilities to ensure that an organization's data is effectively organized, accessible, secure, and utilized for decision-making. This document outlines the core responsibilities of data management to help ensure data is properly governed, maintained, and optimized for business use.

#### 1. Data Governance

Responsibility: Establish and enforce the policies, procedures, and standards that govern how data is managed across the organization.

#### Key Tasks:

- > Define and implement data ownership and stewardship roles.
- > Develop data policies on access, retention, usage, and compliance.
- > Set up governance committees and frameworks to oversee data practices.
- Monitor compliance with relevant regulations (e.g., GDPR, HIPAA).
- > Ensure all employees understand their responsibilities related to data.

#### 2. Data Collection

Responsibility: Ensure that data is collected accurately, consistently, and in alignment with business requirements.

#### Key Tasks:

- Design and implement standardized data collection processes.
- > Define rules for data entry, ensuring it meets quality standards.
- Regularly review data sources for reliability and relevance.
- > Manage tools and technologies used for data input and tracking.
- > Work with departments to identify new data collection needs.

#### 3. Data Quality Management

Responsibility: Maintain high standards of data accuracy, completeness, and reliability.

#### Key Tasks:

- > Establish metrics and KPIs for assessing data quality.
- > Implement regular audits to detect and resolve data inconsistencies.
- > Create data validation and cleansing processes.
- > Develop protocols to handle missing, duplicated, or incorrect data.
- > Train employees on best practices for maintaining data quality.

#### 4. Data Storage & Archiving

Responsibility: Organize and securely store data, ensuring that it can be easily retrieved and used when needed.

#### Key Tasks:

- Design an effective data architecture that supports both current and future data storage needs.
- > Implement data archiving solutions to store historical data securely.
- Ensure data is stored in compliance with regulations (e.g., data residency laws).
- > Optimize storage solutions to balance performance, cost, and capacity.
- > Maintain backup and disaster recovery plans to avoid data loss.

#### 5. Data Security

Responsibility: Protect data from unauthorized access, breaches, and other security threats.

#### Key Tasks:

- > Implement access control measures (e.g., role-based access control).
- > Encrypt sensitive data both in transit and at rest.

- > Monitor systems for security vulnerabilities and respond to potential threats.
- Regularly update security protocols in line with new technologies and threats.
- Educate employees about data security best practices and social engineering risks.
- Ensure compliance with cyber-security frameworks and data protection regulations.

#### 6. Data Access & Retrieval

Responsibility: Ensure data is easily accessible to authorized users while preventing unauthorized access.

#### Key Tasks:

- Develop a user-friendly data retrieval system that allows employees to access data when needed.
- > Create rules and protocols for data access permissions.
- Implement search tools and metadata management to improve data discoverability.
- Ensure data is available in real-time or near real-time to support decisionmaking.
- > Audit data access regularly to prevent unauthorized use or misuse.

#### 7. Data Integration

Responsibility: Facilitate the integration of data from different systems, departments, or sources to provide a unified view.

#### Key Tasks:

- > Establish data integration protocols that align with organizational goals.
- > Implement data warehousing or data lake solutions for integrated analysis.

- Create ETL (Extract, Transform, Load) processes to combine data from different sources.
- > Ensure that integrated data is consistent and free of conflicts.
- Collaborate with IT and data analytics teams to ensure systems compatibility.

# 8. Data Reporting & Analysis

Responsibility: Provide tools and frameworks for analyzing data and generating reports to support decision-making.

#### Key Tasks:

- > Implement business intelligence (BI) tools and dashboards.
- > Define reporting templates that reflect key business metrics and objectives.
- > Automate reporting processes where possible to improve efficiency.
- Regularly update analytical models and tools to meet changing business needs.
- > Train business users to utilize self-service reporting tools.

#### 9. Data Lifecycle Management

Responsibility: Oversee the entire data lifecycle, from creation to deletion or archiving.

#### Key Tasks:

- Define and implement data retention schedules based on business and regulatory needs.
- Ensure that outdated or obsolete data is appropriately archived or destroyed.
- Track the lifecycle of data assets to ensure compliance with data governance policies.

37

> Optimize data storage to remove unnecessary duplicates and free up space.

# **10. Data Privacy & Compliance**

Responsibility: Ensure that data management processes align with applicable privacy laws and regulations.

#### Key Tasks:

- Understand and implement requirements of laws such as GDPR, HIPAA, and CCPA.
- > Develop and enforce policies around data anonymization and pseudonymization.
- > Ensure user consent is obtained where required, especially for personal data collection.
- Conduct regular privacy impact assessments to mitigate risks.
- > Handle data subject requests (e.g., access, correction, deletion) in accordance with legal mandates.

### 11. Data Stewardship

Responsibility: Assign roles to manage data resources effectively across departments or functions.

#### Key Tasks:

- Appoint data stewards to oversee specific data domains or functions.
- > Create clear roles and responsibilities for data management across departments.
- > Ensure data stewards are equipped with the resources and tools to maintain high data quality.

MCA

Facilitate communication and collaboration between data stewards and IT teams.

### 12. Training & Support

Responsibility: Provide training to staff to ensure they understand their roles in maintaining data quality and security.

#### Key Tasks:

- Develop a training program to educate employees on data management best practices.
- > Provide ongoing support for data-related tools and technologies.
- Ensure users understand data privacy, compliance, and security requirements.
- Monitor user engagement with data tools and offer refresher training where needed.
- Effective data management is crucial to ensuring that an organization's data is accurate, secure, and valuable for business decision-making. These responsibilities span across various roles and functions, emphasizing the need for collaboration, adherence to best practices, and continuous improvement in managing data assets.

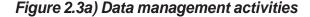
# 2.3 DATA MANAGEMENT ACTIVITIES

To fulfill the above responsibilities, the data management function needs to identify the specific activities that it needs to carry out and then obtain sufficient resources toperform the activities. These activities are shown in Figure 3.1.

An important early activity for the success of any data management initiative is to educate all concerned about the importance of data management to the organization and the role that they play in data management.

- This education, of course, involves the staff directly concerned in the data management function. It must also be directed towards the business and user community at all levels, from senior management through to the end-users of the information systems who may be responsible for collecting and inputting data, and also at the technical staff in the IT or IS department who need to follow and use the products delivered through data management.
- If application development is 'outsourced', those involved in the procurement procedures must also be made aware of the importance of data management so that they can ensure that adherence to the data management standards is included in the contracts with the development company.

Another important early task is to develop the organization's data management policy and strategy. The policy document sets out what the business expects from the data management initiative and how business managers, end-users of the information systems and the IT or IS staff relate to the data management staff. This needs to be endorsed at the highest level within the organization. Once the policy is endorsed, it is possible to develop the strategy of how to meet the data management goals and targets.





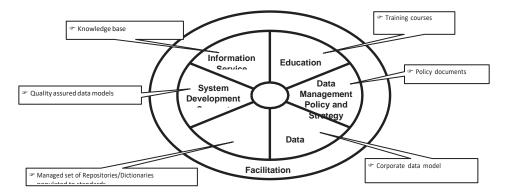
One of the principal tasks of data management is to develop the corporate data definitions for the organisation. Key to this is the development of a data model or a set of data models that encapsulate all of the business organisation's information needs. The data definitions can then be derived from these models. Each data definition must be 'owned' by an appropriate business authority, and data management must seek out a suitable owner. The data models and the ownership are the 'front of house' facets of data definition. Behind the scenes there needs to be a number of standards covering the way that data models are to be developed, the format that data definitions are to take and the way that data 'objects', such as entity types, attributes, tables and columns, areto be named.

Data management is a complex activity and it is doubtful if much will be achieved without some automated tool support. There is a need, therefore, to identify and procure these tools and a need to have procedures in place to ensure that the tools are used consistently and that the information stored in the tools is available when required.

If data management is to be successful, it must influence the way that data is defined and handled in any new or replacement systems. It is very important, therefore, that the staff who are charged with the responsibility for data management interact with and support the staff involved in developing future information systems. It is too easy for systems developers to see any standards, including standard corporate data definitions, as constraints on their freedom of action and, perhaps, a potential source of delay to the completion of their project. The interaction between data managers and system developers must be managed so that the system developers see the data managers as a positive resource that are of benefit to their project.

Once data management is up and running, the data managers probably have a greater knowledge than the business staff of what data and information is available within the organisation, where it is available and how it is used. The data management staff can, therefore, provide a valuable information service to the business and to the IT or IS staff. They can, in effect, provide a 'one-stop shop' for information about information and data.

As with any other function, functional management has to be in place to ensure that all of these activities are co-ordinated and facilitated. There must be adequate resources to carry out the activities. The activities must be prioritised and planned so that the service provided by the data management function provides the support to the organisation that is expected and required. Figure 2.2 shows the key deliverables to be expected from Each of these activities.



#### Figure 2.3b) Data management deliverables

The IT or IS department is often cast in the role of 'advocate' for the creation and implementation of a data management function. It is often the view of the business that the management of data is solely the responsibility of the IT or IS staff. Certain aspects of physical data management, such as database administration, do naturally fall within the overall IT or IS responsibility, but the management of data and its associated information, as an asset to enable the business to exploit its huge investment in data, isvery much the responsibility of the business and, as such, the business must sponsor it and be involved in it. The business must drive data management.

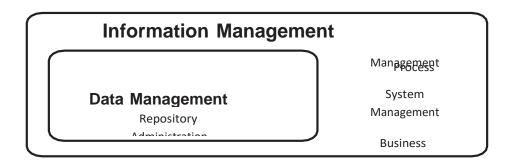
# 2.4 ROLES WITHIN DATA MANAGEMENT

The BCS Data Management Specialist Group has identified three distinct roles within the data management function. These roles are data administration, database administration and repository administration.

In its publication Data Management, the Central Computer and Telecommunications Agency (1994b) showed the relationship between data management, these three roles and the broader concept of information management using the diagram in Figure 2.3.c

The roles in this particular view of information management that are outside the scope of data management include process management, which looks at the business processes that use data; system management, which is the management of the computer systems that support the business processes; and business information support, which provides a service to the business users to enable them to exploit the information available. System management is now more commonly known as IT service management.

# Figure 2.3 c )The relationship between data management and information management



You should be aware that this is not the only view of what constitutes information management. However, this view is good enough for our purposes because it happens to coincide with the three roles within data management as seen by the BCS DataManagement Specialist Group.

Data administration is concerned with mechanisms for the definition, quality control and accessibility of an organization's data. This is the role that takes a corporate view of data as it is used by the business. It is a policymaking role in that it must set down the rules and procedures for data definition, data quality and data usage, but it may also be involved in developing, on the business's behalf, draft data definitions, carrying out data quality audits and the consequent cleansing of the data. It is often called upon to provide advice and expertise on data modeling to system-development projects. Alternatively it may be called upon to assure the quality of data models developed by system- development project staff. Data administration is the least technical of the three data management roles. Further discussion of the areas included within the responsibilities of the data administration role is provided..

Database administration is concerned with the management and control of the software used to access physical data. Database administrators carry out the day-to-day administration of the various databases and their associated database management systems. Routinely this involves monitoring the performance of the database, removing or archiving data that is obsolescent and maintaining backups in case of emergencies. It may also involve reordering or restructuring the database to improve performance. Database administration may also be called upon to provide expertise on physical database design to projects that are developing IT systems. Alternatively it may becalled upon to assure the quality of physical database designs to ensure that they conform to corporate standards. See Chapter 10 for further discussion of the databaseadministration role.

Repository administration is concerned with the management and control of the software in which 'information about information' is stored, manipulated and defined. As such it is a role whose scope is the internal support of the data management function and I normally refer to repository administration as being the 'provision of database administration specifically to support data administration'. It is the most technical of the three data management roles. See Chapter 11 for further discussion of the repository administration role.

# 2.5 THE BENEFITS OF DATA MANAGEMENT

Many Benefits are claimed for data management. Nearly all these benefits make soundbusiness sense and can be recognized as such. Unfortunately not all of them can be related to direct cost savings. It therefore requires a degree of faith on the part of senior management that, when embarking on data management, the end result will justify the cost and the effort.

MCA

Every organization is different. It is useful to consider the potential benefits in two areas:

- those that are business related;
- Those that are related to information technology and systems.

The main benefit that is business related is the increased availability of information through the sharing of data between the disparate IT systems. There should also be an improvement in data quality. These will lead to an improvement in the overall efficiency and effectiveness of the organization. This will, in turn, lead to an enhanced level of customer service, improving the organization's competitive edge.

It should also be possible to identify tangible benefits that are business related, such as a financial 'return on investment', that follow on from the implementation of data management, for example staff savings through a reduction in rekeying of data ora reduction in the cost of marketing mailings through the eradication of duplicate customer data.

The benefits from data management related to information technology and systems will be more tangible than the benefits related to the business. The reuse of information and data analysis products (data models and so forth) and data definitions will result in an increase in productivity in systems development, leading to cost savings. Because of the use of common data definitions and a common approach to the management of data in general, there will also be savings in the cost of the maintenance of applications.

# 2.6 THE RELATIONSHIP BETWEEN DATA MANAGEMENT AND ENTERPRISE

# ARCHITECTURE

If an organization is far-sighted enough to implement data management, there is also a good chance that the organization has embraced the concept of enterprise architecture. In general, enterprise architecture about understands the different elements that make up the enterprise, including the people, the information, the processes, the communications and, very importantly, how those elements interrelate. By implementing an enterprise architecture, an organization attempts to determine how these elements work together to meet its current and future goals.

There are a number of enterprise architecture frameworks publicly available including:

- US Department of Defense Architecture Framework (DoDAF);
- UK Ministry of Defence Architecture Framework (MODAF);
- Open Group Architecture Framework (TOGAF);
- Framework for Enterprise Architecture developed by John Zachman (alsocommonly known as the Zachman Framework).

DoDAF (dodcio.defense.gov/dodaf20.aspx) and MODAF (www.modaf.com) are specifically targeted at the defence communities of the respective nations. Both of these architecture frameworks see the overall enterprise described using a number of separate views, particularly an operational view (organisations, locations, processes, information flows and so on), a systems view (interfaces, data specifications, protocols and so on), and a technical standards view (the supporting standards and documents).

TOGAF (www.opengroup.org/togaf) is an enterprise architecture framework, developed by members of The Open Group Architecture Forum (www.opengroup.org/architecture), that uses models at four levels: Business, Application, Data and Technology. TOGAF can be used by any organisation that wishes to develop an enterprise architecture.

DoDAF, MODAF and TOGAF look at various aspects of an enterprise from different viewpoints. The Framework for Enterprise Architecture developed by John Zachman (www.zachman.com) exemplifies this idea. His framework consists of six columns and six rows.

The columns of the Framework for Enterprise Architecture are:

- the 'what' the 'inventory sets' of the enterprise this is the perspective that looks at the information and its representation as data used by the enterprise;
- the 'how' the 'process flows' of the enterprise;
- the 'where' the 'distribution networks' of the enterprise;
- the 'who' the 'responsibility assignments' of the enterprise;
- the 'when' the 'timing cycles' of the enterprise;
- the 'why' the 'motivation intentions' of the enterprise.

The first five rows of the Framework for Enterprise Architecture are:

- the 'executive perspective' the view of the business context planners with models for Each column that document the scope of the enterprise;
- the 'business management perspective' the view of the business concept owners with models for Each column that document the

business concepts within the enterprise, the business definition models;

- the 'architect perspective' the view of the business logic designers with models for Each column that document the system logic within the enterprise, the system representation models;
- the 'engineer perspective' the view of the business physics builders with models for Each column that document the technology of the enterprise, thetechnology specification models;
- the 'technician perspective' the view of the business component implementers with models for Each column that document the tools of the enterprise, the toolconfiguration models.

The sixth row of the Framework for Enterprise Architecture represents the functioning enterprise.

All of these enterprise architecture frameworks involve the specification of information or data, or both, at a number of different levels. It is highly likely, therefore, that there will need to be close co-operation between the data management function and whoever is responsible for the development of the enterprise architecture.

# **UNIT SUMMARY**

This chapter started by looking at the problems encountered when there is no data management. The formal definition of data management was presented, followed by the responsibilities of a data management function and the activities and deliverables associated with those responsibilities. The three roles within data management (data administration, database administration and repository administration) were then introduced. The business-related and systems-related benefits of data management were discussed and the chapter concluded by looking at the relationship between data management and enterprise architecture.

### Let us sum up:

Data Modeling: Designing data structures and relationships to ensure data is stored in a logical and efficient manner. This includes creating entity-relationship diagrams and defining data schemas.

Data Warehousing: Centralizing data from different sources into a data warehouse to support reporting, analysis, and business intelligence.

Data Archiving: Storing historical data in a manner that ensures it is preserved and can be accessed when needed, while freeing up primary storage resources.

# Check your progress

1. What is the primary purpose of a database management system (DBMS)?

- a) To manage file systems
- b) To provide a way to store and retrieve data
- c) To manage operating system resources
- d) To handle hardware drivers
- Answer: b) To provide a way to store and retrieve data
- 2. Which of the following is NOT a type of database model?

- a) Relational
- b) Hierarchical
- c) Object-oriented
- d) Graphical
- Answer: d) Graphical
- 3. What does SQL stand for?
- a) Structured Query Language
- b) Sequential Query Language
- c) Standard Query Language
- d) Simple Query Language
- Answer: a) Structured Query Language
- 4. In the relational database model, what is a "tuple"?
- a) A column in a table
- b) A row in a table
- c) A table in a database
- d) An attribute in a column
- Answer: b) A row in a table
- 5. Which of the following is a type of key used to uniquely identify a record in
- a table?
- a) Foreign Key
- b) Composite Key
- c) Primary Key
- d) Secondary Key

#### Answer: c) Primary Key

- 6. What does the term "normalization" refer to in database design?
- a) Optimizing database queries
- b) Eliminating redundancy and dependency
- c) Backing up the database
- d) Adding security features

Answer: b) Eliminating redundancy and dependency

- 7. What is the purpose of a "foreign key" in a relational database?
- a) To uniquely identify a record within its own table
- b) To link two tables together
- c) To store metadata about the table
- d) To index the columns in a table
- Answer: b) To link two tables together
- 8. Which normal form is concerned with eliminating transitive dependency?
- a) First Normal Form (1NF)
- b) Second Normal Form (2NF)
- c) Third Normal Form (3NF)
- d) Boyce-Codd Normal Form (BCNF)
- Answer: c) Third Normal Form (3NF)
- 9. What is an "entity" in Entity-Relationship (ER) modeling?
- a) A type of database query
- b) A data type used in a database

c) An object that exists in the database, such as a person, place, or thing

d) A type of database index

Answer: c) An object that exists in the database, such as a person, place, or thing

10. What does a "JOIN" operation do in SQL?

a) Deletes records from two tables

b) Combines rows from two or more tables based on a related column

c) Updates records in a single table

d) Creates new tables

Answer: b) Combines rows from two or more tables based on a related column

11. In a relational database, what does "ACID" stand for?

- a) Atomicity, Consistency, Isolation, Durability
- b) Analysis, Control, Integrity, Data
- c) Atomicity, Consistency, Indexing, Deletion
- d) Authorization, Consistency, Isolation, Data

Answer: a) Atomicity, Consistency, Isolation, Durability

12. What type of relationship is represented when an entity is related to itself?

- a) One-to-Many
- b) Many-to-Many
- c) One-to-One
- d) Self-referential

#### Answer: d) Self-referential

- 13. Which SQL clause is used to filter records in a query?
- a) SELECT
- b) FROM
- c) WHERE
- d) GROUP BY
- Answer: c) WHERE
- 14. What is a "view" in a database?
- a) A physical copy of the database
- b) A stored procedure
- c) A virtual table based on a query
- d) A type of database index
- Answer: c) A virtual table based on a query
- 15. Which database design concept involves creating a single comprehensive table that includes all data for a given application?
- a) De-normalization
- b) Normalization
- c) Data Warehousing
- d) Data Mining
- Answer: a) De-normalization

#### Self-assessment questions:

 What is the role of a Database Management System (DBMS) in an information system?

- 2) Explain the concept of data independence in database architecture.
- 3) Describe the key phases of the database development process.
- 4) What is conceptual data modeling and why is it important?
- 5) Discuss the principles and methods involved in relational data analysis.
- 6) How do data models contribute to the design of a physical database?
- 7) What are the common functions provided by a database management system?
- 8) What problems can arise without proper data management?
- 9) Outline the main responsibilities involved in data management.
- 10) Describe the key activities associated with data management.
- 11) Identify the roles typically involved within data management and their functions.
- 12) What are the benefits of implementing effective data management practices?
- 13) How does data management relate to overall enterprise goals and objectives?

# **Suggested readings**

- 1. "Database System Concepts", Authors: Abraham Silberschatz, Henry Korth,
- S. Sudarshan
- 2. "Designing Data-Intensive Applications: The Big Ideas Behind Reliable, Scalable, and Maintainable Systems"Author: Martin Kleppmann

# Glossary

ACID: Acronym for Atomicity, Consistency, Isolation, Durability. These are the key properties of transactions in a database to ensure reliable processing.

Attribute: A property or characteristic of an entity. For example, in a "Customer" entity, attributes might include "CustomerID," "Name," and "Email."

Backup: A copy of the database or its components made to prevent data loss in case of failure.

Blob (Binary Large Object): A data type used to store large amounts of binary data, such as images or multimedia files.

Column: A vertical entity in a table that represents a specific attribute or field, such as "CustomerName" in a "Customer" table.

Constraint: Rules applied to database columns to ensure data integrity and consistency, such as unique constraints or foreign key constraints.

Database: A structured collection of data stored electronically, typically in a relational database management system (RDBMS).

Database Management System (DBMS): Software that manages databases and provides tools for data manipulation, retrieval, and storage.

Domain: The set of permissible values that a column can hold.

Entity: An object or concept in a database that can be distinctly identified and about which data is stored. For example, "Employee" or "Order."

Entity-Relationship Diagram (ERD): A visual representation of entities and their relationships within a database.

MCA

Granularity: The level of detail or depth of data. For example, a detailed transaction record vs. a summarized report.

Hierarchy: A structure that organizes data in a tree-like fashion, where each record has a single parent and can have multiple children.

Index: A database object that improves the speed of data retrieval operations by creating a quick lookup mechanism.

Integrity Constraints: Rules that ensure the accuracy and consistency of data in a database, including primary keys, foreign keys, and unique constraints.

Junction Table (Associative Table): A table used to manage many-to-many relationships between entities. For example, an "OrderDetails" table linking "Orders" and "Products."

Key: An attribute or set of attributes used to uniquely identify records in a database.

Primary Key: A unique identifier for each record in a table. Each table should have a primary key to ensure that each record can be uniquely identified.

Logical Schema: The conceptual design of the database that describes the structure of the data and the relationships between data entities, independent of physical considerations.

Load: The process of importing data into a database from an external source.

Metadata: Data about data; it provides information about the structure, constraints, and properties of the data stored in the database.

57

Object-Oriented Database: A database that uses object-oriented programming principles to store data, where data is stored in objects rather than tables.

Relationship: A connection between two tables in a database, defined by a foreign key.

Relational Database: A type of database that stores data in tables with rows and columns, using SQL for data manipulation and querying.

Row (Record): A horizontal entity in a table that represents a single instance of an entity, containing values for each column.

Schema: The structure of a database, including tables, columns, relationships, and constraints. It defines how data is organized and how the relationships among data are managed.

SQL (Structured Query Language): A standardized language used for querying, manipulating, and managing data in relational databases.

Stored Procedure: A precompiled set of SQL statements stored in the database that can be executed as a single unit to perform specific tasks.

Table: A collection of related data organized in rows and columns. Each table represents an entity and its attributes.

Transaction: A sequence of operations performed as a single logical unit of work. Transactions are processed in an all-or-nothing manner to maintain database integrity.

Trigger: A database object that automatically executes a predefined action in response to certain events on a table or view, such as insertions or updates.

MCA

User-defined Function (UDF): A function created by users to perform custom operations or calculations within the database.

View: A virtual table based on the result of a query. Views provide a way to present data in a specific format or subset without storing the data itself.

**Open source E-content links:** 

https://www.techtarget.com/searchdatamanagement/definition/datamanagement

https://www.sap.com/india/products/technology-platform/what-is-datamanagement.html#:~:text=Data%20management%20is%20the%20practice,effi ciency%2C%20and%20decision%2Dmaking.

# UNIT - II

# **Unit Objectives:**

#### **Corporate Data Modelling:**

The need for a corporate data model and the nature of a corporate data models.

Steps in developing a corporate data model.

Principles guiding corporate data modelling.

#### **Data Definition and Naming:**

Essential elements of data definitions.

Naming conventions for data.

#### Data Quality:

Identifying issues with poor data quality.

Understanding the causes and dimensions of poor data quality.

Ensuring data model quality.

Strategies for improving overall data quality.

#### Data Accessibility:

Addressing concerns of data security, data integrity, and data recovery

These objectives aim to enhance understanding and practical implementation of corporate-level data management processes.

# 2. Corporate Data Modelling

### **Definition and Scope:**

A corporate data model is similar to a project-level conceptual data model but with a broader scope, encompassing the entire enterprise's data requirements, rather than just a single project or business area.

#### Purpose:

The main reason for developing a corporate data model is to enable data sharing across different applications or information systems within the enterprise. The success of the corporate data model depends on how well its intended role is understood across the organization.

#### Approaches to Development:

**Attribute-Trawling Approach**: This involves collecting data definitions from existing information systems. However, it may miss areas not currently supported by information systems and result in low-quality data definitions.

**Joining Project or Area Models**: This involves developing independent models for different business areas and then merging them. This approach often fails due to the lack of a common theme.

**Top-Down Approach**: The recommended method involves starting from a conceptual model representing the enterprise's core business. This "framework model" serves as a skeleton, which can be expanded with the specific requirements of individual projects or business areas.

#### **Corporate Data Model Principles:**

Develop the model top-down.

Prioritize the core business.

Cover the entire enterprise.

Ensure the model is future-proof.

Develop the model cooperatively.

Aim for consensus, not perfection

# 2.1 DEFINITION AND SCOPE:

A corporate data model is similar to a project-level conceptual data model but with a broader scope, encompassing the entire enterprise's data requirements, rather than just a single project or business area.

### Purpose:

The main reason for developing a corporate data model is to enable data sharing across different applications or information systems within the enterprise. The success of the corporate data model depends on how well its intended role is understood across the organization.

#### Approaches to Development:

**Attribute-Trawling Approach**: This involves collecting data definitions from existing information systems. However, it may miss areas not currently supported by information systems and result in low-quality data definitions.

**Joining Project or Area Models**: This involves developing independent models for different business areas and then merging them. This approach often fails due to the lack of a common theme.

**Top-Down Approach**: The recommended method involves starting from a conceptual model representing the enterprise's core business. This "framework model" serves as

a skeleton, which can be expanded with the specific requirements of individual projects or business areas.

# **Corporate Data Model Principles:**

Develop the model top-down.

Prioritize the core business.

Cover the entire enterprise.

Ensure the model is future-proof.

Develop the model cooperatively.

Aim for consensus, not perfection

# 2.1.1 A CORPORATE DATA MODEL"

### Similarity to Project-Level Conceptual Models:

A corporate data model shares similarities with a project-level conceptual model, consisting of entity types, attributes, and relationships. However, its scope is broader, extending to the entire business rather than a specific project or business area.

### Purpose:

Corporate data models are primarily created to enable data sharing across various applications and systems within an enterprise. Their success depends on whether the role of the corporate data model is clearly understood throughout the organization.

#### Key Considerations:

The document emphasizes key questions that need to be addressed:

What does "corporate" mean in the context of a corporate data model?

What constitutes "corporate data"?

How will the corporate data model be used? For example, will it serve as a business model, a database design model, or an interface design model?

### Challenges:

The complexity of a corporate data model is proportional to the complexity of the organization. This can make the model exceedingly large, difficult to develop, and unintelligible to most, except those involved in its creation (Data Management)

# 2.1.2 THE NATURE OF A CORPORATE DATA MODEL

#### **Conceptual Data Model Limitations:**

A conceptual data model typically focuses on a specific business area and supports a limited set of users and processes. It's easy to understand but constrained by the current information requirements of that area, and it becomes less adaptable as new data needs arise.

#### Enterprise Scope:

A corporate data model extends beyond a single information system or business area. Unlike a project-specific conceptual model, it must support the entire enterprise, covering broader information needs and future systems.

### Challenges in Corporate Data Models:

The complexity of a corporate data model grows with the size and complexity of the organization. For large enterprises, it can take years or decades to develop fully and may become difficult for most people to comprehend without intimate involvement in its creation.

# Flexibility and Stability:

A corporate data model must accommodate the different and sometimes conflicting information needs of various business areas. It must also be flexible enough to handle future data requirements without continual redesign, allowing databases to store and distribute new information about objects, activities, and concepts not previously identified.

### **Generosity and Abstraction:**

As the corporate data model's scope widens, it becomes more abstract. For instance, the meaning of terms like "customer" may differ across departments, requiring a more generic data model to reconcile these variations.

### Future-Proofing:

To avoid continual reengineering of the information systems, the model must be stable over time but flexible enough to support future business changes.

### **Staged Development:**

The document suggests that the best approach to developing a corporate data model is a top-down approach. A "framework" model is created, representing the core business, and it is gradually expanded with the requirements of different projects or business areas(Data Management. These points highlight the complexity and longterm commitment involved in creating and maintaining a corporate data model.

# 2.1.3 HOW TO DEVELOP A CORPORATE DATA MODEL"

#### Attribute-Trawling Approach:

This method involves gathering data definitions from existing information systems and sorting them into reusable formats for the corporate data model. However, this approach has limitations:

Some business areas may not be fully covered by existing systems.

The gathered data definitions may be of poor quality.

Managing and analyzing a large number of data definitions can be overwhelming without automated tools.

Due to these drawbacks, this approach is not recommended for corporate data model development.

#### Joining Project or Area Models:

This method involves independently modelling different business areas and then amalgamating them into a single enterprise-wide model. Despite using common standards, this approach often fails due to the absence of a common theme or identifiable points of connection between models.

Consequently, this method is also not recommended.

#### **Top-Down Approach**:

The preferred method is to develop a single conceptual data model that covers the entire enterprise's data requirements. This approach begins with a "framework" model that represents the core business and serves as a foundation for further expansion. It allows for integration of specific project or business area needs, which can be "fleshed out" later.

The top-down approach is considered the most effective in creating a cohesive, futureproof corporate data model.

# 2.1.4 CORPORATE DATA MODEL PRINCIPLES

### Develop the model 'top-down':

A top-down approach is recommended for corporate data models. This method begins with creating a conceptual framework representing the core business of the enterprise and then expanding it to incorporate additional details as needed.

#### Give primacy to the core business:

The model must focus on the enterprise's core business. For instance, if the primary business is selling goods, the focus should be on sales and products, rather than secondary departments like human resources.

#### Cover the whole enterprise:

While the model should prioritize core business, it must still support information needs across the entire enterprise, ensuring no important data is left out.

#### Future-proof the model:

The model must be designed to endure changes in business processes and information requirements without requiring frequent redesign. It should represent the true nature of the information rather than current usage practices.

#### **Develop co-operatively:**

67

Collaboration is essential in developing a corporate data model. Subject-matter experts from various business areas, as well as technical experts, must be involved to ensure the model is comprehensive and supported throughout the organization.

#### Gain consensus, not perfection:

Striving for a "fit for role" model that meets the needs of all business areas is more practical than seeking a perfect model. Delays from perfection-seeking can hinder effective data management, so an iterative process with refinements is encouraged.

These principles are designed to ensure that corporate data models are flexible, comprehensive, and scalable to accommodate future business need.

# Let sum up

#### **Definition and Purpose:**

A corporate data model is a broad, enterprise-wide conceptual model that organizes and defines the data used across the entire business. It enables data sharing between systems and supports the overall information needs of the organization.

#### Nature of a Corporate Data Model:

It expands beyond the scope of individual projects or departments, covering all business areas. The model must be flexible enough to support future data needs and stable enough to avoid continuous redesign.

#### **Development Approaches:**

**Attribute-Trawling**: Collecting data from existing systems, though not ideal due to potential gaps in coverage and data quality.

**Merging Project Models**: Combining independent area-specific models, often unsuccessful due to a lack of coherence.

**Top-Down Approach**: Recommended method, starting with a high-level framework and progressively incorporating details from different business areas.

### Principles of Corporate Data Modelling:

**Top-Down Development**: Begin with a core framework and expand as needed.

Core Business Focus: Prioritize data that supports the main business activities.

Enterprise Coverage: Ensure all business functions are represented in the model.

**Future-Proofing**: Design the model to accommodate future needs and avoid frequent redesigns.

**Collaborative Development**: Engage business and technical experts across the organization.

**Consensus over Perfection**: Aim for a workable model, refining it iteratively rather than seeking an idealized version upfront.

These elements ensure that a corporate data model remains adaptable, comprehensive, and aligned with the organization's long-term objectives

# 2.2 DATA DEFINITION AND NAMING

### **1. Elements of a Data Definition:**

Data definitions should adhere to standards that ensure consistency and clarity. Each data object (e.g., entity type, attribute, relationship, table column) must be documented to meet a minimum acceptable level of descriptive information.

Components of a data definition:

Name or Label: A unique identifier for the data item.

Synonyms or Aliases: Any alternative names for the data item.

**Significance Statement**: A description of why the data item is important to the business.

**Formats**: The data format, such as currency, number, date, or string.

**Validation Criteria**: Rules for validating the data (e.g., salary  $> \pm 0$ ).

**Ownership**: Identification of who is responsible for the data.

**Usage Details**: Information about systems or individuals that use the data.

**Source**: The origin of the data definition.

**Comments**: Any additional information relevant to understanding the data item.

#### 2. Data Naming Conventions:

Consistent naming conventions are essential for maintaining data integrity across the enterprise. A typical data naming convention includes:

Prime Term: Indicates the entity type or table context.

Modifier Term(s): Makes the meaning of the data explicit.

Class Term: Indicates the representation of the data (e.g., identifier, number, text).

Abbreviations should generally be avoided unless commonly recognized (e.g., "UN" for "United Nations").

#### **Problems with Naming Conventions:**

Being overly prescriptive may result in awkward, overly specific names that are not business-friendly.

Ensuring consistency requires the use of tools like thesauruses or controlled vocabularies to avoid duplication of similar terms.

#### 3. Significance of Naming Conventions:

Proper data naming ensures that data items can be uniquely identified and are meaningful both to the business and technical users, promoting better communication across departments.

# 2.2.1 ELEMENTS OF A DATA DEFINITION:

Name or Label: A unique identifier for the data item.

Synonyms or Aliases: Any alternative names for the data item.

Significance Statement: A description of why the data is important to the business.

Formats: The data format (e.g., currency, number, date, string).

**Validation Criteria**: Rules to ensure the data is correct (e.g., salary  $> \pm 0$ ).

**Ownership Details**: Information on who is responsible for the data.

Usage Details: Where and by whom the data is used.

**Source**: The origin of the data definition, which may come from interviews, documentation, or manuals.

Comments: Additional clarifications or special notes on the data item.

**Version Control**: Information about the version of the definition, including the author and date of creation or updates.

**Valid Operations**: Details on the operations that can be performed on the data (e.g., multiplying a currency amount by a number is valid, but multiplying two currency amounts is not).

These components ensure that data definitions are standardized and provide clarity for developers, data managers, and business users

# 2.2.2 DATA NAMING CONVENTIONS:

#### Purpose:

A data naming convention is designed to create consistent, unique, and meaningful names for all data items in an enterprise's data resources. The naming should ensure clarity and be meaningful to both technical and business users. Abbreviations and technical terms should be avoided unless they are widely accepted.

#### Typical Naming Convention:

Names for data items are constructed using three terms:

Prime Term: A mandatory term representing the entity type or table context.

**Modifier Term(s)**: Optional terms that make the data more explicit.

**Class Term**: A mandatory term indicating the representation of the data (e.g., "identifier," "text").

Examples include names like "Person Family Name," "Person Given Name," "Employee Employment Start Date." In these examples, "Person" and "Employee" are prime terms, "Family," "Given," and "Employment Start" are modifiers, and "Name" and "Date" are class terms.

#### Issues with Naming Conventions:

Overly restrictive naming conventions can result in awkward names (e.g., "Person Hair Colour Name" instead of "Person Hair Colour"). These overly complex names may be off-putting to non-technical users. It's important to strike a balance between precision and practicality.

#### Support with a Thesaurus:

Using a controlled vocabulary or thesaurus helps improve the consistency of naming across models. It ensures that data modellers working independently use the same terms for similar concepts, reducing discrepancies

# 2.2.2.1 A TYPICAL DATA NAMING CONVENTION:

# **General Principles**

Clarity: Names should clearly describe the content or purpose of the data.

**Consistency**: Use the same naming format throughout the dataset or project.

**Readability**: Avoid overly complex names. Use underscores or camel Case to improve readability.

**Avoid Reserved Keywords**: Don't use reserved keywords or special characters that may interfere with programming languages or systems.

# **Common Elements**

#### Tables or Entities:

Use singular nouns if it represents a single entity (e.g., Customer, Order).

Use plural nouns if it represents a collection (e.g., Customers, Orders).

#### Columns or Attributes:

Be descriptive but concise (e.g., FirstName, OrderDate).

Avoid using spaces; use underscores or camelCase (e.g., first\_name or firstName).

#### Prefixes/Suffixes:

Use prefixes for data type or purpose if needed (e.g., tbl\_ for tables, col\_ for columns).

Use suffixes to indicate units or data type (e.g., Amount\_Currency, Date\_YYYYMMDD).

#### Dates and Time:

Use a consistent format (e.g., YYYYMMDD or YYYY-MM-DD).

Include time zone information if relevant (e.g., 2024-09-14T14:00:00Z).

#### Identifiers:

Use meaningful and unique identifiers (e.g., CustomerID, OrderID).

#### Versioning:

Include version numbers if you have multiple versions of data or schemas (e.g., Order\_v1, Order\_v2).

# **Example Naming Convention**

 Table Names:
 Customer, Order, Product

Column Names: customer\_id, order\_date, product\_price

Primary Keys: id, customer\_id

Foreign Keys: customer\_id, product\_id

Date Columns: created\_at, updated\_at

Adjust these principles based on your specific needs, industry standards, or project requirements

# 2.2.2.2 PROBLEMS ASSOCIATED WITH DATA NAMING CONVENTIONS

# 1. Inconsistency

**Problem**: Different team members or departments might use varying naming conventions, leading to confusion and errors.

**Solution**: Establish and document a clear set of naming conventions, and ensure everyone follows them.

# 2. Overly Complex Names

Problem: Names that are too long or complex can be difficult to read and understand.

**Solution**: Strive for balance between descriptiveness and brevity. Use clear, concise names.

# 3. Ambiguity

**Problem**: Ambiguous names can lead to misunderstandings about the data's purpose or content.

Solution: Use descriptive names that clearly convey the data's meaning and purpose.

# 4. Lack of Standardization

**Problem**: Without standardized conventions, different datasets or projects might have inconsistent naming practices.

**Solution**: Develop and enforce standard naming conventions across your organization or project.

# 5. Resistance to Change

**Problem**: Teams may resist adopting new naming conventions, especially if they're used to existing practices.

**Solution**: Communicate the benefits of the new conventions, and provide training and support to facilitate the transition.

## 6. Incompatibility with Systems

**Problem**: Naming conventions might not align with the requirements or limitations of certain systems or tools.

**Solution**: Ensure that your naming conventions are compatible with the systems and tools you use, and adapt as needed.

# 7. Over-Reliance on Automated Tools

**Problem**: Automated tools that enforce naming conventions might not catch all errors or inconsistencies.

**Solution**: Use automated tools as a supplement, not a replacement, for manual review and oversight.

## 8. Versioning Issues

**Problem**: Failing to version names properly can lead to confusion when working with different versions of data.

**Solution**: Implement a clear versioning system and ensure it is consistently applied to your data names.

## 9. Scalability

**Problem**: Naming conventions that work well for a small dataset might become problematic as the dataset grows.

**Solution**: Design naming conventions with scalability in mind, and be prepared to adapt as your data evolves.

# **10.** Cultural and Language Differences

**Problem**: Naming conventions might not consider cultural or language differences, leading to misunderstandings.

**Solution**: Develop conventions that are inclusive and consider the diverse backgrounds of team members.

Addressing these problems involves careful planning, documentation, and ongoing communication to ensure that naming conventions support effective data management and minimize confusion.

# Let sum up:

# **Data Definition**

**Purpose**: Clearly define the purpose of each data element to ensure it meets the needs of the system or application.

**Types**: Specify data types (e.g., integer, string, date) and constraints (e.g., length, format) to ensure data integrity.

**Relationships**: Define relationships between different data elements (e.g., primary and foreign keys) to maintain data consistency.

# **Data Naming Conventions**

Clarity: Use names that clearly describe the content or purpose of the data element.

**Consistency**: Apply a uniform naming format across all data elements.

**Readability**: Use readable formats such as underscores or camelCase to make names easier to understand.

**Avoid Reserved Keywords**: Steer clear of reserved keywords and special characters that might cause issues in databases or code.

## **Common Naming Elements**

**Tables/Entities**: Use singular or plural nouns based on the entity type (e.g., Customer, Orders).

**Columns/Attributes**: Use descriptive names (e.g., first\_name, order\_date).

**Identifiers**: Use meaningful unique identifiers (e.g., customer\_id, order\_id).

**Dates and Time**: Use consistent formats (e.g., YYYY-MM-DD).

**Prefixes/Suffixes**: Add prefixes or suffixes to indicate data types or versions if needed (e.g., tbl\_, \_v1).

## **Common Problems**

**Inconsistency**: Different conventions used by different team members.

**Complex Names**: Names that are too long or intricate.

Ambiguity: Names that do not clearly convey their purpose.

Lack of Standardization: Inconsistent practices across datasets or projects.

Resistance to Change: Challenges in adopting new conventions.

System Compatibility: Names that don't align with system requirements.

Versioning Issues: Confusion due to inadequate versioning.

Scalability: Problems when naming conventions do not scale with data growth.

Cultural Differences: Names that might not consider diverse team backgrounds.

Effective data definition and naming conventions are critical for maintaining organized, clear, and consistent data management practices.

# 2.3 DATA QUALITY

**Data Quality** is crucial for ensuring that data is accurate, reliable, and fit for its intended use.

# Key Aspects of Data Quality

#### Accuracy

**Definition**: Data should accurately represent the real-world objects or events it is intended to describe.

**Checks**: Implement validation rules and verification processes to ensure data accuracy.

#### Completeness

**Definition**: All required data should be present and fully populated.

Checks: Define mandatory fields and ensure that no essential data is missing.

#### Consistency

Definition: Data should be consistent across different systems and datasets.

**Checks**: Ensure uniformity in data formats and values, and reconcile discrepancies between datasets.

#### Timeliness

**Definition**: Data should be up-to-date and available when needed.

Checks: Set up regular updates and maintenance schedules to keep data current.

#### Reliability

**Definition**: Data should be dependable and sourced from reliable inputs.

**Checks**: Validate data sources and ensure data collection methods are robust and accurate.

#### Validity

**Definition**: Data should conform to the defined formats, ranges, and types.

**Checks**: Apply constraints and validation rules to ensure data meets the expected criteria.

#### Uniqueness

**Definition**: Data should be free from unnecessary duplication.

**Checks**: Implement de-duplication processes and enforce unique constraints where applicable.

# **Best Practices for Ensuring Data Quality**

**Data Governance** 

Establish Policies: Define clear data quality policies and standards.

**Assign Responsibilities**: Designate roles and responsibilities for data quality management.

#### **Data Quality Framework**

**Create a Framework**: Develop a structured approach to monitor and improve data quality.

Monitor Metrics: Regularly assess data quality using defined metrics and KPIs.

#### **Data Validation**

Automated Checks: Use automated tools to validate data against rules and constraints.

**Manual Review**: Perform periodic manual reviews to catch issues that automated checks might miss.

#### **Data Cleansing**

Identify Issues: Detect and correct errors, inconsistencies, and inaccuracies in data.

Maintain Clean Data: Regularly update and cleanse data to maintain quality over time.

#### Documentation

**Document Standards**: Clearly document data definitions, naming conventions, and quality standards.

Track Changes: Keep records of changes to data quality policies and practices.

#### **Training and Awareness**

Educate Staff: Train team members on data quality best practices and the importance of accurate data.

**Promote Awareness**: Foster a culture of data quality within the organization.

# **Common Data Quality Issues**

Data Entry Errors: Mistakes made during manual data entry.

Inconsistent Formats: Variations in data formats across systems.

Incomplete Data: Missing values or fields.

Duplicate Records: Redundant entries that can skew analysis.

Outdated Data: Information that is no longer current or relevant.

Addressing data quality involves implementing rigorous processes and standards to ensure that data remains accurate, complete, and reliable, ultimately supporting better decision-making and operational efficiency.

# 2.3.1 ISSUES ASSOCIATED WITH POOR DATA QUALITY:

Poor data quality can have a range of negative impacts on an organization or project. Here are some common issues associated with poor data quality:

# 1. Decision-Making Problems

**Issue**: Inaccurate or incomplete data can lead to faulty analysis and poor decisionmaking.

82

**Impact**: Decisions based on unreliable data can result in lost opportunities, financial losses, or strategic missteps.

## 2. Operational Inefficiencies

**Issue**: Inconsistent data can disrupt workflows and processes.

**Impact**: Operational delays, increased costs, and reduced productivity due to the need for manual corrections or additional data processing.

## 3. Customer Dissatisfaction

Issue: Errors or inconsistencies in customer data can affect service quality.

**Impact**: Poor customer experiences, increased complaints, and potential loss of customers.

## 4. Compliance and Legal Risks

**Issue**: Inaccurate or incomplete data can lead to non-compliance with regulations and standards.

Impact: Legal penalties, fines, and damage to reputation.

# **5. Financial Implications**

**Issue**: Poor data quality can lead to incorrect financial reporting and budgeting errors.

Impact: Financial losses, misallocation of resources, and audit issues.

## 6. Data Integration Challenges

**Issue**: Inconsistent data formats and definitions can complicate data integration efforts.

**Impact**: Difficulties in combining data from different sources, leading to incomplete or inaccurate consolidated information.

## 7. Reduced Analytics Effectiveness

**Issue**: Poor-quality data undermines the reliability of analytics and business intelligence.

**Impact**: Ineffective data-driven strategies and insights, leading to suboptimal business outcomes.

#### 8. Increased Costs

**Issue**: Addressing data quality issues often requires additional resources and time.

**Impact**: Increased operational costs due to the need for data cleansing, validation, and management.

#### 9. Damaged Reputation

**Issue**: Frequent data errors can harm an organization's credibility and trustworthiness.

**Impact**: Negative impact on brand reputation and customer trust.

## **10. Project Delays**

**Issue**: Poor data quality can cause delays in projects that rely on accurate data.

Impact: Project overruns, missed deadlines, and increased costs.

#### 11. Loss of Competitive Advantage

**Issue**: Organizations with poor data quality may struggle to respond to market changes effectively.

Impact: Loss of competitive edge and missed market opportunities.

#### **12. Ineffective Reporting**

**Issue**: Inaccurate or incomplete data can lead to unreliable reports.

Impact: Misguided strategic decisions and ineffective communication of insights.

Addressing poor data quality requires implementing robust data management practices, including validation, cleansing, and governance, to mitigate these issues and ensure that data supports organizational objectives effectively.

# 2.3.2 THE CAUSES OF POOR DATA QUALITY:

Understanding the causes of poor data quality is essential for addressing and preventing data issues. Here are common causes of poor data quality:

#### 1. Human Error

**Cause**: Mistakes during data entry, data migration, or manual processing.

**Examples**: Typographical errors, incorrect data input, or oversight.

## 2. Inconsistent Data Entry Standards

Cause: Lack of standardized data entry procedures or formats.

**Examples**: Variations in date formats, inconsistent naming conventions, or differing units of measurement.

## 3. Lack of Data Governance

**Cause**: Absence of policies and procedures for managing and maintaining data quality.

Examples: No clear guidelines for data quality management or accountability.

## 4. Inadequate Data Validation

Cause: Insufficient validation rules and checks during data input or processing.

**Examples**: Allowing incorrect or incomplete data to be entered without validation.

# 5. Data Integration Issues

**Cause**: Problems combining data from different sources with varying formats and standards.

**Examples**: Mismatched data fields, inconsistent data structures, or incompatible systems.

## 6. Legacy Systems

**Cause**: Outdated or incompatible technology that may not support modern data management practices.

**Examples**: Legacy databases with limited validation or integration capabilities.

#### 7. Poor Data Management Practices

**Cause**: Ineffective procedures for storing, updating, and maintaining data.

**Examples**: Lack of regular data cleaning or updates, improper backup procedures.

#### 8. Insufficient Training

**Cause**: Lack of training for staff on data management and quality standards.

**Examples**: Employees not understanding data entry standards or the importance of data accuracy.

#### 9. Data Duplication

**Cause**: Multiple entries for the same data entity due to inadequate deduplication processes.

**Examples**: Duplicate customer records or overlapping datasets.

#### **10. Inaccurate Data Sources**

Cause: Use of unreliable or outdated sources for data collection.

**Examples**: Data obtained from unverified or obsolete sources.

#### **11. Data Migration Issues**

Cause: Problems during the transfer of data between systems or formats.

**Examples**: Data loss, corruption, or incorrect mapping during migration.

#### 12. Lack of Data Ownership

Cause: Unclear responsibilities for managing and ensuring data quality.

**Examples**: No designated data stewards or accountability for data accuracy.

#### **13. System Integration Issues**

**Cause**: Problems in integrating various systems that may lead to data discrepancies.

**Examples**: Inconsistent data synchronization or integration failures.

#### 14. Data Overload

**Cause**: Large volumes of data that is difficult to manage and validate effectively.

**Examples**: Challenges in ensuring quality across extensive datasets or multiple sources.

## **15. Unclear Data Definitions**

**Cause**: Ambiguity in the definition of data elements and their meanings.

**Examples**: Different interpretations of data fields or inconsistent use of terminology.

Addressing these causes involves implementing strong data governance, standardizing data entry procedures, investing in staff training, and using robust data management tools to improve data quality and mitigate issues.

# 2.3.3 THE DIMENSIONS OF DATA QUALITY

# 1. Human Error

Cause: Mistakes during data entry, data migration, or manual processing.

**Examples**: Typographical errors, incorrect data input, or oversight.

# 2. Inconsistent Data Entry Standards

Cause: Lack of standardized data entry procedures or formats.

**Examples**: Variations in date formats, inconsistent naming conventions, or differing units of measurement.

# 3. Lack of Data Governance

**Cause**: Absence of policies and procedures for managing and maintaining data quality.

**Examples**: No clear guidelines for data quality management or accountability.

# 4. Inadequate Data Validation

Cause: Insufficient validation rules and checks during data input or processing.

**Examples**: Allowing incorrect or incomplete data to be entered without validation.

# 5. Data Integration Issues

**Cause**: Problems combining data from different sources with varying formats and standards.

**Examples**: Mismatched data fields, inconsistent data structures, or incompatible systems.

# 6. Legacy Systems

**Cause**: Outdated or incompatible technology that may not support modern data management practices.

**Examples**: Legacy databases with limited validation or integration capabilities.

#### 7. Poor Data Management Practices

**Cause**: Ineffective procedures for storing, updating, and maintaining data.

**Examples**: Lack of regular data cleaning or updates, improper backup procedures.

# 8. Insufficient Training

Cause: Lack of training for staff on data management and quality standards.

**Examples**: Employees not understanding data entry standards or the importance of data accuracy.

# 9. Data Duplication

**Cause**: Multiple entries for the same data entity due to inadequate de-duplication processes.

**Examples**: Duplicate customer records or overlapping datasets.

## **10. Inaccurate Data Sources**

Cause: Use of unreliable or outdated sources for data collection.

**Examples**: Data obtained from unverified or obsolete sources.

## **11. Data Migration Issues**

Cause: Problems during the transfer of data between systems or formats.

**Examples**: Data loss, corruption, or incorrect mapping during migration.

## 12. Lack of Data Ownership

Cause: Unclear responsibilities for managing and ensuring data quality.

**Examples**: No designated data stewards or accountability for data accuracy.

#### **13. System Integration Issues**

Cause: Problems in integrating various systems that may lead to data discrepancies.

**Examples**: Inconsistent data synchronization or integration failures.

#### 14. Data Overload

**Cause**: Large volumes of data that are difficult to manage and validate effectively.

**Examples**: Challenges in ensuring quality across extensive datasets or multiple sources.

## **15. Unclear Data Definitions**

**Cause**: Ambiguity in the definition of data elements and their meanings.

**Examples**: Different interpretations of data fields or inconsistent use of terminology.

Addressing these causes involves implementing strong data governance, standardizing data entry procedures, investing in staff training, and using robust data management tools to improve data quality and mitigate issues.

# 2.3.4 DATA MODEL QUALITY

**Data Model Quality** refers to the attributes and characteristics that determine the effectiveness and efficiency of a data model. A high-quality data model facilitates accurate data representation, effective data management, and reliable decision-making. Here's a comprehensive overview of the key aspects of data model quality:

## Key Aspects of Data Model Quality

#### Accuracy

**Definition**: The degree to which the data model accurately represents the real-world entities and relationships.

**Focus**: Ensure that the data model correctly captures and describes the data requirements and business rules.

#### Consistency

**Definition**: The degree to which the data model is uniform in its definitions, relationships, and attributes.

**Focus**: Ensure that data model elements are defined consistently and adhere to the same standards and conventions.

#### Completeness

**Definition**: The extent to which the data model includes all necessary entities, attributes, and relationships.

**Focus**: Ensure that the model covers all aspects of the data requirements and no critical elements are missing.

#### Clarity

**Definition**: The degree to which the data model is understandable and well-documented.

**Focus**: Ensure that the model is clearly defined, with well-documented entities, relationships, and data definitions.

#### Flexibility

**Definition**: The ability of the data model to adapt to changes in requirements or business needs.

**Focus**: Ensure that the model is designed to accommodate future changes or extensions without major restructuring.

#### Normalization

**Definition**: The process of organizing data to reduce redundancy and improve data integrity.

**Focus**: Ensure that the data model is normalized to avoid data duplication and ensure efficient data storage and retrieval.

#### Scalability

**Definition**: The ability of the data model to handle growth in data volume and complexity.

**Focus**: Ensure that the model can scale to accommodate increased data loads and evolving business needs.

#### Performance

**Definition**: The efficiency with which the data model supports data access and processing.

**Focus**: Ensure that the model is optimized for performance, with efficient queries and data retrieval processes.

#### **Data Integrity**

**Definition**: The accuracy and consistency of the data represented in the model.

**Focus**: Ensure that the model enforces data integrity constraints, such as primary and foreign key relationships.

#### **Documentation**

**Definition**: The quality and completeness of the documentation associated with the data model.

**Focus**: Ensure that the data model is well-documented, including definitions, diagrams, and metadata.

#### Usability

Definition: The ease with which users can understand and work with the data model.

**Focus**: Ensure that the model is user-friendly and accessible to stakeholders, including data analysts and developers.

#### **Consistency with Business Requirements**

**Definition**: The alignment of the data model with business requirements and goals.

**Focus**: Ensure that the model accurately reflects business processes and supports organizational objectives.

## **Best Practices for Ensuring Data Model Quality**

**Define Clear Objectives**: Ensure that the data model aligns with the overall objectives and requirements of the organization.

**Involve Stakeholders**: Engage relevant stakeholders, including business users and IT staff, in the modelling process to ensure that all requirements are met.

**Use Modelling Standards**: Follow established data modelling standards and best practices to maintain consistency and quality.

**Validate and Review**: Regularly validate the data model against requirements and review it for accuracy and completeness.

**Update and Maintain**: Continuously update and maintain the data model to reflect changes in business needs and data requirements.

**Document Thoroughly**: Provide comprehensive documentation for the data model, including diagrams, definitions, and metadata.

**Test for Performance**: Assess the data model's performance under various conditions and optimize it for efficiency.

By focusing on these aspects and best practices, you can ensure that your data model is of high quality, effectively supporting data management and decision-making processes.

# 2.3.5 IMPROVING DATA QUALITY:

Improving data quality involves implementing practices and processes to ensure that data is accurate, complete, consistent, and reliable. Here are strategies and best practices to enhance data quality:

## 1. Establish Data Governance

Define Policies: Create and enforce data quality policies and standards.

**Assign Roles**: Designate data stewards or custodians responsible for maintaining data quality.

Monitor Compliance: Regularly review adherence to data governance policies.

## 2. Implement Data Quality Framework

Set Objectives: Define clear data quality objectives and metrics.

**Measure Quality**: Use metrics like accuracy, completeness, consistency, and timeliness to assess data quality.

**Continuous Improvement**: Regularly review and update the data quality framework based on performance metrics.

#### 3. Data Profiling

**Analyze Data**: Use data profiling tools to understand data characteristics and identify quality issues.

**Identify Anomalies**: Detect inconsistencies, errors, and patterns that indicate data quality problems.

#### 4. Data Cleansing

Remove Duplicates: Identify and eliminate duplicate records to ensure uniqueness.

**Correct Errors**: Fix inaccuracies, such as typographical errors or incorrect data values.

Fill Gaps: Address missing values by either imputing data or updating source records.

#### 5. Standardize Data Entry

Create Guidelines: Develop standardized data entry procedures and formats.

**Use Validation Rules**: Implement rules to validate data entry and prevent incorrect or incomplete data.

Provide Training: Train staff on data entry standards and practices.

## 6. Implement Data Quality Tools

Automate Checks: Use data quality tools to automate validation, cleansing, and monitoring processes.

**Integrate Systems**: Ensure tools and systems are integrated to provide a unified view of data quality.

## 7. Ensure Data Consistency

Standardize Formats: Use consistent formats for dates, units, and other data elements.

Align Definitions: Ensure uniform definitions and meanings for data elements across systems.

# 8. Enhance Data Accuracy

Validate Sources: Use reliable and accurate data sources.

Verify Information: Implement procedures for verifying the accuracy of data before use.

Correct Errors Promptly: Address errors as soon as they are identified.

# 9. Improve Data Integration

**Standardize Data Models**: Use standardized data models for consistent data representation.

**Manage Integration**: Ensure smooth integration of data from various sources, addressing mismatches and inconsistencies.

## **10. Regular Audits and Reviews**

**Conduct Audits**: Perform regular audits of data quality to identify and address issues.

**Review Processes**: Regularly review data management processes and update them as needed.

## **11. Promote Data Quality Culture**

**Raise Awareness**: Educate staff on the importance of data quality and their role in maintaining it.

**Encourage Accountability**: Foster a culture where employees take responsibility for data quality.

#### 12. Leverage Metadata Management

**Document Data**: Maintain comprehensive metadata to provide context and improve data understanding.

**Use Metadata Tools**: Implement tools to manage and leverage metadata for better data quality management.

## **13. Implement Data Quality Metrics**

**Define KPIs**: Establish Key Performance Indicators (KPIs) to measure and track data quality.

**Report Progress**: Use metrics to report on data quality improvements and areas needing attention.

By adopting these strategies, organizations can significantly enhance their data quality, leading to more accurate, reliable, and effective data-driven decisions.

#### Let sum up

**Data Quality** refers to the attributes and standards that ensure data is accurate, reliable, and fit for its intended purpose. Improving data quality involves several key practices and strategies:

#### Key Aspects of Data Quality

Accuracy: Data should correctly represent real-world objects or events.

**Completeness**: All required data must be present and fully populated.

**Consistency**: Data should be uniform across different systems and sources.

**Timeliness**: Data must be up-to-date and available when needed.

**Reliability**: Data sources should be trustworthy and methods robust.

Validity: Data should conform to defined formats, ranges, and standards.

**Uniqueness**: Data should be free from unnecessary duplication.

**Integrity**: Relationships and constraints should be maintained to ensure data accuracy.

**Conformity**: Data should adhere to predefined formats and standards.

99

Accessibility: Data should be easily accessible to authorized users.

**Relevance**: Data must be applicable and useful for its intended purpose.

Auditability: Data changes and history should be traceable.

Granularity: Data should be detailed enough to meet analytical needs.

#### Strategies for Improving Data Quality

Establish Data Governance: Define policies, assign roles, and monitor compliance.

**Implement a Data Quality Framework**: Set objectives, measure quality, and pursue continuous improvement.

**Data Profiling**: Analyze data to identify and address quality issues.

Data Cleansing: Remove duplicates, correct errors, and address missing values.

**Standardize Data Entry**: Develop guidelines, use validation rules, and provide training.

**Implement Data Quality Tools**: Automate checks and integrate systems for a unified view.

Ensure Data Consistency: Standardize formats and align definitions across systems.

Enhance Data Accuracy: Validate sources, verify information, and correct errors promptly.

**Improve Data Integration**: Standardize data models and manage integration to handle mismatches.

100

Regular Audits and Reviews: Conduct audits and review processes regularly.

Promote Data Quality Culture: Educate staff and encourage accountability.

Leverage Metadata Management: Maintain and use metadata for better data quality management.

**Implement Data Quality Metrics**: Define KPIs to measure and report on data quality improvements.

By focusing on these aspects and strategies, organizations can enhance data quality, leading to better decision-making, operational efficiency, and overall effectiveness.

# 2.4 DATA ACCESSIBILITY

**Data Accessibility** refers to the ease with which data can be accessed, retrieved, and used by authorized individuals or systems. Ensuring data accessibility is crucial for effective decision-making, operational efficiency, and collaboration. Here's a comprehensive overview:

# Key Aspects of Data Accessibility

## Availability

Definition: Data should be available when needed.

Focus: Ensure that data is stored in a way that allows timely access and retrieval.

## Authorization

**Definition**: Access to data should be controlled and restricted based on user roles and permissions.

**Focus**: Implement access controls to ensure that only authorized users can view or modify data.

#### Usability

**Definition**: Data should be easy to use and interpret.

**Focus**: Ensure that data is presented in a user-friendly format and is easily understandable.

#### Interoperability

**Definition**: Data should be accessible across different systems and platforms.

**Focus**: Use standardized formats and protocols to facilitate data sharing and integration.

#### Security

**Definition**: Data should be protected against unauthorized access and breaches.

**Focus**: Implement security measures like encryption, authentication, and authorization controls.

#### Search ability

**Definition**: Data should be easily searchable and retrievable.

**Focus**: Implement effective indexing and search functionalities to help users find relevant data quickly.

#### Performance

**Definition**: Data access should be efficient and responsive.

**Focus**: Optimize data storage and retrieval processes to ensure fast and reliable access.

#### Scalability

**Definition**: Data systems should handle growth in data volume and user demand.

Focus: Design systems to scale effectively as data and user requirements increase.

#### **Best Practices for Ensuring Data Accessibility**

#### Implement Role-Based Access Control

Define Roles: Establish user roles with specific access permissions.

Enforce Policies: Apply access controls to restrict data access based on roles.

#### **Use Data Management Platforms**

**Leverage Tools**: Utilize data management platforms and systems that support efficient data access and integration.

#### **Ensure Data Formats and Standards**

Standardize Formats: Use standardized data formats to facilitate interoperability.

**Follow Protocols**: Adhere to data exchange protocols to ensure compatibility across systems.

#### **Optimize Data Storage**

**Choose Technologies**: Use appropriate data storage technologies to ensure quick access and retrieval.

Implement Caching: Use caching mechanisms to improve data access performance.

#### Implement Effective Data Indexing

Index Data: Create indexes to speed up data search and retrieval processes.

**Regular Updates**: Update indexes regularly to reflect changes in the data.

#### **Provide User Training**

Educate Users: Train users on how to access and use data effectively.

Support: Offer support resources to assist users with data-related queries.

#### **Monitor and Audit Access**

Track Usage: Monitor data access and usage to ensure compliance with policies.

Audit Logs: Maintain logs of data access and modifications for auditing purposes.

#### **Ensure Data Security**

Protect Data: Use encryption and secure access methods to protect data.

**Regular Assessments**: Conduct regular security assessments and updates.

#### **Implement Data Governance**

Define Policies: Establish data accessibility policies and procedures.

Enforce Compliance: Ensure adherence to data governance policies and best practices.

#### **Facilitate Collaboration**

**Enable Sharing**: Provide mechanisms for data sharing and collaboration among authorized users.

**Integrate Tools**: Use collaborative tools and platforms to enhance data accessibility and usage.

By focusing on these aspects and best practices, organizations can ensure that data is accessible to authorized users while maintaining security, efficiency, and usability.

# 2. 4.1 DATA SECURITY

**Data Security** refers to the protection of data from unauthorized access, corruption, or theft throughout its lifecycle. It encompasses a variety of practices, technologies, and strategies designed to safeguard data integrity, confidentiality, and availability. Here's a comprehensive overview:

## Key Aspects of Data Security

#### Confidentiality

**Definition**: Ensuring that data is accessible only to authorized individuals or entities.

Focus: Protecting data from unauthorized access and disclosure.

#### Integrity

**Definition**: Ensuring that data is accurate and unaltered during storage, processing, and transmission.

Focus: Protecting data from unauthorized modification or corruption.

#### Availability

**Definition**: Ensuring that data is accessible to authorized users when needed.

**Focus**: Protecting data from being made inaccessible or disrupted by attacks or failures.

#### Authentication

**Definition**: Verifying the identity of users or systems accessing the data.

**Focus**: Implementing mechanisms to ensure that only legitimate users can access data.

#### Authorization

**Definition**: Defining and enforcing permissions and access controls for data.

**Focus**: Ensuring that users have the appropriate level of access based on their roles and responsibilities.

#### Audit ability

**Definition**: Tracking and recording access to and modifications of data.

Focus: Maintaining logs and records to monitor and review data access and changes.

#### **Data Encryption**

**Definition**: Using cryptographic techniques to protect data from unauthorized access.

Focus: Encrypting data in transit and at rest to ensure confidentiality and integrity.

#### Data Backup and Recovery

**Definition**: Creating copies of data to protect against loss or corruption.

**Focus**: Implementing backup solutions and recovery procedures to restore data in case of an incident.

# **Best Practices for Ensuring Data Security**

#### **Implement Access Controls**

**Role-Based Access Control**: Assign access permissions based on user roles and responsibilities.

**Least Privilege Principle**: Grant the minimum level of access necessary for users to perform their duties.

#### **Use Strong Authentication Methods**

**Multi-Factor Authentication (MFA)**: Implement MFA to add an extra layer of security for user authentication.

**Password Management**: Enforce strong password policies and regular changes.

#### Encrypt Data

In Transit: Use protocols like TLS/SSL to encrypt data during transmission.

At Rest: Encrypt stored data using strong encryption algorithms to protect against unauthorized access.

#### **Regularly Update and Patch Systems**

**Apply Patches**: Regularly update software and systems to fix vulnerabilities and security issues.

**Monitor Updates**: Stay informed about security patches and updates for all systems and applications.

#### **Conduct Security Audits and Assessments**

Perform Audits: Regularly review and audit data access and security measures.

Vulnerability Assessments: Identify and address potential security weaknesses.

Implement Data Backup and Disaster Recovery

Regular Backups: Perform regular backups of critical data and systems.

**Disaster Recovery Plan**: Develop and test a disaster recovery plan to ensure data can be restored in case of an incident.

#### **Educate and Train Staff**

**Security Awareness**: Provide training on data security best practices and potential threats.

**Phishing and Social Engineering**: Educate employees on recognizing and avoiding phishing attacks and other social engineering tactics.

#### Monitor and Respond to Security Incidents

**Real-Time Monitoring**: Use security monitoring tools to detect and respond to suspicious activity.

**Incident Response Plan**: Develop and implement an incident response plan to address security breaches and other incidents.

#### Secure Data Storage

Physical Security: Ensure physical security of data storage devices and servers.

Access Control: Restrict physical access to data centers and storage locations.

#### **Ensure Compliance**

**Regulatory Requirements**: Adhere to data protection regulations and standards such as GDPR, HIPAA, or CCPA.

**Documentation**: Maintain documentation of security policies, procedures, and compliance efforts.

By focusing on these aspects and best practices, organizations can effectively protect their data from security threats, ensuring its confidentiality, integrity, and availability.

# 2.4.1.1 ACCESS CONTROLS

Access Controls are security measures designed to ensure that only authorized individuals or systems can access certain data, resources, or systems. Effective access controls help protect sensitive information and prevent unauthorized access. Here's a comprehensive overview of access controls:

#### **Key Components of Access Controls**

#### Identification

Definition: The process of recognizing or verifying an individual or system.

Focus: Establish a unique identity for users or systems accessing resources.

#### Authentication

**Definition**: Verifying the identity of users or systems based on credentials.

Focus: Ensure that individuals or systems are who they claim to be.

Methods: Passwords, biometrics, smart cards, multi-factor authentication (MFA).

#### Authorization

**Definition**: Granting or denying access to resources based on permissions.

Focus: Define what actions an authenticated user or system is allowed to perform.

**Controls**: Role-Based Access Control (RBAC), Attribute-Based Access Control (ABAC), Discretionary Access Control (DAC), Mandatory Access Control (MAC).

110

#### **Access Control Policies**

**Definition**: Rules and guidelines that govern access to resources.

Focus: Establish and enforce access control policies and procedures.

Types: Least Privilege, Need-to-Know, Segregation of Duties.

#### **Auditing and Monitoring**

**Definition**: Tracking and reviewing access activities and changes.

Focus: Detect and respond to unauthorized access or suspicious activities.

**Tools**: Access logs, security information and event management (SIEM) systems.

# **Types of Access Control Models**

#### **Role-Based Access Control (RBAC)**

Definition: Access rights are assigned based on user roles within an organization.

**Focus**: Simplifies management by grouping users into roles and assigning permissions to those roles.

#### Attribute-Based Access Control (ABAC)

**Definition**: Access decisions are made based on attributes or characteristics of the user, resource, and environment.

Focus: Provides flexible and granular control by evaluating multiple attributes.

### **Discretionary Access Control (DAC)**

Definition: Resource owners have the discretion to set access permissions.

Focus: Users can grant or revoke access to their resources at their discretion.

#### Mandatory Access Control (MAC)

**Definition**: Access is based on fixed policies and classifications set by the organization.

Focus: Enforces strict access rules and is often used in highly secure environments.

# **Best Practices for Implementing Access Controls**

#### Implement the Principle of Least Privilege

**Grant Minimum Access**: Provide users and systems with the minimum level of access necessary for their functions.

#### **Use Multi-Factor Authentication (MFA)**

Add Layers of Security: Combine multiple authentication factors (e.g., passwords, biometrics, tokens) to enhance security.

#### **Regularly Review and Update Access Rights**

**Periodic Audits**: Regularly review user access rights and adjust them based on current roles and responsibilities.

**Remove Access Promptly**: Revoke access immediately when users leave or change roles.

#### **Enforce Strong Password Policies**

112

**Password Complexity**: Require strong passwords with a combination of letters, numbers, and special characters.

**Regular Changes**: Implement policies for regular password changes and avoid password reuse.

#### Implement Access Control Lists (ACLs)

**Define Permissions**: Use ACLs to specify which users or systems have access to particular resources and what actions they can perform.

#### **Monitor Access and Audit Trails**

**Track Activities**: Maintain logs of access attempts and modifications to detect and investigate suspicious activities.

Analyze Logs: Regularly review access logs to identify potential security breaches.

#### **Educate Users on Security Best Practices**

**Training**: Provide training on access control policies, secure authentication methods, and recognizing phishing attempts.

#### **Ensure Compliance with Regulations**

Adhere to Standards: Follow industry regulations and standards related to access control and data protection (e.g., GDPR, HIPAA).

#### **Implement Physical Access Controls**

**Secure Locations**: Restrict physical access to data centers and servers to authorized personnel only.

**Use Surveillance**: Implement physical security measures like surveillance cameras and access badges.

By focusing on these components and best practices, organizations can effectively manage access to their resources, ensuring that sensitive information is protected and only available to those who need it.

# 2.4.1.2 DISCRETIONARY AND MANDATORY ACCESS CONTROLS

**Discretionary Access Control (DAC)** and **Mandatory Access Control (MAC)** are two distinct models for managing access to resources within a system. Each has its own approach to permissions and security. Here's a detailed comparison:

# **Discretionary Access Control (DAC)**

**DAC** allows resource owners or administrators to control access to their resources at their discretion. The primary features of DAC include:

#### **Owner Control**:

**Definition**: Resource owners (e.g., file creators) can determine who has access to their resources.

Focus: Access decisions are made based on the owner's preferences.

Access Control Lists (ACLs):

**Definition**: ACLs are used to specify which users or groups have permissions to access a resource and what actions they can perform.

Focus: Permissions are assigned to users or groups for each resource individually.

#### Flexibility:

**Definition**: Owners have the flexibility to grant or revoke access as needed.

Focus: Provides more granular control over resource access.

#### Implementation:

**Definition**: Commonly used in file systems and applications where individual users can set access permissions.

Focus: Examples include Unix file permissions and Windows file sharing.

#### Security Considerations:

**Definition**: Less restrictive as permissions can be easily modified by resource owners, which may lead to potential security risks.

**Focus**: Requires vigilance to ensure that permissions are not misconfigured or excessively permissive.

# Mandatory Access Control (MAC)

**MAC** is a more rigid model where access permissions are enforced based on a fixed set of policies and classifications, rather than the discretion of the resource owner. Key features of MAC include:

#### Centralized Control:

**Definition**: Access permissions are determined by a central authority or predefined policies rather than individual resource owners.

Focus: Policies are enforced uniformly across the system.

#### Security Labels:

**Definition**: Resources and users are assigned security labels or classifications (e.g., top secret, confidential).

Focus: Access decisions are based on these labels and the sensitivity of the data.

#### **Rigidity**:

**Definition**: Access control policies are enforced strictly, with little flexibility for users to modify permissions.

Focus: Ensures high levels of security by adhering to strict access rules.

#### Implementation:

**Definition**: Commonly used in environments requiring high security, such as military or government systems.

**Focus**: Examples include systems using security clearances and classification levels (e.g., Bell-LaPadula model).

#### Security Considerations:

**Definition**: Provides strong security controls and prevents unauthorized access based on fixed policies.

**Focus**: Reduces the risk of accidental or intentional breaches by enforcing strict access policies.

# **Comparison Summary**

Aspect	Discretionary	Access Ma	andatory	Access Control
	Control (DAC)	(N	MAC)	
Control	Resource owners	control Ce	entral authorit	y enforces access
	access		based on policies	
Flexibility	High; owners can	modify Lo	ow; access	permissions are
	permissions	pr	redefined and	rigid
Access Control		(ACLs) Se	Security labels and classifications	
Mechanism		<b>``</b> ,		
Usage	File systems,	general Hi	igh-security e	nvironments (e.g.,
	applications		military, government)	
Security Level	Less restrictive; depends on		lore restrictive	e; enforces strict
	user configuration	рс	olicies and clas	ssifications

In summary, DAC provides flexibility and ease of management by allowing resource owners to control access, while MAC offers stricter security controls by enforcing access based on predefined policies and classifications. The choice between DAC and MAC depends on the specific security requirements and context of the organization or system.

117

# 2.4.1.3 MULTILEVEL SECURITY

**Multilevel Security (MLS)** is a security model designed to protect data at multiple classification levels and ensure that information is accessed and handled according to its sensitivity and classification. This model is commonly used in environments where security and confidentiality are critical, such as military, government, and intelligence agencies.

# **Key Concepts of Multilevel Security**

#### **Security Classification Levels**

**Definition**: Data and information are classified into different levels based on their sensitivity (e.g., top secret, secret, confidential, unclassified).

**Focus**: Ensures that users can access information only at or below their security clearance level.

#### **Access Control Policies**

**Mandatory Access Control (MAC)**: In MLS, access to data is controlled based on predefined policies and security labels rather than user discretion.

**Focus**: Enforces strict policies to prevent unauthorized access to classified information.

#### **Clearances and Labels**

**Clearances**: Users are assigned security clearances that determine their access rights.

**Labels**: Data is tagged with security labels indicating its classification level (e.g., "Top Secret," "Secret").

#### **Information Flow Control**

**Definition**: Controls the flow of information between different classification levels to prevent unauthorized access.

**Focus**: Ensures that information from higher classification levels does not leak to lower levels.

#### **Separation of Duties**

**Definition**: Ensures that individuals with access to sensitive data are restricted from performing conflicting duties.

**Focus**: Prevents a single individual from having excessive control or access that could lead to security breaches.

#### Key Models of Multilevel Security

#### **Bell-LaPadula Model**

**Focus**: Enforces confidentiality by preventing users from accessing data at higher classification levels than their clearance (no-read-up) and preventing users from writing data to lower classification levels (no-write-down).

#### Key Properties:

**Simple Security Property (no-read-up)**: A user cannot read data at a higher classification level than their own.

119

Star Property (no-write-down): A user cannot write data to a lower classification level.

#### Biba Model

**Focus**: Enforces data integrity by preventing users from writing data to higher classification levels (no-write-up) and reading data from lower classification levels (no-read-down).

#### Key Properties:

**Simple Integrity Property (no-write-up)**: A user cannot write data to a higher classification level.

**Integrity** \* **Property (no-read-down)**: A user cannot read data from a lower classification level.

#### Lattice-Based Model

**Focus**: Uses a lattice structure to define access controls based on a range of classification levels and user clearances.

#### Key Properties:

Access Control Lattice: Users and data are represented in a lattice, and access decisions are based on the relationships within this lattice.

# **Best Practices for Implementing Multilevel Security**

#### **Define Clear Classification Levels**

**Establish Categories**: Clearly define classification levels and ensure they align with organizational security requirements.

Label Data Appropriately: Tag data with appropriate security labels based on its classification level.

#### **Implement Strong Access Controls**

**Role-Based Access Control (RBAC)**: Assign access rights based on user roles and security clearances.

**Mandatory Access Control (MAC)**: Enforce access policies based on predefined security labels and classifications.

#### **Enforce Information Flow Controls**

**Control Data Movement**: Implement mechanisms to prevent data from being transferred between different classification levels improperly.

**Monitor Flow**: Regularly monitor and audit information flow to detect potential security breaches.

#### **Regularly Review and Update Security Policies**

**Policy Review**: Periodically review and update access control policies and security labels to adapt to changing security requirements.

**Training**: Provide ongoing training for personnel on security policies and procedures.

# **Ensure Compliance with Regulations**

**Follow Standards**: Adhere to industry standards and regulations related to multilevel security and data protection (e.g., government security standards).

#### **Conduct Security Audits**

**Regular Audits**: Perform regular security audits to assess the effectiveness of multilevel security controls and identify potential vulnerabilities.

# 2.4.1.4 Encryption

**Encryption** is a fundamental aspect of data security, used to protect information by converting it into a coded format that can only be read or decoded by authorized parties. It ensures confidentiality and integrity by making data unintelligible to unauthorized users.

# **Key Concepts of Encryption**

#### **Encryption Algorithms**

**Definition**: Mathematical procedures used to encrypt and decrypt data.

#### Types:

**Symmetric Encryption**: Uses the same key for both encryption and decryption (e.g., AES, DES).

**Asymmetric Encryption**: Uses a pair of keys—a public key for encryption and a private key for decryption (e.g., RSA, ECC).

#### Keys

**Definition**: Strings of bits used in encryption algorithms to encrypt and decrypt data.

Types:

Symmetric Key: The same key used for both encryption and decryption.

Public Key: Used to encrypt data; can be shared openly.

Private Key: Used to decrypt data; kept confidential.

**Encryption Modes** 

**Definition**: Methods for applying encryption algorithms to data.

Types:

**Electronic Codebook (ECB)**: Encrypts each block of data independently. Simple but less secure.

**Cipher Block Chaining (CBC)**: Uses an initialization vector (IV) and chains blocks together. More secure than ECB.

**Counter (CTR)**: Turns a block cipher into a stream cipher by generating a sequence of blocks to encrypt data.

Galois/Counter Mode (GCM): Combines encryption with authentication for added security.

#### **Key Management**

**Definition**: The process of handling encryption keys throughout their lifecycle.

Includes:

Generation: Creating cryptographically secure keys.

Storage: Securing keys against unauthorized access.

Distribution: Safely sharing keys with authorized parties.

Rotation: Regularly updating keys to maintain security.

**Revocation**: Invalidating keys that are no longer needed or compromised.

#### **Cryptographic Protocols**

**Definition**: Protocols that use encryption to secure communications and data exchanges.

#### Examples:

Secure Sockets Layer (SSL) / Transport Layer Security (TLS): Protocols for securing internet communications.

Pretty Good Privacy (PGP): Used for securing emails.

Internet Protocol Security (IPsec): Used for securing internet protocol communications.

# **Benefits of Encryption**

**Confidentiality**: Protects sensitive information from unauthorized access.

**Integrity**: Ensures that data has not been altered or tampered with during transmission or storage.

Authentication: Verifies the identity of users or systems accessing the data.

**Compliance**: Helps meet regulatory and legal requirements for data protection (e.g., GDPR, HIPAA).

# **Best Practices for Encryption**

**Use Strong Algorithms and Keys** 

**Choose Algorithms**: Use well-established and vetted encryption algorithms (e.g., AES-256).

**Key Length**: Use sufficiently long keys to ensure robust security (e.g., 256-bit keys for AES).

#### Implement End-to-End Encryption

Encrypt Data at Rest: Protect stored data from unauthorized access.

Encrypt Data in Transit: Protect data during transmission over networks.

### Manage Keys Securely

Store Keys Safely: Use hardware security modules (HSMs) or secure key management systems.

Rotate Keys Regularly: Implement key rotation policies to enhance security.

**Use Proven Protocols** 

Adopt Standards: Use well-established cryptographic protocols and standards to ensure compatibility and security.

**Stay Updated**: Regularly update protocols to address vulnerabilities and incorporate advancements in cryptography.

#### **Educate and Train Personnel**

Awareness: Provide training on encryption practices and the importance of securing keys.

**Best Practices**: Ensure that a staff understands how to implement and manage encryption effectively.

#### **Conduct Regular Security Audits**

**Assess Practices**: Regularly review and audit encryption practices to identify and address potential weaknesses.

**Update Policies**: Ensure encryption policies are up-to-date with current security standards and threats.

# 2.4.1.5 AUDIT TRAILS

**Audit Trails** are records that document the sequence of activities and events related to the use of information systems and data. They are essential for monitoring, reviewing, and analyzing actions taken within a system, ensuring accountability, and providing evidence for security investigations and compliance audits.

# **Key Concepts of Audit Trails**

#### Definition

**Audit Trail**: A chronological record of system activities and user actions, including data access, modifications, and other interactions with the system.

#### **Components of Audit Trails**

**Event Logs**: Records of specific actions taken by users or systems, such as logins, file accesses, and system changes.

**Metadata**: Information about the events, such as timestamps, user IDs, IP addresses, and affected resources.

**Audit Records**: Detailed entries in the log that include information about the type of event, the user involved, and the outcome of the action.

#### **Types of Audit Trails**

**System Audit Trails**: Logs related to system-level events, such as hardware and software operations, system start-ups and shutdowns, and error messages.

**Application Audit Trails**: Logs related to specific applications, including user interactions, data access, and application-specific events.

**Database Audit Trails**: Logs that track database operations, including queries, data modifications, and access controls.

# **Benefits of Audit Trails**

#### Accountability

**Tracking Actions**: Provides a record of who performed what actions and when, helping to identify responsible parties for any issues or anomalies.

#### **Security Monitoring**

**Detecting Suspicious Activity**: Helps identify and respond to unauthorized or abnormal activities, such as potential security breaches or data tampering.

#### Compliance

**Meeting Regulatory Requirements**: Ensures that organizations comply with legal and regulatory requirements by maintaining records of data access and modifications.

#### **Forensic Analysis**

**Investigating Incidents**: Provides evidence for investigations into security incidents or system failures, helping to determine the cause and impact of the incident.

#### **Performance and Optimization**

**System Analysis**: Assists in analyzing system performance and identifying areas for optimization by reviewing usage patterns and system interactions.

# **Best Practices for Implementing and Managing Audit Trails**

#### **Define Audit Requirements**

**Scope**: Determine what activities and events need to be audited based on regulatory requirements, security needs, and operational requirements.

Frequency: Decide how often audit logs should be generated and reviewed.

#### Ensure Comprehensive Logging

**Capture Relevant Data**: Include key details in audit records, such as user identities, timestamps, and actions performed, and affected resources.

**Include System and Application Logs**: Ensure that both system-level and application-specific events are logged.

# Secure Audit Logs

Access Control: Restrict access to audit logs to authorized personnel only, using strong authentication and access controls.

**Integrity Protection**: Implement measures to prevent tampering with or unauthorized modification of audit logs (e.g., using hashing or encryption).

#### Implement Automated Log Management

Log Aggregation: Use tools to aggregate and centralize audit logs from various sources for easier analysis and management.

Alerting: Set up automated alerts for suspicious activities or anomalies detected in audit logs.

# Regularly Review and Analyze Logs

**Periodic Reviews**: Regularly review audit logs to identify and address potential security issues or operational inefficiencies.

**Analyze Trends**: Analyze patterns and trends in the logs to improve security and system performance.

#### **Ensure Compliance with Standards**

**Follow Guidelines**: Adhere to industry standards and best practices for audit logging, such as those defined by regulatory bodies or security frameworks (e.g., ISO/IEC 27001, NIST).

#### **Backup and Retention**

**Backup Logs**: Regularly back up audit logs to ensure they are not lost in case of system failures or other issues.

**Retention Policy**: Implement a log retention policy to determine how long audit logs should be kept and when they should be archived or deleted.

#### **Conduct Regular Audits**

**Internal Audits**: Perform internal audits to assess the effectiveness of audit trail management and compliance with policies.

**External Audits**: Engage external auditors to review audit trails and ensure adherence to regulatory requirements and best practices.

# 2.4.2 DATA INTEGRITY

**Data Integrity** refers to the accuracy, consistency, and reliability of data throughout its lifecycle. Ensuring data integrity means that data remains accurate and unaltered during storage, retrieval, and processing, and that it is consistent across different systems and stages of its lifecycle.

# Key Concepts of Data Integrity

#### Definition

**Data Integrity**: The practice of maintaining and assuring the accuracy and consistency of data over its entire lifecycle.

# Types of Data Integrity

**Physical Integrity**: Ensures that data is stored correctly and remains uncorrupted due to hardware failures or physical damage.

**Logical Integrity**: Ensures that data is accurate and consistent within the context of its use and interpretation. This includes maintaining relationships and constraints defined within a database or application.

#### **Components of Data Integrity**

Accuracy: Data must be correct and reflect the real-world entity it represents.

**Consistency**: Data must be consistent within a database and across different systems or applications.

**Completeness**: All required data should be present and available, without any missing information.

Validity: Data must adhere to predefined formats, ranges, or rules.

Uniqueness: Data should be free from duplication and redundancy.

# Methods for Ensuring Data Integrity

#### **Data Validation**

**Definition**: The process of ensuring data meets predefined criteria or rules before it is entered into a system.

Techniques: Input validation, format checks, and range checks.

#### **Data Integrity Constraints**

**Definition**: Rules and conditions applied to data to ensure its accuracy and consistency.

#### Types:

Primary Keys: Unique identifiers for records to ensure each entry is distinct.

Foreign Keys: Enforce relationships between tables and maintain referential integrity.

Unique Constraints: Ensure that data values in specified columns are unique.

# **Data Encryption**

**Definition**: Encrypting data to protect it from unauthorized access and tampering.

Techniques: Use cryptographic methods to safeguard data both at rest and in transit.

#### **Checksums and Hashing**

**Definition**: Techniques used to verify the integrity of data by generating a checksum or hash value.

Purpose: Detect accidental changes or corruption of data.

#### Audit Trails

Definition: Records of data changes and access events.

**Purpose**: Track modifications and ensure that any changes to data are authorized and traceable.

#### **Access Controls**

**Definition**: Mechanisms to restrict access to data and prevent unauthorized modifications.

**Techniques**: Implement user authentication and authorization policies to control who can view or alter data.

#### **Backup and Recovery**

**Definition**: Regularly backing up data to prevent loss and ensure that accurate copies are available for recovery.

Purpose: Protect data from corruption or loss due to system failures or other issues.

#### **Data Integrity Checks**

**Definition**: Regular checks to validate the integrity of data and ensure it has not been altered or corrupted.

Techniques: Implement automated tools to perform periodic integrity checks.

# **Challenges to Data Integrity**

#### **Human Error**

**Description**: Mistakes made by users during data entry or processing can compromise data integrity.

Mitigation: Implement validation rules, user training, and error-checking mechanisms.

#### **System Failures**

**Description**: Hardware or software malfunctions can lead to data corruption or loss.

**Mitigation**: Use reliable systems, perform regular maintenance, and ensure robust backup solutions.

#### **Security Threats**

**Description**: Unauthorized access or malicious attacks can alter or corrupt data.

**Mitigation**: Implement strong security measures, including encryption, access controls, and monitoring.

#### **Data Migration**

**Description**: Moving data between systems or formats can introduce integrity issues if not managed carefully.

**Mitigation**: Plan migrations carefully, validate data before and after migration, and test thoroughly.

# **Best Practices for Maintaining Data Integrity**

**Implement Robust Validation Mechanisms** 

Ensure that all data entered into systems is validated against defined rules and criteria.

Apply Data Integrity Constraints

Use primary keys, foreign keys, and unique constraints to enforce data relationships and uniqueness.

Encrypt Sensitive Data

Protect data from unauthorized access and tampering using strong encryption techniques.

**Regularly Perform Data Integrity Checks** 

Use checksums, hashes, and automated tools to regularly verify data integrity.

**Maintain Detailed Audit Trails** 

Record all data access and modification activities to ensure traceability and accountability.

Implement Access Controls

Restrict data access to authorized users and enforce policies to prevent unauthorized changes.

**Back Up Data Regularly** 

Ensure that accurate copies of data are available and can be restored in case of corruption or loss.

**Monitor and Review Data Management Practices** 

Regularly review data management processes and practices to identify and address potential issues.

# 2.4.3 DATA RECOVERY

**Data Recovery** refers to the process of restoring lost, corrupted, or inaccessible data from storage devices or backup systems. It is an essential component of data management and disaster recovery strategies, ensuring that critical information can be recovered and business operations can continue in the event of data loss or corruption.

# Key Concepts of Data Recovery

#### Definition

**Data Recovery**: The process of retrieving lost, damaged, or inaccessible data from storage media or backup systems.

#### **Types of Data Loss**

Accidental Deletion: Unintentional deletion of files or data by users.

**Corruption**: Damage to data or file systems due to software bugs, hardware failures, or malware.

Hardware Failure: Physical damage or malfunction of storage devices, such as hard drives or SSDs.

Software Issues: Errors or bugs in applications that lead to data loss or corruption.

**Malware Attacks**: Data loss or corruption caused by viruses, ransomware, or other malicious software.

**Human Error**: Mistakes made during data management, such as incorrect data entry or improper system configuration.

# Methods of Data Recovery

#### **Backup Restoration**

**Definition**: Using backup copies of data to restore lost or corrupted files.

#### Types:

Full Backup: A complete copy of all data and system files.

**Incremental Backup**: Copies of only the data that has changed since the last backup.

Differential Backup: Copies of all data that has changed since the last full backup.

#### File Recovery Software

Definition: Tools designed to recover deleted or corrupted files from storage devices.

**Examples**: Recuva, EaseUS Data Recovery Wizard, Stellar Data Recovery.

#### **Disk Recovery Tools**

Definition: Tools used to recover data from damaged or corrupted disks.

**Examples**: TestDisk, PhotoRec, R-Studio.

#### **Data Recovery Services**

**Definition**: Professional services that specialize in recovering data from severely damaged or malfunctioning storage devices.

**Examples**: Ontrack, DriveSavers, Data Recovery Labs.

#### **Forensic Recovery**

**Definition**: Advanced techniques used to recover and analyze data from devices in legal or investigative contexts.

Techniques: Disk imaging, file carving, and analysis of deleted files.

#### **Best Practices for Data Recovery**

#### **Regular Backups**

**Create Backups**: Implement regular and comprehensive backup strategies to ensure data can be restored in case of loss.

**Backup Types**: Use a combination of full, incremental, and differential backups to optimize recovery.

#### **Test Backup Integrity**

**Verify Backups**: Regularly test backup files to ensure they are complete and can be restored successfully.

**Update Procedures**: Review and update backup procedures to ensure they meet current data protection needs.

#### Implement Redundancy

**Data Redundancy**: Store backup copies in multiple locations (e.g., on-site and offsite) to protect against hardware failures and disasters.

**Disaster Recovery Plans**: Develop and test disaster recovery plans to ensure quick and effective data recovery in emergencies.

#### **Use Reliable Recovery Tools**

**Select Tools**: Choose data recovery tools and services based on their reliability, compatibility with your systems, and user reviews.

**Professional Services**: Engage professional data recovery services for complex cases or severe damage.

# **Preventive Measures**

**Update Software**: Keep systems and applications updated to prevent data corruption and vulnerabilities.

Antivirus Protection: Use antivirus software to protect against malware and ransom ware attacks.

#### **Data Recovery Procedures**

**Avoid Overwriting**: Do not write new data to a storage device if data loss or corruption is detected, as it can reduce the chance of successful recovery.

**Follow Procedures**: Use systematic data recovery procedures to minimize the risk of further damage.

#### **Documentation and Tracking**

**Record Actions**: Document the steps taken during data recovery, including tools used, errors encountered, and results.

**Track Changes**: Keep track of changes made during the recovery process to ensure data consistency.

#### **Challenges in Data Recovery**

#### **Physical Damage**

**Description**: Physical damage to storage devices can complicate recovery efforts.

**Solution**: Use professional data recovery services for severe physical damage.

#### Corruption

**Description**: Corruption of data or file systems can be complex to recover.

Solution: Use specialized recovery tools and techniques to address corruption issues.

#### **Incomplete Backups**

**Description**: Incomplete or outdated backups may not provide a full recovery.

**Solution**: Ensure regular and complete backups are performed and tested.

#### **Security Concerns**

**Description**: Recovering data from compromised systems may expose sensitive information.

**Solution**: Implement security measures and ensure data is handled confidentially during recovery.

#### Let sum up

Relationships: Define how entities are related to each other, such as oneto-many, many-to-many, or one-to-one relationships.

Normalization: Process of organizing data to reduce redundancy and improve data integrity by dividing large tables into smaller, related tables and defining relationships between them.

Data Governance: Policies and procedures for managing data quality, security, and usage, ensuring that data is accurate, consistent, and protected.

#### **UNIT SUMMARY**

Mechanisms for the application of data security, data integrity and data recovery have been discussed. While database administrators maintain these mechanisms, data administration is responsible for the development of the relevant security, integrity and recovery policies

# **Check your progress**

- 1. What does a conceptual data model primarily focus on?
  - A) Physical database design
  - B) Detailed data structures and constraints
  - C) High-level view of data and its relationships
  - D) Data normalization and indexing

Answer: C) High-level view of data and its relationships

- 2. Which of the following is NOT a type of data model?
  - A) Conceptual Data Model
  - B) Logical Data Model
  - C) Physical Data Model
  - D) Semantic Data Model
  - Answer: D) Semantic Data Model
- 3. In data modeling, what is the purpose of normalization?
  - A) To increase redundancy and improve data access
  - B) To organize data to reduce redundancy and improve integrity
  - C) To create complex relationships between entities
  - D) To design user interfaces for data entry

Answer: B) To organize data to reduce redundancy and improve integrity

4. Which component of a data model represents characteristics or properties of entities?

- A) Relationships
- B) Attributes
- C) Entities
- D) Constraints

Answer: B) Attributes

5. What is the primary role of data governance in corporate data management?

- A) To implement data backup procedures
- B) To establish policies for data quality, security, and usage
- C) To design physical database schemas
- D) To gather business requirements for data modeling

Answer: B) To establish policies for data quality, security, and usage

6. What type of relationship is indicated by the term "one-to-many" in a data model?

- A) One entity can be related to many entities, but each related entity is linked to only one entity.

- B) One entity is related to one other entity.

- C) Many entities are related to many other entities.

- D) One entity is related to many entities, and each related entity can be linked to many entities.

Answer: A) One entity can be related to many entities, but each related entity is linked to only one entity.

7. In which type of data model would you find details about how data is stored in a database, such as table structures and indexes?

- A) Conceptual Data Model
- B) Logical Data Model
- C) Physical Data Model
- D) Operational Data Model

Answer: C) Physical Data Model

- 8. Which of the following processes is involved in creating a data model?
  - A) Data normalization
  - B) Model validation
  - C) Data encryption
  - D) Data visualization
  - Answer: B) Model validation
- 9. What is the main advantage of using a logical data model?

- A) It provides a high-level view of business requirements.

- B) It outlines how data will be physically stored and accessed.

- C) It details data entities, attributes, and relationships without considering physical constraints.

- D) It specifies the policies for data governance and security.

Answer: C) It details data entities, attributes, and relationships without considering physical constraints.

10. Which step in the data modeling process involves translating the model into a database schema?

- A) Requirements Gathering
- B) Model Design
- C) Implementation
- D) Maintenance

Answer: C) Implementation

#### Self-assessment questions

Corporate Data Modeling, Data Definition, and Data Quality

Why is there a need for a corporate data model?

Explain the nature and components of a corporate data model.

Describe the steps involved in developing a corporate data model.

What principles should guide the creation of a corporate data model?

What are the key elements of a data definition?

Discuss the importance of data naming conventions and provide examples.

What issues are commonly associated with poor data quality?

Identify and explain the causes of poor data quality.

What are the main dimensions of data quality?

How can data model quality be assessed and improved?

Provide strategies for improving overall data quality.

What measures can be taken to ensure data security within an organization?

How can data integrity be maintained?

Discuss the importance and methods of data recovery.

#### Suggested readings

"Data Quality: The Accuracy Dimension", Author: Jack E. Olson

"Data Quality: Concepts, Methodologies, and Techniques", Author: Carlo Batini, Monica Scannapieco.

#### Glossary

Accessibility: The ease with which data can be accessed and used by authorized individuals or systems. It involves ensuring data is available, usable, and retrievable when needed.

API (Application Programming Interface): A set of protocols and tools that allow different software applications to communicate and access data from other systems.

Data Integration: The process of combining data from different sources into a unified view, making it accessible for analysis and decision-making.

Data Retrieval: The process of accessing and extracting data from a database or data source based on a query or request.

Data Sharing: The practice of making data available to other users or systems, often governed by permissions and access controls.

Data Warehouse: A centralized repository that consolidates data from various sources to support reporting and analysis. It is designed to make data easily accessible for business intelligence purposes.

Metadata: Data about data. Metadata provides information about the structure, content, and context of data, helping users understand and access it effectively.

Schema: The structure of a database, including tables, fields, and relationships. A well-designed schema makes data easier to access and manage.

Service-Oriented Architecture (SOA): An architectural pattern where services are provided to other components over a network, often using APIs to access data and functionality.

SQL (Structured Query Language): A standardized language used to query and manage relational databases. It enables users to retrieve, update, and manage data efficiently.

147

User Interface (UI): The means by which users interact with a system or application to access and manipulate data. A well-designed UI improves data accessibility.

Accuracy: The degree to which data correctly represents the real-world object or concept it is intended to model. High accuracy means data is precise and free from errors.

Completeness: Refers to the extent to which all required data is present. Complete data sets have no missing values or incomplete records.

Consistency: Ensures that data is uniform and free from contradictions within the dataset. Consistent data conforms to predefined rules and standards.

Data Cleansing: The process of identifying and correcting errors or inconsistencies in data to improve its quality. This may involve correcting inaccuracies, filling in missing values, or removing duplicates.

Data Governance: The framework and policies for managing data quality, accessibility, and security within an organization. It includes establishing roles, responsibilities, and processes for data management.

Data Profiling: The process of examining and analyzing data to assess its quality, including identifying data patterns, anomalies, and inconsistencies.

148

Data Quality Dimensions: Characteristics used to measure the quality of data, such as accuracy, completeness, consistency, timeliness, and reliability.

Data Standardization: The process of ensuring that data is formatted and represented consistently across different systems and datasets.

Integrity: The correctness and reliability of data. Data integrity involves ensuring that data is accurate and has not been altered or corrupted.

Normalization: The process of organizing data in a database to reduce redundancy and improve data integrity. This helps ensure that data remains accurate and consistent.

Timeliness: Refers to the relevance of data based on when it is needed. Timely data is available and up-to-date when required for decision-making.

Validation: The process of checking data against predefined rules or criteria to ensure it meets quality standards and is suitable for its intended use.

Verification: The process of confirming the accuracy and correctness of data by comparing it against a reliable source or standard.

#### **Open source E-content links**

https://www.techtarget.com/searchdatamanagement/tip/7-data-modelingtechniques-and-concepts-for-business https://www.leanix.net/en/wiki/it-architecture/enterprise-data-model

149

# UNIT - III

# **Objectives**

## **1. Define Packaged Application Software:**

To clarify what packaged application software is and how it differs from custom-developed applications, emphasizing its design for mass distribution and minimal configuration.

# 2. Highlight Key Uses and Benefits:

To outline the various uses of packaged software in business processes, including automation, cost efficiency, and standardized features.

## 3. Discuss Business Process Automation:

To illustrate how packaged software can automate standard business processes, thereby streamlining operations and reducing manual intervention.

# 4. Emphasize Cost and Time Efficiency:

To explain how pre-built software solutions are typically less expensive and quicker to implement compared to custom solutions.

# 5. Standardization and Best Practices:

To show how packaged applications incorporate industry-standard features that help businesses adopt proven processes quickly.

# 6. Scalability and Flexibility:

To discuss the scalability of packaged applications, particularly cloud-based solutions, which can accommodate growing business needs.

# 7. Vendor Support and Updates:

To highlight the importance of vendor support and regular updates that keep the software current with the latest features and security patches.

## 8. Integration with Other Systems:

To explain how packaged applications often come with built-in integrations or APIs that facilitate connectivity with other business systems.

# 9. Industry-Specific Solutions:

To mention that many packaged software applications are tailored to specific industries, providing specialized tools and features.

# **10.** Ease of Implementation and User Adoption:

To emphasize the user-friendly nature of packaged software, which often includes extensive documentation and training materials for quicker implementation.

## 11. Compliance and Security:

To address how many packaged solutions are designed with built-in compliance features that adhere to industry standards.

## **12. Collaboration and Productivity Tools:**

To outline how packaged software facilitates collaboration across teams, especially in distributed work environments.

# 3. Use of Packaged Application Software

Packaged application software refers to pre-built, off-the-shelf software solutions designed to address common business functions and needs. Unlike custom-developed applications, packaged software is designed for mass distribution and typically requires minimal configuration. Here's a look at the key uses and benefits of packaged application software:

## **1. Business Process Automation**

Packaged application software can automate standard business processes, reducing the need for manual intervention and streamlining operations.

#### Examples:

- Enterprise Resource Planning (ERP) systems like SAP or Oracle automate processes like accounting, inventory management, procurement, and HR.
- Customer Relationship Management (CRM) software like Salesforce automates tasks such as lead management, sales tracking, and customer support.

# 2. Cost and Time Efficiency

Pre-built packaged software is typically less expensive and quicker to implement than custom software, as it's already developed and tested.

#### Examples:

- **Microsoft Office 365** provides a suite of tools for productivity (word processing, spreadsheets, presentations) without the need for custom-built solutions.
- **QuickBooks** allows small businesses to manage finances without investing in custom accounting software.

## 3. Standardized Features and Best Practices

Packaged software includes industry-standard features that reflect common business needs and best practices. This helps businesses quickly adopt proven processes.

#### **Examples:**

- **Shopify** or **Magento** are e-commerce platforms that provide standardized features for product management, payment gateways, and inventory tracking.
- **Workday** offers pre-configured HR solutions with best practices for employee management, payroll, and benefits administration.

# 4. Scalability and Flexibility

Many packaged applications are designed to scale as the business grows. Cloud-based applications, in particular, can easily accommodate increasing data volumes, users, and complexity.

#### Examples:

- **Salesforce** can scale with a business, allowing companies to add users, expand into new markets, and integrate with other enterprise systems.
- Amazon Web Services (AWS) offers scalable cloud solutions for computing, storage, and database management, enabling businesses to grow without worrying about infrastructure.

# 5. Vendor Support and Regular Updates

Packaged software vendors typically offer support, maintenance, and regular updates, ensuring that the software stays current with the latest features, security patches, and industry trends.

#### Examples:

• Adobe Creative Cloud provides frequent updates to tools like Photoshop and Illustrator, keeping them at the cutting edge of design technology.

 Microsoft Dynamics 365 offers ongoing updates and customer support, helping businesses stay compliant with regulatory changes and new market demands.

## 6. Integration with Other Systems

Packaged applications often come with built-in integrations or APIs that allow them to easily connect with other business systems, enabling a unified IT environment.

#### Examples:

- Zapier allows integration between thousands of packaged apps like Google Sheets, Slack, and Mailchimp, automating workflows across different platforms.
- **NetSuite**, an ERP solution, integrates easily with other systems like CRMs, inventory management tools, and payment gateways.

## 7. Industry-Specific Solutions

Many packaged software applications are tailored to specific industries, providing specialized tools and features for sectors like healthcare, retail, manufacturing, and education.

#### **Examples:**

- **Epic** provides specialized software for the healthcare industry, including tools for electronic medical records (EMRs) and patient management.
- **Autodesk** offers CAD (computer-aided design) tools specifically for architecture, engineering, and construction industries.

## 8. Easy Implementation and User Adoption

Packaged software is designed for ease of use and often comes with extensive documentation, training materials, and support communities, allowing for quicker implementation and user adoption.

#### Examples:

- **Slack**, a collaboration tool, is easy to set up and intuitive to use, enabling teams to quickly start collaborating.
- **Zoom** offers video conferencing tools that are easy to install and adopt across teams without extensive training.

## 9. Compliance and Security

Many packaged software solutions are designed with built-in compliance features and adhere to industry standards (e.g., GDPR, HIPAA), which reduces the burden on organizations to ensure compliance.

#### Examples:

- SAP GRC (Governance, Risk, and Compliance) helps businesses ensure compliance with various regulations and manage risk.
- **McAfee** provides packaged cybersecurity solutions that offer protection and compliance with industry standards.

## **10. Collaboration and Productivity Tools**

Packaged software facilitates collaboration across teams, especially in distributed work environments. These tools include shared document editing, project management, and communication platforms.

#### **Examples:**

- **Google Workspace (formerly G Suite)** offers shared cloud-based tools for collaboration, such as Google Docs, Sheets, and Drive.
- **Trello** and **Asana** are project management tools that help teams track tasks and collaborate on projects in real-time.

# **3.1 Application Software Packages**

Application software packages are pre-built software solutions designed to perform specific tasks or support particular business processes. These packages are widely used across industries for various purposes such as productivity, collaboration, data management, and more. Below are examples of different types of application software packages:

# **3.1.1. Office Productivity Software**

These packages help users create, edit, and manage documents, spreadsheets, and presentations.

- Microsoft Office 365: Includes Word, Excel, PowerPoint, Outlook, and OneNote.
- Google Workspace: Includes Google Docs, Sheets, Slides, Gmail, and Google Drive.

• LibreOffice: An open-source office suite with Writer (word processing), Calc (spreadsheets), and Impress (presentations).

# 3.1.2. Enterprise Resource Planning (ERP) Software

ERP systems manage and integrate core business processes, such as finance, HR, supply chain, and manufacturing.

- **SAP ERP**: A comprehensive solution for finance, HR, logistics, and supply chain management.
- **Oracle ERP Cloud**: Cloud-based ERP for finance, project management, procurement, and more.
- **Microsoft Dynamics 365**: Combines ERP and CRM for integrated operations across finance, sales, and customer service.

# 3.1.3. Customer Relationship Management (CRM) Software

CRM packages help businesses manage interactions with current and potential customers.

- **Salesforce**: A cloud-based CRM platform offering tools for sales, marketing, and customer service.
- **HubSpot CRM:** A free CRM tool that offers contact management, sales automation, and email marketing.
- **Zoho CRM:** An affordable CRM for small businesses, with lead management, automation, and reporting features.

# 3.1.4. Project Management Software

Project management packages help teams organize, plan, and execute projects efficiently.

- **Trello:** A visual project management tool using boards and cards to organize tasks.
- Asana: A platform for project management, task tracking, and team collaboration.
- **Microsoft Project:** A more advanced tool for planning, scheduling, and managing complex projects.

# 3.1.5. Collaboration and Communication Software

These packages allow teams to communicate and collaborate effectively, especially in remote environments.

- **Slack:** A messaging platform for team collaboration, file sharing, and integrations with other tools.
- **Zoom:** A popular video conferencing solution with features for webinars and online meetings.
- **Microsoft Teams:** Combines chat, video conferencing, and collaboration features for teams.

# 3.1.6. Accounting and Financial Management Software

These packages assist businesses with bookkeeping, invoicing, payroll, and other financial operations.

- QuickBooks: A widely-used accounting software for small to medium-sized businesses.
- **Xero:** Cloud-based accounting software offering invoicing, expense management, and payroll features.
- **FreshBooks:** A user-friendly invoicing and accounting software, particularly popular with freelancers and small businesses.

## 3.1.7. E-commerce Software

E-commerce platforms enable businesses to set up and manage online stores.

- **Shopify:** A complete e-commerce solution for setting up, managing, and growing an online store.
- **Magento:** An open-source e-commerce platform that offers advanced customization for online stores.
- WooCommerce: A WordPress plugin that turns a website into an online store.

# 3.1.8. Content Management System (CMS) Software

CMS packages allow users to create, manage, and modify digital content without requiring deep technical knowledge.

• WordPress: The most popular CMS for websites, blogs, and e-commerce sites.

- **Joomla:** An open-source CMS for creating and managing websites and online applications.
- **Drupal:** A highly customizable CMS used for complex websites and applications.

# 3.1.9. Graphic Design and Multimedia Software

These packages provide tools for creating and editing visual content, such as images, videos, and animations.

- Adobe Creative Cloud: Includes Photoshop (image editing), Illustrator (vector graphics), Premiere Pro (video editing), and more.
- **CoreIDRAW:** A popular software for vector graphics, illustration, and page layout design.
- **Blender:** An open-source 3D modeling, animation, and rendering software.

# **3.1.10.** Data Analytics and Business Intelligence (BI)

## Software

These packages help businesses collect, analyze, and visualize data to make informed decisions.

- **Tableau:** A powerful data visualization tool that connects to various data sources and provides rich analytics capabilities.
- **Power BI:** A Microsoft tool for creating interactive reports and dashboards from various data sets.
- **Qlik Sense:** A self-service BI and analytics platform for data visualization and insights.

# 3.1.11. Human Resource Management Software (HRMS)

HRMS solutions manage employee records, payroll, benefits, and recruitment.

- **Workday:** A comprehensive HRMS that manages payroll, benefits, talent management, and employee engagement.
- **BambooHR:** A cloud-based HR software designed for small to mid-sized businesses, offering employee records management and performance tracking.

• **ADP Workforce Now:** A scalable HR, payroll, and benefits management platform for businesses of all sizes.

# 3.1.12. Marketing Automation Software

Marketing automation packages help businesses streamline marketing campaigns, manage leads, and track customer behavior.

- **Mailchimp:** A marketing platform for automating email campaigns, managing subscribers, and tracking performance.
- **Marketo:** A marketing automation platform for managing campaigns, leads, and customer engagement.
- **Pardot:** Salesforce's B2B marketing automation tool, integrating with Salesforce CRM for lead nurturing and tracking.

# 3.1.13. Cybersecurity and Anti-virus Software

These packages protect systems from viruses, malware, phishing, and other cyber threats.

- **McAfee Total Protection**: Offers comprehensive protection against viruses, malware, ransom ware, and more.
- Norton Security: Provides antivirus, firewall, and online threat protection across devices.
- **Bitdefender:** A cybersecurity solution offering real-time protection, threat detection, and privacy features.

# 3.1.14. Supply Chain Management (SCM) Software

SCM software helps manage and optimize the flow of goods, information, and finances through the supply chain.

- **SAP SCM:** A powerful supply chain management solution offering demand planning, inventory management, and logistics capabilities.
- **Oracle SCM Cloud:** A cloud-based suite of supply chain applications for inventory, logistics, and procurement.

# 3.2 Impact on Data Management

The impact of modern technologies and trends on data management has been transformative, reshaping how businesses collect, store, process, and analyze data. Here's a comprehensive overview of the various ways data management has evolved and the key factors influencing it:

# 3.2.1. Growth in Data Volume (Big Data)

The rise of big data has led to an exponential increase in the volume, variety, and velocity of data generated by businesses.

• **Impact**: Traditional databases and data management methods struggle to handle the sheer volume and variety of big data (structured, semi-structured, and unstructured). As a result, companies have adopted distributed data storage systems, like Hadoop and cloud-based solutions, to manage these massive datasets.

## **3.2.2. Shift to Cloud-Based Data Management**

Cloud computing has revolutionized data management by providing scalable, flexible, and cost-efficient storage and processing capabilities.

• **Impact:** Organizations can now store and process data without investing heavily in physical infrastructure. Cloud platforms like AWS, Google Cloud, and Microsoft Azure allow businesses to scale data storage and computing power dynamically, depending on their needs.

# 3.2.3. Real-Time Data Processing and Analytics

Real-time data processing has become increasingly important for businesses that need immediate insights and actions.

 Impact: Tools like Apache Kafka and Spark allow companies to process streams of data in real-time, enabling faster decision-making and responses. This is particularly crucial for industries such as finance, retail, and telecommunications, where real-time insights drive competitiveness.

## 3.2.4. Data Governance and Compliance

With stricter data privacy regulations like GDPR, HIPAA, and CCPA, there is an increasing need for robust data governance frameworks.

• **Impact:** Organizations must ensure that their data management practices comply with these regulations, which include proper data handling, storage, and deletion protocols. Failure to adhere to these standards can result in hefty fines and reputational damage.

## 3.2.5. Enhanced Data Security

As data becomes a critical asset, securing it against cyber threats has become a top priority.

• **Impact:** Strong encryption, identity management, and multi-factor authentication have become integral to data management. Moreover, businesses are adopting zero-trust architectures, where no device or user is trusted by default, and regular monitoring and validation are necessary.

## 3.2.6. AI and Machine Learning in Data Management

Al and machine learning technologies have enabled businesses to automate data management processes, improve data quality, and extract meaningful insights.

 Impact: Machine learning algorithms can now automate tasks like data cleaning, deduplication, and classification. Al tools also assist in detecting anomalies and predicting trends based on historical data, improving overall data reliability.

## 3.2.7. Data Integration across Platforms

The increase in disparate systems and applications has led to the need for better data integration methods to unify data from various sources.

 Impact: Data integration tools like Informatica, Talend, and Microsoft Power BI enable businesses to combine data from different sources, providing a more comprehensive view of operations. These platforms support the synchronization of structured and unstructured data across on-premise and cloud systems.

# **3.2.8.** Improved Data Quality and Master Data Management (MDM)

Ensuring data quality and consistency has become more important as data flows into systems from diverse sources.

 Impact: Master data management solutions help organizations maintain accurate, consistent, and timely data by centralizing data across various domains. This reduces redundancy, eliminates errors, and creates a single source of truth for all organizational data.

## 3.2.9. Use of Data Lakes for Unstructured Data

Data lakes have become essential for organizations dealing with large volumes of unstructured data, such as text, images, and social media feeds.

 Impact: Data lakes allow organizations to store all types of data, structured or unstructured, without worrying about predefined schemas. This enables better exploration and analysis of data through advanced analytics and AI techniques.

## 3.2.10. Data Virtualization

Data virtualization is a technique that allows businesses to access and query data from multiple sources without moving it.

 Impact: This approach reduces the complexity of data management and provides users with a unified view of data without the need for data replication. It also speeds up access to data, especially when dealing with hybrid environments combining cloud and on-premise systems.

## **3.2.11. Edge Computing and IoT Data Management**

The Internet of Things (IoT) and edge computing are changing the way data is collected and processed, especially at remote locations.

• **Impact:** Edge computing allows for data to be processed closer to where it is generated, reducing latency and bandwidth usage. This is particularly useful for IoT devices that continuously generate vast amounts of data, enabling real-time processing at the "edge" before sending it to a central data centre.

## 3.2.12. Data Democratization and Self-Service Analytics

Data democratization enables employees across various departments to access and analyse data without relying on IT teams.

• **Impact:** Self-service data tools like Tableau and Qlik empower non-technical users to explore data, generate reports, and make data-driven decisions. This fosters a culture of data literacy and democratizes access to insights across the organization.

# **3.3 Distributed Data and Databases**

Distributed data and distributed databases refer to systems in which data is stored, processed, and managed across multiple physical locations, often over a network of servers. These systems are designed to enhance performance, availability, and scalability by distributing data across different nodes. Let's explore both concepts:

# **3.3.1. Characteristics of Distributed Data:**

- Geographic Distribution: Data can be stored in different locations (onpremises, cloud, edge), allowing for faster access based on geographic proximity.
- **Data Redundancy:** To ensure reliability, copies of data are often stored at multiple locations, allowing systems to recover quickly in case of failures.
- Fault Tolerance: Distributed data systems are resilient to failures because the data is replicated across several locations. Even if one node fails, data is available from other nodes.
- **Scalability:** As data volume grows, distributed systems can scale horizontally by adding more nodes or storage units to handle increased load.

# 3.3.2. Distributed Databases

A distributed database is a database in which data is stored across different physical locations, but it appears to users as a single, unified database. The distribution can occur across multiple servers in a local area network (LAN) or across multiple data centres in a wide area network (WAN).

# **3.3.3. Components of Distributed Databases:**

- **Data Fragmentation:** Data is divided into fragments that are stored on different servers. These fragments can be horizontal (rows) or vertical (columns) slices of the database.
- **Replication:** Copies of data are maintained at multiple sites to enhance fault tolerance and data availability.

 Distributed Query Processing: The system can process queries by retrieving data from multiple locations, optimizing for performance and minimizing network traffic.

## 3.3.4. Types of Distributed Databases:

- Homogeneous Distributed Databases: All the nodes in the system use the same database management system (DBMS). These databases are easier to manage and integrate because of uniformity in architecture and protocols.
  - Example: Multiple instances of MySQL running in different locations but all using the same version and structure.
- 2. Heterogeneous Distributed Databases: Different nodes may use different DBMSs, which require middleware to ensure compatibility and data translation between systems.
  - Example: A system that integrates Oracle, SQL Server, and MongoDB databases across different nodes.

# 3.4 Rationale for distributing data

Distributing data across multiple locations or systems offers several benefits, especially in modern, large-scale applications. The rationale behind distributing data is driven by a combination of performance, availability, scalability, and resilience needs, particularly in environments where data volumes are massive and users or systems require high availability and low latency. Here's an exploration of the key reasons for distributing data:

# 3.4.1. Performance Optimization

Distributing data geographically can significantly improve the performance of applications, particularly in terms of speed and latency.

- Lower Latency: By placing data closer to users (geographically or logically), applications can reduce the time it takes to retrieve or write data, providing a faster user experience.
- Load Distribution: Data distribution enables better load balancing. Instead of overloading a single server or database, requests can be

distributed across multiple nodes, reducing bottlenecks and improving response times.

## 3.4.2. Scalability

As organizations grow, the volume of data they generate and need to manage increases exponentially. Distributed systems allow for horizontal scaling, meaning new nodes or servers can be added to handle this increased load without disrupting operations.

- Horizontal Scaling: Rather than upgrading a single server's capacity (vertical scaling), distributed systems allow organizations to add more servers (horizontal scaling) to distribute the data load evenly.
- Handling Big Data: Modern applications generate vast amounts of data that would be too large for a single server or system. Distributed systems enable the management and processing of big data efficiently by spreading it across multiple locations.

## 3.4.3. Fault Tolerance and High Availability

Distributed data systems offer greater reliability by replicating data across multiple nodes or locations. If one server or data centre goes down, another can take over without service interruption.

- Redundancy and Replication: Data is often replicated across multiple nodes, so if one node fails, another copy of the data is available, ensuring that services remain operational.
- **Disaster Recovery:** In distributed environments, data can be spread across multiple geographic locations, providing resilience in the event of a disaster (e.g., data center outage, natural disasters). This ensures that data and services remain available even if a particular region is affected.

# 3.4.4. Data Localization and Compliance

In some cases, regulatory requirements may mandate that certain types of data be stored in specific geographic locations. Distributed data allows organizations to comply with data sovereignty and privacy regulations like GDPR (General Data Protection Regulation) and CCPA (California Consumer Privacy Act).

• **Compliance with Local Laws:** Some jurisdictions require that personal data must remain within the country or region where it was collected.

Distributing data allows companies to store and process data locally in compliance with these regulations.

## 3.4.5. Improved Resilience against Network Partitions

Network partitioning is a scenario where parts of a network become isolated from each other, typically due to hardware or connectivity failures. Distributing data helps maintain service availability even when some parts of the network are inaccessible.

• **Partition Tolerance:** Distributed systems are designed to handle partitions gracefully, ensuring that parts of the system can continue to function even if some nodes or connections are temporarily unavailable.

## **3.4.6. Real-Time Data Access and Processing**

Many modern applications require real-time or near-real-time access to and processing of data. Distributing data close to where it is generated or where it needs to be processed can improve the efficiency of real-time systems.

• Edge Computing: Distributed data combined with edge computing brings processing power closer to IoT devices or sensors that generate data, reducing latency and bandwidth usage.

## 3.4.7. Cost Efficiency

Distributing data across different systems or regions can also lead to cost savings, especially when leveraging cloud platforms. Organizations can optimize their infrastructure costs by dynamically allocating resources based on demand.

 Cost-Effective Resource Allocation: Cloud providers offer pay-asyou-go models that allow businesses to distribute data across regions and scale their usage up or down depending on the demand.

## 3.4.8. Improved Data Access for Global Users

For global businesses, distributing data across regions ensures that users from different parts of the world have quicker access to data without suffering from high latency or slow data transfer speeds.

 Global Reach: Distributed data allows companies to store copies of their data in data centres closer to their global user base, improving access speed and user experience.

## 3.4.9. Enhanced Analytical Capabilities

Distributed data systems can power advanced analytics and insights by leveraging the power of multiple nodes to process data in parallel. This is especially valuable for organizations performing big data analytics or running complex machine learning models.

• **Parallel Processing:** Distributing data allows for parallel processing of large datasets, speeding up data analytics and the generation of insights.

### 3.4.10. Flexible Data Architecture

Distributing data allows organizations to adopt more flexible data architectures, combining on premise, cloud, and hybrid environments depending on their needs. This flexibility allows for better resource utilization, security, and adaptability to changing business conditions.

 Hybrid Cloud Deployments: By distributing data across both private (on-premise) and public cloud environments, organizations can achieve the flexibility to keep sensitive data on-premise while using cloud resources for scalability and cost efficiency.

# 3.5 Perfect Distributed database System

A perfect distributed database system, while an ideal concept, would possess several key characteristics that address the complexities and challenges of distributed data while maximizing performance, consistency, and availability. In reality, no system can meet all of these goals perfectly due to trade-offs such as those posed by the **CAP Theorem** (Consistency, Availability, Partition Tolerance), but an ideal system would aim to balance these concerns as closely as possible.

### 3.5.1. Strong Consistency

In a perfect distributed system, every read operation would return the most recent write, ensuring that all nodes have the same up-to-date data. Consistency would be guaranteed even in the face of network partitions or failures.

## 3.5.2. High Availability

A perfect system would ensure that the database is always available, even in the event of hardware failures, network outages, or server crashes. Users would be able to access the system and its data without interruptions.

#### 3.5.3. Partition Tolerance

A perfect system would continue to function seamlessly even when some parts of the network are unavailable (network partitions), allowing other parts to carry on processing without affecting data integrity or availability.

### 3.5.4. Horizontal Scalability

An ideal distributed database would allow for seamless horizontal scaling, meaning that additional nodes could be added to the system without significant reconfiguration or impact on performance. As the system grows, it should be able to handle increasing amounts of data and user requests efficiently.

#### 3.5.5. Low Latency and Fast Query Performance

A perfect distributed database would provide low-latency access to data no matter where it's stored. Users or applications querying the system should receive responses quickly, even when dealing with large datasets or geographically dispersed nodes.

#### **3.5.6. Global Data Distribution with Locality Awareness**

A perfect system would have data distributed globally but with intelligent locality awareness, ensuring that users access data from the nearest node or replica to minimize latency. The system would automatically manage data placement to optimize access times and balance loads.

#### 3.5.7. ACID Compliance

Despite being distributed, an ideal system would maintain **ACID properties** (Atomicity, Consistency, Isolation, Durability) for transactions across multiple nodes, ensuring data integrity and reliability even in complex distributed environments.

## 3.5.8. Automated Fault Recovery and Self-Healing

A perfect distributed database system would automatically detect and recover from failures (hardware, software, or network) without human intervention. The system should be self-healing, quickly restoring data replicas and maintaining full operation even under failure conditions.

#### 3.5.9. Multi-Master Replication

An ideal system would support multi-master replication, where any node in the system can accept writes. This would allow updates to be made from any location,

with the system automatically resolving conflicts and propagating changes to all nodes.

# 3.5.10. Strong Security and Privacy Controls

A perfect system would implement advanced security measures, including encryption (both at rest and in transit), role-based access control (RBAC), and secure authentication mechanisms. The system would also ensure compliance with data privacy regulations like GDPR or HIPAA by managing data in line with legal and regulatory requirements.

# 3.5.11. Flexibility and Interoperability

An ideal distributed database system would be flexible enough to support different types of data models (relational, document, graph, etc.), while seamlessly integrating with various applications, platforms, and programming languages.

# 3.5.12. Efficient Data Replication and Synchronization

In an ideal system, data replication and synchronization would happen efficiently and automatically in the background, ensuring that all nodes have up-todate data without noticeable delays. The system would use intelligent algorithms to minimize the overhead of replication while ensuring consistency.

- Why it's important: Keeps data consistent across nodes and reduces the risk of data loss or inconsistencies during network partitions or system failures.
- Challenges: Efficiently managing data replication across distributed systems without impacting performance or introducing excessive network overhead is difficult.

# **3.5.13. Conflict Resolution and Eventual Consistency**

In a perfect system, conflict resolution would happen automatically and intelligently when different nodes have conflicting updates. Eventual consistency would ensure that all nodes eventually converge to the same state, while offering strong guarantees for important transactions.

• Why it's important: Prevents data inconsistencies and ensures system reliability while allowing for high availability and performance during network issues.

 Challenges: Designing conflict-resolution algorithms that balance consistency with performance is one of the most challenging aspects of distributed systems.

## 3.5.14. Data Localization and Compliance Support

A perfect distributed database system would support data localization requirements, automatically placing data in specific geographic locations to meet regulatory compliance (such as GDPR or CCPA) without compromising performance.

- Why it's important: Many organizations must comply with data privacy laws that require specific data to be stored in designated geographic locations.
- **Challenges**: Balancing the need for localized data with the desire for global data availability can lead to increased complexity in managing data placement.

# 3.6 Top down Fragmentation and Partitioning

Top-down fragmentation and partitioning are important concepts in distributed databases and data management, particularly in how data is divided and distributed across multiple nodes. These strategies help to optimize database performance, ensure scalability, and maintain efficient data management. Let's explore these concepts in detail:

# 3.6.1. Top-Down Fragmentation

Top-down fragmentation refers to the process of breaking down a database into smaller, manageable pieces (fragments) as part of a **logical design** approach. This process happens at a higher level, usually as part of the database design phase, where the system architect decides how to break the data into smaller units based on the requirements of the application, business needs, and the nature of data access.

#### **Types of Top-Down Fragmentation:**

#### Horizontal Fragmentation:

• **Description**: In horizontal fragmentation, rows of a table are divided into subsets, and each subset (fragment) contains a portion of the

rows. This is especially useful when different subsets of rows are needed by different locations or queries.

- Example: A database of customers could be horizontally fragmented by geographic region, so customers in Europe would be in one fragment and customers in North America in another.
- Use Case: Useful for distributed databases where different geographical regions or departments need access to only a subset of the data.

#### **Vertical Fragmentation:**

- Description: Vertical fragmentation involves dividing a table into smaller tables where each fragment contains a subset of the columns (attributes). A common column, often the primary key, is kept in each fragment to allow for reconstruction.
- Example: A customer table might be divided into two vertical fragments: one fragment with contact information (e.g., name, phone, email) and another with purchase history (e.g., order ID, item bought, date).
- Use Case: This is useful when different applications or services access only specific columns of a large table, allowing the system to query only the necessary fragments, improving performance.

#### Hybrid (Mixed) Fragmentation:

- Description: Hybrid fragmentation is a combination of horizontal and vertical fragmentation. A table might first be fragmented horizontally and then each fragment might be further fragmented vertically.
- Example: In an e-commerce application, the Orders table might be horizontally fragmented by region (e.g., North America, Europe) and then vertically fragmented to separate payment details from shipping information.
- Use Case: Hybrid fragmentation is ideal for highly complex data systems where different parts of the system require access to different aspects of the data.

## 3.6.2. Partitioning

Partitioning is closely related to fragmentation but is typically focused more on **physical data storage** rather than logical design. The goal of partitioning is to improve query performance, manageability, and scalability by distributing data across multiple servers, disks, or nodes. Partitioning is particularly important in distributed databases and cloud-based systems.

#### **Types of Partitioning:**

- Range Partitioning:
  - Description: Data is partitioned based on a range of values in a specific column (e.g., date, ID, or numeric values). Each partition contains data that falls within a certain range.
  - **Example**: A Sales table might be partitioned by date, with one partition containing sales data from January, another from February, and so on.
  - Use Case: Common in time-series data or systems where queries often target specific ranges, like sales reports by quarter or year.
- Hash Partitioning:
  - Description: In hash partitioning, a hash function is applied to one or more columns to determine the partition in which each row should be placed. This ensures even distribution of data across partitions.
  - Example: A Customer table might be partitioned by applying a hash function to the customer ID, ensuring an even spread of customer records across partitions.
  - **Use Case**: Hash partitioning is useful for load balancing across partitions and when data access patterns are unpredictable or random.

#### List Partitioning:

- Description: Data is partitioned based on specific, predefined values in a column. Each partition contains data that corresponds to a specific list of values.
- Example: An Employee table could be partitioned based on the department, with one partition for the HR department, another for the Sales department, and so on.

 Use Case: List partitioning works well when you have a categorical data set (e.g., departments, product categories, or regions) and want to group related rows together.

#### Composite Partitioning:

- Description: Composite partitioning (or subpartitioning) combines two or more types of partitioning. For example, data might first be rangepartitioned and then subpartitioned using a hash or list-based approach.
- Example: A Transaction table might be partitioned by year (range partitioning) and then subpartitioned by customer ID using a hash function.
- Use Case: Useful in large, complex systems where multiple partitioning strategies can optimize different types of queries.

# 3.6.3. Comparison of Fragmentation and Partitioning

While both fragmentation and partitioning focus on dividing data, they have different applications and goals:

- Fragmentation:
  - Focuses on the logical design of the data.
  - It's a way to break down a large dataset so that only relevant data is stored or accessed at each location.
  - Used in distributed databases to place the right fragments on the right servers or regions.

#### Partitioning:

- Primarily focuses on the physical storage and organization of the data on disk or across multiple systems.
- Aims to optimize performance, scalability, and manageability by physically dividing the dataset.
- Used in both centralized and distributed database systems.

# 3.7 Bottom up Integration

Bottom-up integration refers to a process in software engineering, system design, or database management where individual components or subsystems are integrated starting from the lowest level (smallest or most basic units) and progressively building up to larger, more complex systems. This is a key approach in integration testing, system design, and database integration, and contrasts with topdown integration, which begins at the highest level and works down to individual components.

# **3.7.1. Aspects of Bottom-Up Integration:**

## 1. Component-Level Integration:

- Description: In bottom-up integration, development and testing begin with the smallest, independent units or components of the system. These components are developed and tested individually before being integrated into larger subsystems.
- **Example**: In software development, individual functions or classes are created and tested first. Then, these are integrated into modules, and finally, modules are combined to form the complete system.

### 2. Progressive Integration:

- Description: The integration happens progressively from the lowest levels up, combining small tested units into larger and more complex components until the entire system is built.
- Example: In a database system, integration may start with individual tables and their relationships, gradually adding stored procedures, triggers, and eventually full application logic that interacts with the database.

### 3. Testing Strategy:

- Description: In bottom-up integration testing, lower-level components are tested in isolation first (often using drivers or stubs to simulate the upper levels). As components are integrated, the focus shifts to testing interactions between integrated subsystems.
- Example: In a software system, unit tests are performed on individual functions, followed by integration tests as functions are combined into larger systems.

#### 4. Incremental Development:

 Description: The bottom-up approach often aligns with incremental development methodologies, where smaller components are developed and tested iteratively. Each iteration results in a working product with added functionality, making it easier to identify and resolve issues early.

• **Example**: Agile development methods may use bottom-up integration as components are built in sprints and integrated gradually.

# **3.7.2.** Advantages of Bottom-Up Integration:

## **1. Early Testing of Components:**

- Lower-level components are tested early in the development process, which helps identify and fix issues at the component level before they propagate into higher levels.
- Benefit: Reduces the risk of major system failures later, as issues are addressed incrementally.

### 2. Independent Development:

- Teams can develop and test components in parallel without waiting for higher-level components to be ready. This can speed up the development process, especially in large projects.
- Benefit: Encourages modular development, where teams work on different parts of the system simultaneously.

### 3. Efficient Debugging:

- Since the system is built from the bottom up, identifying and fixing bugs in lower-level components is typically easier. When issues arise in higher levels, it's clear whether the problem lies in the new components or the previously tested ones.
- Benefit: Speeds up debugging, as testing focuses on the interaction of newly integrated components.

### 4. Foundation First:

- The foundational elements (e.g., core algorithms, database structures) are developed and verified early. This provides a stable base for higher-level integration.
- **Benefit**: Reduces risks by ensuring that core functionality is reliable before more complex features are added.

# **3.7.3.** Disadvantages of Bottom-Up Integration:

#### 1. Lack of Full System View Early On:

- Since the bottom-up approach focuses on integrating and testing individual components first, a full system-level view is not available until later stages. This can delay system-level testing.
- Challenge: Higher-level functions may not be tested until much later in the process, potentially leading to integration issues that are hard to resolve.

#### 2. Development of Drivers:

- During the testing of lower-level components, drivers (or simulated components) are often needed to mimic the behavior of the upper-level components that are not yet developed. Creating and maintaining these drivers can add complexity.
- **Challenge**: Extra resources and effort are required to build drivers, which may not be reusable once the actual components are integrated.

#### 3. Delayed Interface Testing:

- While individual components are tested early, the interfaces between components are not fully tested until integration proceeds further. This may delay the discovery of interface-related issues.
- **Challenge**: Integration-related bugs, especially those related to communication between components, may surface later in the process.

# 3.7.4. Bottom-Up Integration in System Design and Databases:

In system design, bottom-up integration is often used in hardware-software integration, where hardware components are designed and tested first, and then the software components are built on top. In database systems, bottom-up integration starts with designing individual tables, indexes, and relationships, followed by progressively building and integrating more complex structures like views, stored procedures, and application-layer logic.

• **Database Example**: When designing a distributed database system, tables representing individual entities (e.g., customers, orders) are created

and tested first. Next, relationships between tables (foreign keys, joins) are added, followed by more complex queries, transactions, and business logic.

# 3.7.5. Use Cases for Bottom-Up Integration:

#### 1. Software Development:

 Bottom-up integration is useful in environments where foundational components (e.g., utility functions, libraries, database access layers) must be developed and tested first. Larger modules or applications can be built on top of these well-tested lower components.

### 2. Database Systems:

 When integrating large database systems, bottom-up integration helps ensure that the base-level entities (tables, indexes, keys) are working correctly before more complex interactions and processes are added (transactions, reporting).

## 3. Embedded Systems:

 In embedded systems, hardware components (e.g., sensors, microcontrollers) are typically developed and tested first. Once the hardware is verified, software layers that interface with the hardware can be progressively integrated.

### 4. Agile and Incremental Development:

 Teams using agile methodologies often employ bottom-up integration as part of their iterative approach, where each iteration adds and integrates more functionality on top of a working base.

# 3.8 The management of Replication

Management of replication in databases refers to the process of ensuring that copies of data are consistently and accurately maintained across multiple locations or systems. Replication is essential for improving availability, fault tolerance, and performance in distributed systems or in scenarios where high availability is critical. Effective replication management ensures data consistency, synchronization, and system reliability, while minimizing latency and preventing data conflicts.

## **3.8.1. Concepts in Replication Management:**

#### 1. Replication Types:

- Synchronous Replication: In synchronous replication, changes to the data are immediately propagated to all replicas, ensuring that all copies of the data are always up-to-date. However, this can lead to higher latency because the write operation must wait for acknowledgment from all replicas.
- Asynchronous Replication: In asynchronous replication, changes are propagated to replicas after the original transaction is complete. This method is faster but can lead to eventual consistency, where replicas may be out of sync for a period of time.
- Near-Synchronous Replication: A compromise between synchronous and asynchronous methods, where changes are propagated to replicas with minimal delay, attempting to balance performance and consistency.

#### 2. Replication Architectures:

- Master-Slave (Primary-Secondary): In this model, one node (the master) is responsible for handling write operations, while read operations can be distributed to slave nodes. Changes are replicated from the master to the slaves. This model is simple but can lead to performance bottlenecks if the master is overwhelmed.
- Master-Master (Multi-Master): In a master-master setup, multiple nodes can handle both read and write operations, and changes are replicated between all nodes. This offers high availability and fault tolerance but requires more complex conflict resolution strategies.
- Peer-to-Peer (P2P): All nodes in the system are treated equally, and replication is bidirectional. Each node can independently accept changes, and data is synchronized across the network. P2P systems are more decentralized but come with increased complexity in maintaining consistency and resolving conflicts.

#### 3. Replication Strategies:

- Full Replication: All data is replicated to all nodes. This ensures high availability and fault tolerance, but the overhead is high in terms of storage and synchronization, especially in large systems.
- Partial Replication: Only a subset of data is replicated to specific nodes. This can optimize storage and performance but adds complexity in deciding what data to replicate where.
- Selective Replication: Specific data (e.g., based on regions, users, or transactions) is replicated selectively to nodes that need access to it. This can be based on demand or importance and reduces unnecessary replication overhead.

#### 4. Consistency Models:

- Strong Consistency: Guarantees that all replicas reflect the same data at any given time. This is typically achieved with synchronous replication, but at the cost of higher latency.
- Eventual Consistency: Ensures that all replicas will eventually converge to the same state, but there may be temporary inconsistencies. This model is used in systems prioritizing availability and performance, such as in asynchronous replication.
- Causal Consistency: This model tracks the causal relationships between operations to ensure that related operations are seen in the correct order across replicas, allowing for some level of consistency without sacrificing availability.

# **3.8.2. Challenges in Managing Replication:**

#### 1. Latency and Performance Overheads:

 Synchronous replication can introduce high latency because each write operation must be propagated to all replicas before the transaction is considered complete. Managing this trade-off between performance and consistency is crucial, especially in systems where low-latency writes are critical.

#### 2. Data Consistency and Conflict Resolution:

 In asynchronous or multi-master replication models, conflicts can arise when changes are made simultaneously to different replicas. Effective conflict detection and resolution mechanisms are needed to prevent data corruption. Strategies include:

- **Timestamp-based resolution**: Using timestamps to determine which change is most recent.
- Application-level resolution: Allowing application logic to resolve conflicts based on the business rules.
- Version vectors: Tracking versions of data across replicas to ensure the correct order of updates.

#### 3. Data Propagation and Network Issues:

 Data must be reliably and efficiently propagated between nodes, often across geographically dispersed locations. Managing network partitions, latency, and bandwidth constraints are essential to ensure timely data replication.

#### 4. Failure Recovery and Fault Tolerance:

 Replication adds redundancy, but managing failure scenarios is complex. In the event of a node failure, replicas must be able to take over, ensuring no data loss. Managing recovery processes, such as ensuring that a failed node is correctly updated before it rejoins the network, is critical.

#### 5. Scalability:

 As the system grows, managing replication becomes increasingly complex, especially with full replication. Optimizing replication strategies (e.g., selective or partial replication) and employing scalable storage and network solutions is essential to handle increasing data loads.

# 3.9 Business Intelligence

Business Intelligence (BI) refers to the processes, tools, technologies, and practices used to collect, analyse, and present business data to help organizations make informed decisions. It transforms raw data into actionable insights, providing a comprehensive view of an organization's operations, market, customers, and performance. The goal of BI is to enable better decision-making by presenting historical, current, and predictive views of business operations.

## **3.9.1. Components of Business Intelligence:**

#### 1. Data Collection and Integration:

- BI systems collect data from a variety of sources, including internal systems (e.g., databases, CRM, ERP), external data (e.g., market data, customer demographics), and sometimes real-time sources (e.g., IoT, streaming data).
- **ETL (Extract, Transform, Load)**: This is the process by which data is gathered, transformed into a format suitable for analysis, and loaded into a data warehouse or other repository.

#### 2. Data Warehousing:

- A data warehouse is a centralized repository that stores large volumes of data collected from various sources. It supports historical analysis, trend identification, and comparison over time.
- The data in warehouses are typically structured and organized for efficient querying and reporting.

#### 3. Data Analysis:

- OLAP (Online Analytical Processing): This technology is used for multi-dimensional analysis of data, allowing users to slice and dice data to identify trends, correlations, and insights.
- Data Mining: Advanced techniques, including machine learning algorithms, are used to discover patterns and relationships within large datasets that might not be immediately apparent through traditional analysis.
- **Statistical Analysis**: Tools and methods for advanced quantitative analysis, forecasting, and trend prediction.

### 4. Data Visualization:

- Data visualization tools help convert complex data into understandable formats such as dashboards, graphs, and charts. These visual tools allow stakeholders to quickly grasp insights and make data-driven decisions.
- Dashboards: BI dashboards aggregate key performance indicators (KPIs) and other metrics in a visual format, providing a quick overview of business performance.

### 5. Reporting:

- BI systems generate automated reports that provide insights into different aspects of the business. These reports can be scheduled or created on demand, and they help stakeholders understand performance, customer behavior, and operational efficiency.
- Reports can be tailored to specific audiences, such as executive summaries for management or detailed reports for operational teams.

### 3.9.2. Features of Business Intelligence Systems:

### 1. Self-Service BI:

- Self-service BI allows business users, without needing IT involvement, to access, analyse, and visualize data. It empowers non-technical users to build reports and dashboards using drag-and-drop interfaces.
- **Example**: Tools like Power BI or Tableau allow users to create their own visualizations without needing programming skills.

### 2. Real-Time BI:

- Real-time BI refers to the ability to analyse and act on data as it is being generated. This is especially useful for businesses where immediate action is required, such as monitoring supply chain activities or customer behaviour in e-commerce.
- **Example**: A company tracking its website performance in real-time to adjust marketing campaigns dynamically.

### 3. Predictive Analytics:

- Predictive analytics uses historical data to make forecasts about future trends, customer behaviour, or business outcomes. This can involve statistical modelling, machine learning, or AI.
- **Example**: A retail company using predictive models to forecast demand for products during the holiday season.

### 4. Mobile BI:

 Mobile BI enables users to access dashboards, reports, and real-time data on mobile devices. It provides decision-makers with the flexibility to stay connected and informed while on the go.

### 3.10 Data Warehousing

Data warehousing is a technology and process used for collecting, storing, and managing large volumes of data from different sources in a centralized repository. It enables organizations to consolidate their data for analysis and reporting, supporting better decision-making and strategic planning.

### 3.10.1. Concepts in Data Warehousing:

### 1. Data Warehouse (DW):

- A data warehouse is a large, centralized repository designed to store and manage data from various sources. It supports complex queries, reporting, and data analysis.
- Architecture: A typical data warehouse architecture includes data sources, ETL processes, the data warehouse itself, and presentation layers for reporting and analysis.

### 2. Data Integration:

- ETL (Extract, Transform, Load): The ETL process involves extracting data from source systems, transforming it into a suitable format, and loading it into the data warehouse. This process ensures that the data is clean, consistent, and structured for analysis.
- Data Cleansing: Data cleansing involves identifying and correcting errors or inconsistencies in the data before it is loaded into the data warehouse.

### 3. Data Modelling:

- Star Schema: A data modelling technique where data is organized into fact tables (containing measurable metrics) and dimension tables (containing descriptive attributes). This schema simplifies querying and reporting.
- Snowflake Schema: An extension of the star schema where dimension tables are normalized, breaking them down into multiple related tables. This schema reduces data redundancy but can be more complex to query.
- **Fact Tables**: Tables in the data warehouse that store quantitative data, such as sales figures or transaction amounts.

• **Dimension Tables**: Tables that store descriptive data related to the facts, such as customer names, product categories, or time periods.

#### 4. Data Storage:

- Data Marts: Subsets of the data warehouse designed for specific business functions or departments. Data marts are used to provide focused access to relevant data.
- Data Lakes: Large storage repositories that hold raw, unstructured, or semi-structured data. Data lakes complement data warehouses by storing data in its native format and are often used for big data analytics.

### 5. Data Retrieval and Analysis:

- OLAP (Online Analytical Processing): A technology that enables users to perform multidimensional analysis of data stored in the data warehouse. OLAP supports complex queries and allows users to drill down into data.
- Data Mining: The process of discovering patterns, correlations, and insights from large datasets using statistical, mathematical, and machine learning techniques.

### 6. Business Intelligence (BI) Integration:

 Data warehouses are often integrated with BI tools to generate reports, dashboards, and visualizations. BI tools use the data stored in the warehouse to provide insights into business performance and trends.

### **3.10.2. Data Warehouse Architecture:**

#### 1. Data Sources:

- Operational Databases: Systems that handle day-to-day transactions (e.g., CRM, ERP).
- **External Data Sources**: Data from external systems or third-party providers (e.g., market data, social media).
- Flat Files: Data stored in simple file formats like CSV or Excel.

#### 2. ETL Processes:

• **Extract**: Gathering data from various sources.

- **Transform**: Cleaning, aggregating, and converting data into a standardized format.
- **Load**: Inserting the transformed data into the data warehouse.

#### 3. Data Warehouse:

- **Staging Area**: A temporary storage area where raw data is initially loaded and processed before being moved to the data warehouse.
- **Data Warehouse Core**: The central repository where processed data is stored in a structured format for querying and analysis.

#### 4. Presentation Layer:

- BI Tools: Tools that provide interfaces for querying, reporting, and visualizing data (e.g., Power BI, Tableau).
- User Interfaces: Dashboards, reports, and other interfaces that allow users to interact with the data and gain insights.

### 3.10.3. Benefits of Data Warehousing:

### 1. Centralized Data Repository:

• A data warehouse consolidates data from multiple sources into a single location, providing a comprehensive view of the organization's data.

### 2. Improved Data Quality and Consistency:

 ETL processes ensure that data is cleaned, transformed, and standardized before being loaded into the data warehouse, improving its quality and consistency.

### 3. Enhanced Data Analysis and Reporting:

 Data warehousing enables complex querying, multidimensional analysis, and detailed reporting, supporting better decision-making and strategic planning.

### 4. Historical Data Analysis:

 Data warehouses store historical data, allowing organizations to analyze trends, track performance over time, and make data-driven forecasts.

### 5. Performance Optimization:

 Data warehouses are optimized for read operations, allowing for fast query performance and efficient data retrieval, even for large datasets.

### 6. Support for Business Intelligence:

 Data warehouses provide the foundation for BI tools and applications, enabling users to generate insights, create dashboards, and perform in-depth analysis.

### 3.10.4. Challenges in Data Warehousing:

### 1. Data Integration Complexity:

 Integrating data from diverse sources can be complex, requiring careful mapping, transformation, and cleansing to ensure consistency and accuracy.

### 2. Data Quality Issues:

• Ensuring high-quality data is a continuous challenge, as data from different sources may vary in format, completeness, and accuracy.

### 3. Scalability:

 As data volumes grow, maintaining performance and scalability of the data warehouse becomes increasingly challenging. This may require investments in infrastructure and optimization techniques.

### 4. Cost:

 Building and maintaining a data warehouse can be costly, involving expenses for hardware, software, and ongoing operational costs.
 Cloud-based solutions can help mitigate some of these costs.

### 5. Change Management:

 Adapting to changes in data sources, business requirements, and technology can be complex and may require significant adjustments to the data warehouse architecture and processes.

### 6. Data Security and Compliance:

 Protecting sensitive data and ensuring compliance with regulations (e.g., GDPR, HIPAA) is critical. Implementing strong security measures and data governance practices is essential.

### 3.11 Multidimensional model of data

The multidimensional model of data is a way of organizing data to facilitate complex queries and analyses, typically used in data warehousing and OLAP (Online Analytical Processing) systems. This model structures data in a way that allows users to analyse information from multiple perspectives or dimensions, making it easier to perform detailed and sophisticated data analysis.

### **3.11.1. Concepts in the Multidimensional Model:**

### 1. Dimensions:

 Dimensions are perspectives or entities by which data can be categorized and analysed. They represent the "what" aspects of the data and provide context for analysing the metrics.

### 2. Measures:

 Measures are quantitative data or metrics that are analysed across dimensions. They represent the "how much" aspect of the data and are typically numeric values that can be aggregated or analysed.

### 3. Facts:

 A fact is a central data point that contains measures and is associated with various dimensions. It represents the business transactions or events being analysed.

### 4. Fact Tables:

 Fact tables store quantitative data (measures) and are linked to dimension tables. They are central to the multidimensional model and are often large in size due to the volume of data they store.

### 5. Dimension Tables:

Dimension tables store descriptive attributes related to the dimensions.
 They provide context and additional information about the dimensions used in fact tables.

### 6. Star Schema:

 The star schema is a common multidimensional model where a central fact table is connected to multiple dimension tables. It is called a "star" because the schema resembles a star shape with the fact table at the center and dimension tables radiating outwards.

### 7. Snowflake Schema:

 The snowflake schema is a variation of the star schema where dimension tables are normalized into multiple related tables. This results in a more complex structure but reduces data redundancy.

### 8. Cube:

 A multidimensional cube (or OLAP cube) is a data structure that organizes data along multiple dimensions, allowing for efficient querying and analysis. Cubes are used to perform multidimensional analysis and enable users to "slice and dice" data.

### 9. Slicing and Dicing:

- Slicing: Extracting a specific subset of the data cube, usually by selecting a single dimension value. For example, analyzing sales data for a specific region.
- Dicing: Extracting a subcube by selecting specific values from multiple dimensions. For example, analysing sales data for specific regions and time periods.

### 10. Drill Down and Roll Up:

- Drill Down: Navigating from summary data to more detailed data. For example, drilling down from annual sales figures to monthly sales figures.
- Roll Up: Aggregating detailed data into summary data. For example, rolling up monthly sales figures to annual sales figures.

### 11. Pivoting:

 Reorganizing data to view it from different perspectives. For example, pivoting a sales report to view sales by product category instead of by region.

### **3.11.2. Example of a Multidimensional Model:**

Scenario: A retail company wants to analyse sales data.

### 1. Fact Table: Sales\_Fact

- Measures: Sales Revenue, Quantity Sold, Profit
- o **Dimensions**: Date, Product, Store, Customer

### 2. Dimension Tables:

- Date Dimension: Contains attributes such as Date, Month, Quarter, Year.
- Product Dimension: Contains attributes such as Product ID, Product Name, Category, Subcategory.

- Store Dimension: Contains attributes such as Store ID, Store Name, Location.
- Customer Dimension: Contains attributes such as Customer ID, Name, Age, Gender.

### 3. Star Schema:

• The Sales\_Fact table is linked to the Date, Product, Store, and Customer dimension tables.

### **Example Queries:**

- Total sales revenue for a specific product category in a particular year.
- Monthly sales trends for a specific region.
- Comparison of sales performance across different stores.

### 3.12 Standard Reporting Tools

Standard reporting tools are software applications designed to create, manage, and distribute reports based on data from various sources. These tools help organizations transform raw data into meaningful insights and facilitate decision-making by presenting information in a structured and understandable format.

### **3.12.1. Features of Standard Reporting Tools:**

### 1. Data Integration:

- Connectivity: Ability to connect to multiple data sources, such as databases, spreadsheets, cloud services, and ERP systems.
- ETL Capabilities: Some tools offer ETL (Extract, Transform, Load) functionality to prepare data for reporting.

### 2. Report Design and Customization:

- Drag-and-Drop Interface: User-friendly interfaces that allow users to design reports by dragging and dropping elements.
- **Templates**: Predefined templates for common report types to simplify report creation.
- **Customization**: Ability to customize reports with charts, tables, graphs, and other visual elements.

### 3. Data Visualization:

- Charts and Graphs: Support for various visualizations, including bar charts, line graphs, pie charts, heat maps, and scatter plots.
- Interactive Dashboards: Creation of interactive dashboards that provide a real-time view of key metrics and performance indicators.

### 4. Reporting and Distribution:

- Automated Scheduling: Ability to schedule reports for automatic generation and distribution at specified intervals (e.g., daily, weekly, monthly).
- Formats: Support for multiple output formats, such as PDF, Excel, CSV, and HTML.
- Distribution: Options for distributing reports via email, web portals, or integration with other systems.

### 5. Ad-Hoc Reporting:

- Self-Service: Allows users to create ad-hoc reports on demand without relying on IT or technical staff.
- Query Building: Tools for building custom queries and reports based on user-specific needs.

### 6. Data Analysis:

- Drill-Down Capabilities: Ability to drill down into data for more detailed analysis and insights.
- **Filtering and Sorting**: Options to filter and sort data within reports to focus on specific subsets.

### 7. Security and Access Control:

- User Permissions: Management of user access to reports and data based on roles and permissions.
- Data Security: Ensuring that sensitive data is protected and only accessible to authorized users.

### 8. Integration with BI Tools:

 Compatibility: Integration with broader Business Intelligence (BI) tools and platforms for enhanced analysis and reporting.

### **3.12.2. Popular Standard Reporting Tools:**

### 1. Microsoft Power BI:

- **Overview**: A leading BI and reporting tool known for its data visualization capabilities and integration with Microsoft products.
- **Features**: Interactive dashboards, data modeling, real-time data updates, and integration with Excel and other data sources.

### 2. Tableau:

- Overview: A powerful data visualization tool that excels in creating interactive and shareable dashboards.
- **Features**: Drag-and-drop interface, rich visualizations, data blending, and advanced analytics.

#### 3. SAP BusinessObjects:

- Overview: A comprehensive suite of reporting and analytics tools designed for large enterprises.
- **Features**: Enterprise reporting, ad-hoc reporting, dashboards, and integration with SAP ERP systems.

#### 4. Qlik Sense:

- Overview: A self-service BI tool that provides interactive data visualization and reporting.
- Features: Associative data model, self-service reporting, data discovery, and collaboration features.

### 5. IBM Cognos Analytics:

- **Overview**: An enterprise reporting and analytics tool offering a range of capabilities for data analysis and reporting.
- **Features**: Report creation, data exploration, AI-driven insights, and integration with various data sources.

#### 6. Looker:

- Overview: A modern BI tool that provides real-time data exploration and reporting capabilities.
- Features: Customizable dashboards, real-time analytics, and integration with cloud data warehouses.

### 7. Oracle Analytics Cloud:

- Overview: A cloud-based analytics and reporting platform with a range of BI and data visualization features.
- Features: Advanced analytics, machine learning integration, and selfservice reporting.

#### 8. MicroStrategy:

- Overview: An enterprise-grade analytics platform that offers robust reporting and data visualization capabilities.
- **Features**: Interactive dashboards, advanced analytics, mobile reporting, and integration with various data sources.

### 3.13. Online Analytical Processing OLAP

Online Analytical Processing (OLAP) is a category of data processing that allows for the rapid analysis of data stored in a database, typically for the purposes of business intelligence and decision-making. OLAP systems are designed to help users interactively analyze multidimensional data from multiple perspectives, making them an essential tool for complex querying and reporting.

### 3.13.1. Concepts in OLAP:

### 1. Multidimensional Data Model:

OLAP uses a multidimensional data model where data is organized into dimensions and measures. Dimensions are the different perspectives or entities by which data can be analyzed (e.g., time, location, product), and measures are the quantitative data (e.g., sales revenue, profit) that are analyzed across these dimensions.

### 2. OLAP Cubes:

- Cubes: Data is stored in multidimensional structures called "cubes." An OLAP cube organizes data into a multi-dimensional array, allowing users to slice and dice the data for various analyses.
- Slicing: Extracting a specific subset of the cube by selecting one dimension value (e.g., sales data for a specific year).
- **Dicing**: Extracting a subcube by selecting specific values from multiple dimensions (e.g., sales data for specific years, products, and regions).

### 3. Drill Down and Roll Up:

- Drill Down: Allows users to navigate from summary data to more detailed data (e.g., from annual sales to monthly sales).
- Roll Up: Aggregates detailed data into summary data (e.g., from monthly sales to annual sales).

### 4. Pivoting:

Pivoting: Reorganizing data to view it from different perspectives (e.g., changing the focus from sales by product to sales by region).

### 5. Aggregation:

 OLAP systems support the aggregation of data across different dimensions, providing summary statistics at various levels of granularity.

### 6. OLAP Operations:

- **Slice**: Extracting a subset of the cube based on a single dimension.
- Dice: Creating a subcube by selecting specific values from multiple dimensions.
- Roll-Up: Aggregating data along a dimension (e.g., summarizing data from daily to monthly).
- Drill-Down: Detailed exploration of data (e.g., moving from yearly to quarterly data).

### 3.13.2. Types of OLAP Systems:

### 1. ROLAP (Relational OLAP):

 Overview: Uses relational databases to store data and performs OLAP operations through SQL queries.

### 2. MOLAP (Multidimensional OLAP):

 Overview: Uses multidimensional database systems to store preaggregated data in OLAP cubes.

### 3. HOLAP (Hybrid OLAP):

 Overview: Combines aspects of both ROLAP and MOLAP. Stores detailed data in relational databases (ROLAP) and aggregated data in OLAP cubes (MOLAP).

### 3.14 Relational Schema for a data warehouse

A relational schema for a data warehouse provides a structured way to organize and manage data within a data warehouse environment. Unlike transactional databases, which are optimized for day-to-day operations, data warehouses are designed for complex queries and analyses, often involving large volumes of historical data. The relational schema for a data warehouse typically involves a combination of fact tables, dimension tables, and sometimes staging tables.

# **3.14.1. Components of a Relational Schema for a Data Warehouse:**

#### 1. Fact Tables:

- Definition: Central tables in a data warehouse schema that store quantitative data (measures) and are associated with various dimensions. Fact tables typically represent business processes or transactions.
- **Structure**: Contains foreign keys linking to dimension tables and numeric measures (e.g., sales revenue, quantity sold).

#### 2. Dimension Tables:

- Definition: Tables that store descriptive attributes related to the dimensions by which fact data is analyzed. Dimension tables provide context to the measures stored in fact tables.
- **Structure**: Typically contains a primary key and descriptive attributes.

### 3. Staging Tables (Optional):

- Definition: Intermediate tables used for ETL (Extract, Transform, Load) processes where raw data is temporarily stored and cleaned before being loaded into the data warehouse schema.
- **Structure**: Raw data from source systems, typically without extensive transformation.

### 4. Data Mart Tables (Optional):

- Definition: Specialized subsets of the data warehouse that focus on specific business areas or departments. Data marts can be organized into fact and dimension tables similar to the main data warehouse schema.
- Structure: Tailored to specific analytical needs or business functions.

#### **UNIT SUMMARY**

This chapter has provided an overview of the key 'techniques' that are used to provide business intelligence including data warehousing, data mining and online analytical processing (OLAP). The multidimensional data model and its representation in a relational database were also introduced.

#### Let us sum up

ACID (Atomicity, Consistency, Isolation, Durability): A set of properties that guarantee reliable transaction processing in distributed databases. These principles ensure that transactions are processed correctly even in a distributed environment.

Consistency Model: The set of rules that a distributed database system follows to ensure that all nodes in the system reflect the same data state. Common models include strong consistency and eventual consistency.

Data Replication: The process of copying data from one database server to others in a distributed system to ensure redundancy, availability, and fault tolerance.

### SELF ASSESMENT QUESTIONS

- 1) What are the advantages and disadvantages of using application software packages?
- 2) How do application software packages impact data management practices?
- 3) What is the rationale behind distributing data across different locations?
- 4) Describe the characteristics of an ideal distributed database system.
- 5) Explain the processes of top-down fragmentation and partitioning in distributed databases.
- 6) What is bottom-up integration, and how is it used in distributed databases?
- 7) Discuss the challenges and strategies for managing data replication.
- 8) What is a data warehouse, and how does it support business intelligence?
- 9) Explain the multidimensional model of data used in data warehousing.
- 10) What are the standard reporting tools used in business intelligence?
- 11) How does Online Analytical Processing (OLAP) work?

12) Describe the relational schema typically used in a data warehouse.

### **Suggested Readings**

1."Distributed Database Systems", Author: M. Tamer Özsu, Patrick Valduriez

2."Principles of Distributed Database Systems", Author: Philip A. Bernstein, Eric Newcomer

3."The Data Warehouse Toolkit: The Definitive Guide to Dimensional Modeling", Authors: Ralph Kimball, Margy Ross

### Glossary

**Distributed Database**: A database that is spread across multiple locations or systems, allowing data to be stored and accessed from different physical sites but managed as a single database.

**Fault Tolerance:** The capability of a distributed database system to continue functioning correctly even if one or more of its components fail.

**Horizontal Scaling:** The process of adding more machines or nodes to a distributed database system to handle increased load or traffic.

**Master-Slave Replication:** A replication model where one node (the master) handles write operations and propagates changes to other nodes (slaves) which handle read operations.

**Partitioning (Sharding):** Dividing a database into smaller, manageable pieces called partitions or shards, each of which can be hosted on a different server in a distributed system.

**Query Routing:** The process of directing queries to the appropriate node or partition in a distributed database system based on where the relevant data resides.

**Synchronization:** The process of ensuring that distributed database nodes have consistent data. This can involve mechanisms like two-phase commit or distributed locking.

**Replication Lag:** The delay between the time when data is written to the master node and when it becomes visible on the replica nodes.

**CAP Theorem (Consistency, Availability, and Partition Tolerance):** A principle that states a distributed database system can only guarantee two out of three properties at the same time: consistency, availability, and partition tolerance.

#### **Business Intelligence (BI) Glossary**

**Business Intelligence (BI):** A set of technologies, processes, and tools used to collect, analyze, and present business data to support decision-making and strategic planning.

**Analytics:** The process of examining data to draw conclusions about information. This can include descriptive analytics (past data), predictive analytics (future predictions), and prescriptive analytics (recommendations for actions).

**Dashboard:** A visual representation of key performance indicators (KPIs) and metrics, providing an overview of business performance and trends.

**Data Mining:** The process of discovering patterns, correlations, and insights from large datasets using statistical and computational techniques.

**Data Warehousing:** The practice of collecting, storing, and managing large volumes of data from various sources in a central repository to facilitate reporting and analysis.

**ETL (Extract, Transform, Load):** A process in data warehousing where data is extracted from source systems, transformed into a suitable format, and then loaded into a data warehouse for analysis.

**Key Performance Indicators (KPIs):** Metrics used to evaluate the performance and success of an organization or specific business activities. KPIs help track progress toward business goals.

**OLAP (Online Analytical Processing):** A category of software technology that allows users to interactively analyse multidimensional data from multiple perspectives. OLAP systems are used for complex queries and reporting.

**Reporting:** The process of generating and delivering structured data presentations to support business decision-making. This can include standard reports, ad hoc reports, and interactive reports.

**Data Visualization:** The graphical representation of data to help users understand complex information and trends. This can include charts, graphs, and maps.

**Data Lake:** A centralized repository that stores raw and unstructured data from various sources in its native format until it is needed for analysis.

**Data Mart:** A subset of a data warehouse that focuses on a specific business area or department, providing tailored data and analytics for that segment.

**Predictive Analytics:** Techniques used to analyse current and historical data to make predictions about future events or trends.

**Data Quality:** The measure of data's accuracy, completeness, consistency, and reliability. High data quality is essential for effective BI and decision-making.

**Self-Service BI:** Tools and platforms that allow business users to access and analyse data independently without relying on IT support or data specialists.

**Data Governance:** The framework and policies for managing data quality, security, and access within an organization to ensure data is reliable and used properly.

### Check your progress

1. What is the primary objective of data integrity in database application software?

- A) To ensure data is stored securely
- B) To maintain the accuracy and consistency of data
- C) To provide a user-friendly interface
- D) To integrate data from various sources

Answer: B) To maintain the accuracy and consistency of data

2. Which functionality ensures that only authorized users can access or modify certain data?

- A) Data Backup
- B) Data Integrity
- C) Data Security and Access Control
- D) Data Analysis

Answer: C) Data Security and Access Control

- 3. What is the purpose of data backup and recovery in a database application?
  - A) To analyse data and generate reports
  - B) To protect data from loss and facilitate restoration
  - C) To manage data consistency and validation
  - D) To optimize query performance
  - Answer: B) To protect data from loss and facilitate restoration

4. Which feature of database application software helps in improving query performance?

- A) Data Integration
- B) Data Analysis and Reporting
- C) Performance Optimization

D) User Interface

Answer: C) Performance Optimization

- 5. What does the term 'data normalization' refer to in database management?
  - A) Ensuring data is encrypted
  - B) Organizing data to reduce redundancy and improve integrity
  - C) Providing a user-friendly interface for data entry
  - D) Integrating data from multiple sources
  - Answer: B) Organizing data to reduce redundancy and improve integrity

6. Which objective focuses on providing tools for users to analyse data and generate meaningful reports?

- A) Data Management
- B) Data Integration
- C) Data Analysis and Reporting
- D) Data Security
- Answer: C) Data Analysis and Reporting
- 7. What is the primary goal of a user-friendly interface in a database application?
  - A) To enhance data backup procedures
  - B) To allow users to interact with the database easily
  - C) To ensure data is integrated with other systems
  - D) To manage data security and access controls
  - Answer: B) To allow users to interact with the database easily
- 8. In database application software, what does scalability refer to?
  - A) The ability to perform data encryption
  - B) The capacity to handle increasing amounts of data and users
  - C) The process of data backup and recovery
  - D) The integration of data from various sources
  - Answer: B) The capacity to handle increasing amounts of data and users
- 9. Which component of database software ensures that data is processed reliably and maintains consistency across transactions?
  - A) Transaction Management
  - B) Data Integration
  - C) Data Backup
  - D) Performance Optimization
  - Answer: A) Transaction Management

#### 10. What does data integration in a database application aim to achieve?

- A) To provide a unified view of data from multiple sources
- B) To improve data entry interfaces
- C) To secure data against unauthorized access
- D) To optimize query performance

Answer: A) To provide a unified view of data from multiple sources

### **Open source e-content link**

https://www.astera.com/type/blog/database-management-software/ https://www.smartsight.in/technology/5-most-popular-database-managementsoftwares/

### UNIT – IV

### **Objectives**

The objectives of Customer Relationship Management (CRM) encompass a range of goals aimed at enhancing customer interactions, improving business processes, and driving growth. Here are the primary objectives of CRM:

### **1. Improving Customer Relationships**

**Personalization:** Tailor interactions and communications based on customer preferences and behaviours to foster stronger relationships.

**Customer Engagement:** Enhance engagement through consistent and meaningful interactions across various channels.

### 2. Enhancing Customer Satisfaction

**Responsive Service:** Provide timely and effective customer service by tracking customer inquiries and feedback.

**Feedback Utilization:** Use customer feedback to improve products, services, and overall customer experience.

### 3. Streamlining Business Processes

Automation: Automate repetitive tasks in sales, marketing, and customer service to improve efficiency and reduce manual errors.

**Workflow Optimization:** Streamline processes to ensure that customer interactions are handled smoothly and efficiently.

### 4. Data Management and Analysis

**Centralized Data:** Maintain a unified database of customer information to ensure all departments have access to the same data.

**Analytics and Insights:** Analyse customer data to gain insights into behaviours, preferences, and trends that inform business strategies.

### 5. Driving Sales Growth

**Lead Management:** Effectively manage leads and opportunities through the sales pipeline to increase conversion rates.

**Cross-Selling and Upselling:** Identify opportunities for cross-selling and upselling based on customer purchasing patterns and preferences.

### 6. Increasing Customer Retention

**Churn Reduction:** Implement strategies to identify at-risk customers and proactively address their concerns to reduce churn rates.

**Loyalty Programs:** Develop loyalty programs that reward repeat customers, encouraging long-term relationships.

### 7. Facilitating Collaboration across Teams

**Cross-Departmental Communication:** Enhance collaboration between sales, marketing, and customer service teams to ensure a unified approach to customer management.

**Shared Goals:** Align team objectives around customer satisfaction and retention to foster teamwork.

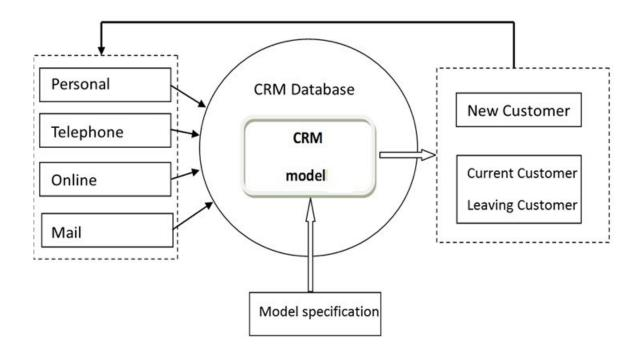
### 8. Supporting Strategic Decision-Making

**Informed Decisions:** Leverage data insights to inform strategic business decisions related to marketing, sales, and customer service.

**Performance Measurement:** Track key performance indicators (KPIs) to evaluate the effectiveness of CRM initiatives and make necessary adjustments.

### 4.1 CRM: Three Main Pillars of CRM

The three main pillars of Customer Relationship Management (CRM) form the foundation for effectively managing customer relationships, driving growth, and enhancing customer satisfaction. These pillars are:



### 4.1.1. Operational CRM

Focus: Automating and streamlining customer-facing business processes.

**Purpose**: Improves efficiency and productivity in marketing, sales, and customer service interactions.

#### Key Components:

- Sales Automation: Helps manage the sales pipeline, track deals, and automate repetitive tasks like follow-up emails and scheduling.
- Marketing Automation: Streamlines marketing efforts by automating campaigns, lead nurturing, and tracking the effectiveness of marketing initiatives.
- **Service Automation**: Enhances customer service by managing support tickets, tracking customer inquiries, and ensuring quick response times.
- **Example Tools**: Salesforce Sales Cloud, HubSpot CRM, Zoho CRM.

### Benefits:

- Reduces manual work.
- Improves internal workflows.
- Enhances customer satisfaction through efficient service.

### 4.1.2. Analytical CRM

- **Focus**: Analysing customer data to improve decision-making and gain deeper insights into customer behaviours.
- **Purpose**: Leverages customer data for better targeting, segmentation, and strategy formulation.

### Key Components:

- **Data Mining**: Extracting useful patterns from customer data (e.g., purchase history, browsing behaviour) to understand preferences and predict future actions.
- Customer Segmentation: Dividing customers into distinct groups based on behavior, demographics, or engagement level to create personalized experiences.
- **Predictive Analytics**: Using data models to forecast customer behavior, such as predicting churn or identifying potential upsell opportunities.
- **Example Tools**: Microsoft Dynamics 365, SAP CRM, Oracle CRM.

### Benefits:

- Helps businesses make data-driven decisions.
- Improves customer retention and loyalty through personalized strategies.
- Identifies high-value customers and opportunities for growth.

### 4.1.3. Collaborative CRM

- **Focus**: Facilitating communication and information sharing between different departments (sales, marketing, customer service) and with customers.
- **Purpose**: Ensures that all teams have access to the same customer data to create a unified experience.

### Key Components:

- **Customer Interaction Management**: Tracks every interaction a customer has with the company across channels (email, phone, and social media).
- Cross-Department Collaboration: Enables marketing, sales, and customer support teams to share customer data and work together on customer engagement strategies.
- Channel Management: Ensures that customers can interact with the business through their preferred channels, whether it be online chat, social media, or email.
- **Example Tools**: Zendesk, Freshdesk, Microsoft Teams integrated with CRM systems.

### **Benefits:**

- Promotes a seamless customer experience across departments.
- Enhances teamwork and reduces silos within the organization.
- Improves customer satisfaction by ensuring consistent communication and service.

### 4.1.4 Integration of the Three Pillars

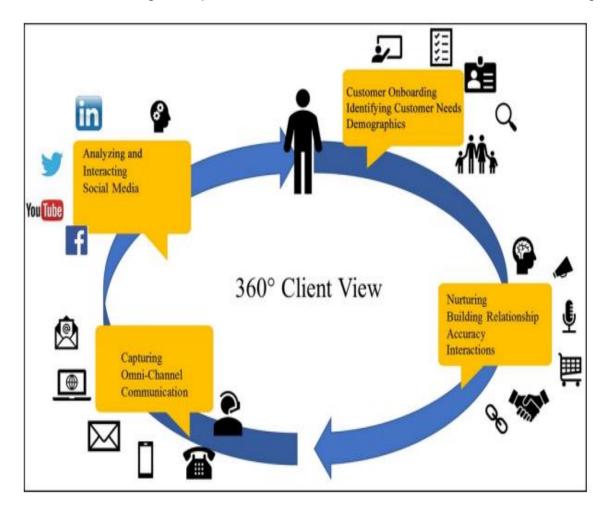
For a successful CRM strategy, it's crucial to integrate all three pillars:

- **Operational CRM** provides the efficiency and structure for daily interactions.
- Analytical CRM ensures decisions are based on data and customer insights.
- Collaborative CRM breaks down internal barriers to create a unified customer experience.

When combined, these pillars enable businesses to nurture strong, long-term relationships with their customers while optimizing internal processes and improving customer engagement.

## 4.2. Getting to Know Your Customer: 360-Degree Client View

A 360-degree client view refers to the comprehensive collection and integration of customer data from all touch points, interactions, and communication channels to create a holistic understanding of each customer. This view allows businesses to see the full spectrum of a customer's journey, preferences, needs, and behaviours, enabling more personalized interactions and informed decision-making.



### 4.2.1. Components of a 360-Degree Client View

### 1. Unified Data Across Touch points

• Sales Data: Information on purchases, deals, and account history.

- **Marketing Data**: Customer engagement with campaigns, email opens, website activity, and social media interactions.
- **Customer Support Data**: Inquiries, tickets, service history, and feedback from support interactions.
- **Billing and Financial Data**: Payment history, subscriptions, and outstanding invoices.
- **Product Usage Data**: Insights into how customers use products or services (especially in SaaS or tech companies).

#### 2. Behavioural Data

- Website Analytics: Tracking customers' website behaviour (e.g., pages viewed, time spent, and actions taken).
- Engagement History: Records of interactions via email, phone calls, social media, and in-person meetings.
- **Buying Patterns**: Recurring purchases, seasonal behaviour, or patterns in subscription usage.

### 3. Demographic and Psychographic Data

- **Personal Information**: Age, gender, location, job title, company, and other basic demographics.
- Interests and Preferences: Preferences gathered from surveys, social media, and past behaviours, offering insight into what a customer values.

#### 4. Sentiment and Feedback

- **Customer Satisfaction**: Data from customer satisfaction (CSAT) surveys, Net Promoter Score (NPS), and product reviews.
- **Social Listening**: Feedback and sentiment from social media mentions, comments, or forums.

### 4.2.2. Benefits of a 360-Degree Client View

#### 1. Personalized Customer Experience

• With a full understanding of the customer's history and preferences, businesses can deliver highly personalized messages, product recommendations, and offers.

• Personalization increases customer satisfaction and loyalty, as customers feel that their individual needs are being recognized.

### 2. Improved Customer Retention and Loyalty

- Tracking customer behaviour allows businesses to proactively address issues or concerns, reducing churn rates.
- Data on customer preferences and history enables businesses to send timely and relevant communications that keep customers engaged.

### 3. Enhanced Cross-Selling and Upselling Opportunities

- The 360-degree view helps identify cross-sell and upsell opportunities by analysing the products or services a customer has already purchased.
- By understanding customer needs, businesses can recommend complementary products or services at the right time.

### 4. Streamlined Customer Support

- When customer support teams have access to a complete customer profile, they can provide faster and more accurate responses to inquiries.
- A full history of interactions and issues allows agents to address recurring problems more effectively.

### 5. Informed Sales and Marketing Decisions

- Sales teams can tailor their pitches and follow-ups based on the customer's unique history, needs, and preferences.
- Marketing can create more targeted campaigns by segmenting customers based on behaviour, preferences, or demographics, leading to higher conversion rates.

### 6. Better Collaboration Across Teams

- A 360-degree view ensures that all teams—sales, marketing, and customer service, finance—have access to the same customer data.
- This reduces silos and ensures consistency in communication and customer engagement across departments.

### 4.2.3. Steps to Building a 360-Degree Client View

### 1. Centralize Customer Data in a CRM Platform

• Use a CRM platform that integrates data from different sources (e.g., sales, marketing, and customer service) into a single, unified system.

 Popular platforms like Salesforce, HubSpot, or Microsoft Dynamics allow businesses to capture and organize customer data from multiple touch points.

### 2. Integrate Tools and Systems

- Connect your CRM to other key tools such as marketing automation systems, e-commerce platforms, social media monitoring, and customer support software to ensure all data flows into a central location.
- APIs and integrations help merge data from different platforms to create a unified customer profile.

### 3. Use AI and Analytics

- Leverage AI and machine learning tools to analyse customer data, identify patterns, and predict customer behaviours or needs.
- Tools like Salesforce Einstein or HubSpot's AI features can enhance the accuracy of customer insights, enabling businesses to offer more relevant experiences.

### 4. Prioritize Data Quality

- Ensure data accuracy by regularly cleaning and updating customer profiles to remove duplicates, outdated information, or errors.
- Implement data governance policies to maintain the quality and reliability of your customer data.

### 5. Leverage Customer Feedback

- Actively collect customer feedback through surveys, reviews, and social media monitoring to gain deeper insights into customer sentiment and satisfaction.
- Use feedback loops to improve products, services, and customer engagement strategies.

### 6. Customer Journey Mapping

 Map out each customer's journey across various touchpoints (e.g., marketing interactions, sales processes, service interactions) to understand their path from awareness to purchase and post-sale engagement. • Journey mapping helps identify potential pain points and areas for improvement in the customer experience.

### 4.2.4. Challenges of Implementing a 360-Degree Client View

### 1. Data Silos

- Data stored in different departments or systems can lead to incomplete customer profiles.
- Integrating data sources and breaking down silos is essential for a complete view.

### 2. Data Privacy and Compliance

- Collecting and storing customer data must comply with regulations like GDPR or CCPA. Ensure transparency in how data is used and offer customers control over their personal information.
- Implement security measures to protect sensitive customer data.

### 3. Complexity of Data Integration

- Bringing together data from different tools and systems can be complex and time-consuming, especially if those systems are not easily compatible.
- Choose CRM platforms and tools that offer seamless integration capabilities to overcome these challenges.

# 4.3. Utilizing Artificial Intelligence and Machine

### Learning in Your CRM Strategy

Utilizing Artificial Intelligence (AI) and Machine Learning (ML) in Your CRM Strategy can transform how businesses engage with customers, improve operational efficiency, and enhance decision-making. By integrating AI and ML into your CRM, you can leverage customer data to deliver personalized experiences, forecast future behaviours, and optimize sales and service processes.

### 4.3.1. Benefits of AI and ML in CRM

### 1. Personalization at Scale

 Al and ML analyse customer data (demographics, behaviour, preferences) to deliver personalized recommendations, product suggestions, and tailored communications. • Real-time personalization can adjust marketing messages, emails, or product offerings dynamically based on customer behavior.

### 2. Predictive Analytics

- Machine learning algorithms analyse historical data to predict future customer behaviour, such as likelihood to churn, lifetime value, or propensity to purchase.
- Predictive insights help businesses make data-driven decisions on resource allocation, sales strategies, and marketing campaigns.

### 3. Sales Forecasting

- Al-driven forecasting tools predict future sales trends, helping businesses set realistic targets and optimize their pipeline management.
- Sales teams can prioritize high-value leads based on predictive scoring, which assesses the likelihood of closing deals.

### 4. Automated Lead Scoring

- Al evaluates leads based on various criteria (engagement, buying behaviour, demographics) and assigns scores, enabling sales teams to focus on the most promising prospects.
- ML models continuously learn from new data, improving the accuracy of lead scoring over time.

### 5. Chabot's and Virtual Assistants

- Al-powered Chabot's handle routine customer inquiries, provide support, and engage customers on websites, social media, or messaging platforms.
- Virtual assistants like Salesforce Einstein or Microsoft Dynamics' Alpowered assistants help sales teams with scheduling, follow-ups, and task management.

### 6. Customer Sentiment Analysis

- Al-driven sentiment analysis tools scan customer interactions across social media, emails, and support tickets to gauge customer satisfaction and sentiment.
- This insight allows businesses to act on negative feedback or complaints quickly, improving the overall customer experience.

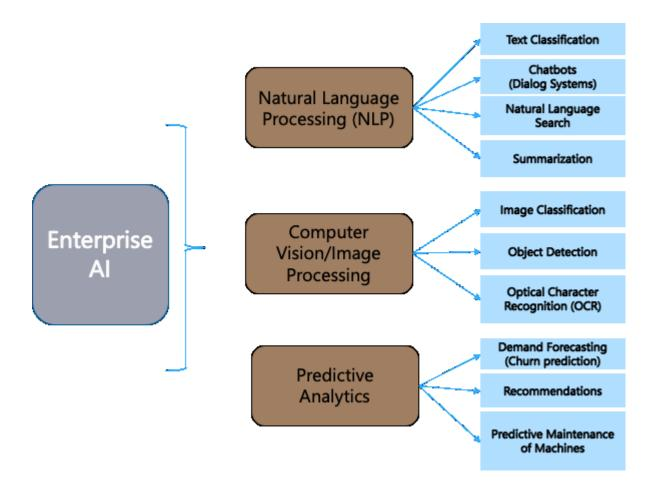
### 7. Enhanced Customer Support

- Al helps automate responses to common customer queries, reducing the workload on human agents and speeding up resolution times.
- Machine learning can route complex customer issues to the right agents based on issue type, history, or customer profile.

### 8. Behavioural Insights and Recommendations

- ML models track customer behaviour across various touch points and provide insights into how customers interact with products or services.
- These insights can inform marketing strategies, product development, and customer retention efforts.

### 4.3.2. AI and ML Use Cases in CRM



### **1. Predictive Lead Nurturing**

- Al analyses customer engagement data to predict which leads are likely to convert and suggests the best actions for sales reps to take.
- Automated workflows can trigger emails, content recommendations, or other actions based on AI's predictions.

### 2. Dynamic Pricing Models

- Al can determine optimal pricing strategies by analysing competitor prices, demand patterns, and customer behaviour.
- Dynamic pricing adjusts in real-time to match market conditions and customer willingness to pay.

### 3. Churn Prediction and Retention

- Machine learning models identify signs of potential customer churn by analysing behaviour such as reduced engagement or declining purchases.
- Al suggests retention strategies, such as special offers or personalized outreach, to reduce churn rates.

### 4. Natural Language Processing (NLP)

- AI systems use NLP to understand and interpret human language, allowing for more sophisticated customer interactions through Chabot's or automated support systems.
- NLP-powered systems can analyse customer feedback or support tickets to identify common issues or sentiment trends.

### 5. Sales Automation

- Al automates routine sales tasks, such as updating CRM data, managing follow-ups, or tracking deal progress, freeing up time for sales teams to focus on high-value activities.
- Virtual assistants can handle appointment scheduling, email responses, and reminders, improving productivity.

### 6. Customer Lifetime Value (CLV) Prediction

 Al analyzes historical purchase data and behavioral patterns to predict the lifetime value of a customer, helping businesses focus on high-value segments. • Personalized loyalty programs or upsell strategies can be developed for customers with high CLV.

### 7. Omni channel Customer Engagement

- Al integrates data from various channels (email, social media, chat, and phone) to provide a seamless customer experience across platforms.
- ML models help predict the best time and channel to engage with a customer, improving engagement rates.

### 4.3.3. AI and ML Tools for CRM

### 1. Salesforce Einstein

- Salesforce Einstein is an AI-powered platform that offers predictive analytics, lead scoring, and sales insights.
- It provides AI-driven recommendations for sales reps, automates routine tasks, and offers Chabot's for customer service.

### 2. HubSpot CRM

- HubSpot's AI features include predictive lead scoring, automated email workflows, and personalized content recommendations.
- HubSpot's AI tools are focused on helping businesses grow through smarter customer engagement and marketing automation.

### 3. Zoho Zia

- Zia is Zoho's AI-powered assistant, which provides insights into customer behavior, sales predictions, and workflow automation.
- Zia helps with lead scoring, email sentiment analysis, and automated customer support responses.

### 4. Microsoft Dynamics Al

- Microsoft Dynamics 365 integrates AI for sales insights, customer service automation, and predictive analytics.
- Al tools in Dynamics help businesses track customer behaviour, predict sales outcomes, and automate marketing tasks.

### 5. IBM Watson

 Watson's AI capabilities are used in CRM to analyze customer data, provide personalized recommendations, and offer advanced sentiment analysis. • Watson's NLP capabilities are ideal for building Chabot's and virtual customer assistants.

### 4.3.4. Challenges in Implementing AI and ML in CRM

### 1. Data Quality and Integration

- AI and ML are only as effective as the quality of the data they analyse. Ensuring clean, accurate, and integrated data across all systems is crucial.
- Businesses often face challenges in merging data from different platforms, such as sales, marketing, and customer service.

### 2. Complexity and Cost

- Al and ML tools can be expensive to implement, especially for smaller businesses.
- The complexity of integrating AI with existing CRM platforms may also require specialized knowledge or support.

### 3. Privacy and Compliance

• Collecting and using customer data for AI-driven CRM strategies must comply with regulations like GDPR and CCPA. Businesses need to be transparent about how they use data and ensure customer privacy.

### 4. Change Management

 Introducing AI and ML into a CRM strategy requires training teams on how to use the new tools and adapting workflows to integrate AI insights effectively.

### 4.3.5. Best Practices for Implementing AI and ML in CRM

#### 1. Start with Specific Use Cases

Rather than trying to implement AI across all areas at once, begin with specific use cases, such as predictive lead scoring or personalized marketing campaigns, and expand as needed.

### 2. Focus on Data Quality

Invest in data cleaning and integration to ensure your AI tools have reliable, comprehensive data to work with. The success of AI initiatives relies heavily on data accuracy.

### 3. Invest in Employee Training

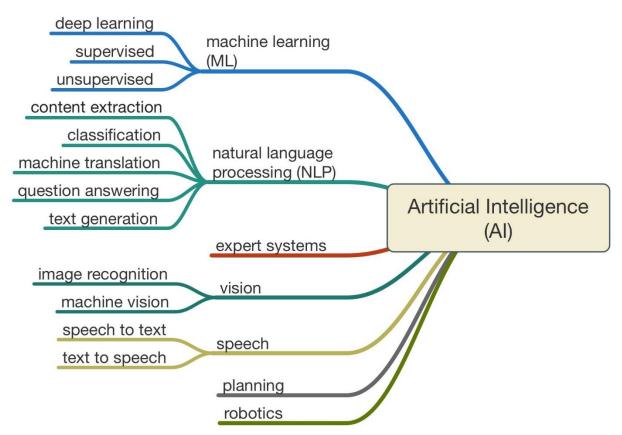
Ensure that your teams understand how to use AI-driven tools and can interpret the insights provided. AI is most effective when combined with human expertise.

#### 4. Monitor and Refine

Continuously monitor the performance of AI and ML tools and refine models as new data becomes available. AI improves over time as it learns from more interactions and outcomes.

### 4.4. Evolution of Al

The evolution of Artificial Intelligence (AI) is a fascinating journey that spans decades of research, innovation, and technological breakthroughs. AI has transformed from a theoretical concept into a practical technology that powers many modern applications, from virtual assistants to autonomous vehicles. Below is an overview of the major stages in the evolution of AI.



### 4.4.1. Early Foundations of AI (Pre-1950s)

 Conceptual Origins: The idea of machines mimicking human intelligence can be traced back to ancient myths and the works of philosophers such as Aristotle, who explored reasoning and logic. Mathematicians and logicians like **Gottfried Wilhelm Leibniz** and **George Boole** laid the groundwork for binary systems, which later became essential for computer science.

• **Turing Machine (1936):** British mathematician **Alan Turing** proposed the concept of a machine that could simulate any computational process, laying the theoretical foundation for AI. His famous 1950 paper, "Computing Machinery and Intelligence," introduced the **Turing Test**, a criterion for determining whether a machine can exhibit intelligent behavior indistinguishable from a human.

### 4.4.2. The Birth of AI (1950s - 1960s)

 The Dartmouth Conference (1956): Al as a field was formally born during this conference, organized by John McCarthy, Marvin Minsky, Claude Shannon, and others. The term "Artificial Intelligence" was coined here, and the goal of creating machines that could "think" was set.

### **Early Al Programs:**

- Logic Theorist (1955): Developed by Allen Newell and Herbert A.
   Simon, this was one of the first AI programs capable of proving mathematical theorems.
- General Problem Solver (1957): Another Newell and Simon project aimed at solving a wide range of problems using symbolic reasoning.

### Symbolic AI and Rule-Based Systems:

Early AI research focused on symbolic AI, where machines used formal logic and rules to simulate reasoning. This approach led to the development of **expert systems**, which used human knowledge to solve specific problems (e.g., medical diagnosis).

### 4.4.3. The "AI Winter" and Challenges (1970s - 1980s)

- Limitations of Early AI: Early AI models faced significant limitations. The field encountered challenges related to processing power, scalability, and the lack of large datasets. Symbolic AI struggled with complex, real-world tasks, such as understanding natural language or visual recognition.
- Al Winter: Due to these limitations and unmet expectations, funding and interest in Al research declined. This period, known as the Al Winter, saw reduced support for Al projects in the 1970s and 1980s.

#### Key Developments in the 1980s:

**Expert Systems**: Despite setbacks, expert systems like **MYCIN** (for medical diagnosis) gained prominence in specific industries. These systems applied human expertise to narrow domains but lacked general intelligence.

### 4.4.4. The Rise of Machine Learning (1990s - 2000s)

**Shift to Machine Learning (ML)**: In the 1990s, AI research shifted focus from symbolic reasoning to **machine learning**, where systems learned from data rather than relying on explicit rules. **Neural networks**, inspired by the human brain, gained traction during this period, thanks to advancements in algorithms and computing power.

#### Key Breakthroughs:

**Deep blue (1997)**: IBM's Deep Blue defeated world chess champion **Garry Kasparov**, marking a significant milestone in AI's ability to tackle complex, strategic problems.

**Support Vector Machines (SVM)**: ML algorithms like SVM became popular in the 1990s, allowing machines to classify and analyze data more efficiently.

Al in Commercial Applications: The rise of e-commerce, search engines, and data analytics drove the adoption of Al technologies in real-world applications, including fraud detection, search algorithms, and recommendation systems (e.g., Amazon and Google).

### 4.4.5. The Deep Learning Revolution (2010s)

### Deep Learning (DL):

The 2010s saw the emergence of deep learning, a subset of machine learning focused on using multi-layered neural networks to process and learn from vast amounts of data. This advancement became feasible due to:

- **Big Data**: The exponential growth of data from digital platforms, social media, and the Internet of Things (IoT).
- Advances in Hardware: Powerful Graphics Processing Units (GPUs) enabled the processing of large datasets in real-time, accelerating the training of deep neural networks.

### Key Innovations:

- AlexNet (2012): A deep convolutional neural network that won the ImageNet competition by a wide margin, demonstrating the power of deep learning in image recognition.
- Natural Language Processing (NLP): The development of NLP models like Word2Vec and Transformer-based architectures (e.g., BERT and GPT) revolutionized the field of language understanding.
- AlphaGo (2016): DeepMind's AlphaGo used deep learning and reinforcement learning to defeat the world champion Go player, showcasing Al's ability to master complex, intuition-based games.

### 4.4.6. Al in Everyday Applications (2020s)

#### Al-Driven Consumer Products:

Al became integral to everyday applications, from **virtual assistants** (e.g., Amazon's Alexa, Apple's Siri) to personalized recommendations on streaming services (e.g., Netflix, Spotify). Al technologies were embedded in smart devices, healthcare diagnostics, financial trading, and autonomous driving.

#### **Generative AI:**

**GPT-3 and DALL-E**: The release of large-scale language models like **GPT-3** demonstrated AI's ability to generate human-like text, write code, and answer questions with remarkable accuracy. Similarly, **DALL-E** could generate images based on textual descriptions, further expanding AI's creative potential.

#### AI Ethics and Regulations:

As AI became more pervasive, concerns about bias, privacy, and ethical considerations gained importance. Discussions around **AI ethics** focused on ensuring fairness, transparency, and accountability in AI systems. Governments and organizations began crafting policies and guidelines to regulate AI development and deployment.

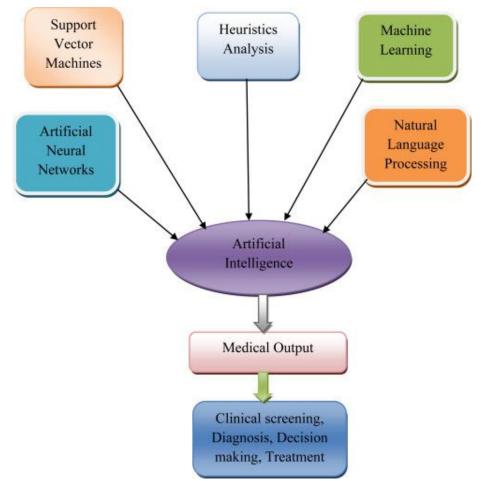
### 4.4.7. Current and Future Trends in AI

 Al and Robotics: Al is powering the next generation of robotics, enabling machines to learn autonomously, navigate complex environments, and interact with humans in collaborative ways (e.g., autonomous drones, factory robots and service robots).

- Autonomous Systems: Autonomous vehicles, drones, and delivery systems are becoming increasingly viable as AI-driven decision-making, object recognition, and navigation improve.
- Al Augmentation of Human Work: Rather than replacing humans, Al is expected to augment human capabilities. Fields like Al-assisted creativity, where machines help in music, art, and writing, are expanding rapidly.
- General AI: While current AI systems are domain-specific, researchers are working towards Artificial General Intelligence (AGI)—machines that possess general cognitive abilities akin to human intelligence. AGI remains a long-term goal with significant ethical and technical challenges.

### 4.5. Current State of Al

The current state of AI reflects significant advancements and widespread adoption across various sectors, influencing everything from daily consumer interactions to complex industrial processes. Here's a snapshot of where AI stands today:



### 4.5.1. AI Technologies and Tools

### 1. Machine Learning (ML)

- Deep Learning: Neural networks with multiple layers are used for tasks like image and speech recognition, natural language processing (NLP), and game playing. Technologies like TensorFlow and PyTorch are popular frameworks for developing deep learning models.
- Reinforcement Learning: This technique is used for training agents to make sequences of decisions, with applications in robotics, gaming, and autonomous systems.

### 2. Natural Language Processing (NLP)

- Transformers: Models such as GPT-4 and BERT have revolutionized NLP by improving understanding and generation of human language. These models are used for tasks like text generation, translation, and sentiment analysis.
- Conversational AI: AI-driven chatbots and virtual assistants (e.g., Google Assistant, Amazon Alexa) are widely used for customer service, personal assistance, and smart home controls.

### 3. Computer Vision

 Image and Video Analysis: AI systems can analyze and interpret visual data, leading to advancements in facial recognition, object detection, and autonomous driving. Technologies like OpenCV and YOLO (You Only Look Once) are commonly used.

### 4. Generative Al

- **Text Generation**: Al models generate human-like text based on prompts, used for writing assistance, content creation, and chatbots.
- Image Generation: Models like DALL-E create images from textual descriptions, showcasing AI's ability to generate novel visual content.

### 5. Robotics

 Autonomous Robots: Al-driven robots are used in manufacturing, logistics, and service industries. Examples include robotic vacuum cleaners and autonomous delivery robots.  Collaborative Robots (Cobots): These robots work alongside humans in industrial settings, enhancing productivity and safety.

### 4.5.2. AI Applications

### 1. Healthcare

- Diagnostics: Al assists in diagnosing diseases from medical images (e.g., detecting tumors in radiology scans) and analyzing patient data for personalized treatment.
- Drug Discovery: Al accelerates the drug discovery process by predicting the effectiveness of compounds and analyzing biological data.

### 2. Finance

- **Fraud Detection**: Al models identify unusual patterns in transactions to detect and prevent fraudulent activities.
- Algorithmic Trading: Al-driven algorithms execute trades at high speeds, based on real-time data and predictive models.

### 3. Retail and E-Commerce

- Recommendation Systems: Al powers personalized recommendations on platforms like Amazon and Netflix, enhancing user experience and increasing sales.
- **Chatbots**: Al-driven chatbots handle customer inquiries, process orders, and provide support.

### 4. Transportation

- **Autonomous Vehicles**: Al technologies are at the core of self-driving cars, enabling navigation, obstacle detection, and decision-making.
- **Traffic Management**: AI systems optimize traffic flow and reduce congestion by analyzing real-time traffic data.

### 5. Manufacturing

- **Predictive Maintenance**: AI predicts equipment failures before they occur, reducing downtime and maintenance costs.
- Quality Control: Al inspects products on assembly lines for defects, ensuring high-quality standards.

### 4.5.3. AI Challenges and Considerations

### 1. Ethical Concerns

- Bias and Fairness: AI systems can perpetuate biases present in training data, leading to unfair outcomes. Ensuring fairness and transparency in AI decision-making is a major challenge.
- Privacy: Al's ability to analyze vast amounts of data raises concerns about data privacy and security. Regulations like GDPR and CCPA address these issues.

#### 2. Explainability

 Black-Box Models: Many AI models, especially deep learning systems, are often considered "black boxes" due to their complex nature. Developing explainable AI that provides clear reasoning behind decisions is crucial for trust and accountability.

### 3. Regulation and Governance

 Al Governance: There is a growing need for regulations and frameworks to guide the ethical development and use of Al technologies. Governments and organizations are working on policies to address these needs.

### 4. Technical Challenges

- Data Quality: Al systems require high-quality, relevant data. Poor or biased data can lead to inaccurate or harmful outcomes.
- Scalability: Scaling AI solutions to handle large volumes of data and high-speed processing remains a technical challenge.

### 4.5.4. Future Directions

### 1. AI and Augmented Reality (AR) / Virtual Reality (VR)

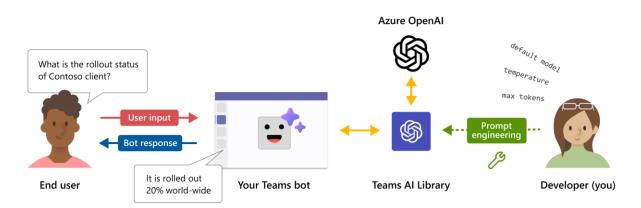
 AI is enhancing AR and VR experiences by providing more immersive and interactive environments, with applications in gaming, training, and virtual meetings.

### 2. General Al

 Research continues into developing Artificial General Intelligence (AGI), which aims to create machines with general cognitive abilities similar to human intelligence. AGI remains a long-term goal and presents significant scientific and ethical challenges.

# 4.6. Teaming Up AI with People

Teaming up AI with people represents a collaborative approach where artificial intelligence and human expertise complement each other to achieve better outcomes than either could alone. This synergy is often referred to as "augmented intelligence" or "human-AI collaboration." Here's how this partnership is evolving and how it can be effectively implemented:



### 4.6.1. Benefits of Human-Al Collaboration

### 1. Enhanced Decision-Making

- Al Insights: Al can analyse large datasets and identify patterns that might not be immediately apparent to humans. This data-driven insight helps people make more informed decisions.
- Human Judgment: Humans bring context, intuition, and ethical considerations to decision-making, which can guide the application of AI insights in a meaningful way.

#### 2. Increased Efficiency and Productivity

- **Automation**: Al can handle repetitive and routine tasks, freeing up human workers to focus on more complex and creative activities.
- Augmented Capabilities: Al tools can enhance human abilities, such as improving diagnostic accuracy in healthcare or streamlining financial analysis.

### 3. Improved Customer Experience

- Personalization: AI can provide personalized recommendations and support based on customer data, while humans can handle nuanced interactions and build relationships.
- 24/7 Support: Al chatbots can offer round-the-clock customer service, with human agents stepping in for more complex queries or emotional support.

### 4. Innovative Problem Solving

- **Creative Solutions**: Al can generate new ideas or solutions based on data analysis, which humans can then refine and implement.
- **Collaborative Tools**: Al-powered tools, like design assistants or data visualization platforms, can enhance human creativity and innovation.

### 4.6.2. Effective Implementation of AI and Human

### Collaboration

- 1. Define Roles Clearly
  - Complementary Strengths: Clearly define the roles of AI and humans, focusing on leveraging the strengths of each. For example, AI can handle data processing and pattern recognition, while humans can provide context and make strategic decisions.
  - **Task Allocation**: Automate routine and data-intensive tasks with Al while reserving complex, judgment-based tasks for human expertise.

### 2. Design User-Friendly Interfaces

- Intuitive Tools: Ensure that AI tools are designed with user-friendly interfaces that make it easy for people to interact with and understand the AI's outputs.
- Transparency: Provide clear explanations of how AI systems make decisions or generate recommendations, helping users trust and effectively use AI tools.

#### 3. Promote Collaboration and Training

 Cross-Training: Train employees to work effectively with AI tools, including understanding AI capabilities and limitations.  Feedback Loops: Establish mechanisms for users to provide feedback on AI performance, allowing continuous improvement and adaptation of AI systems.

#### 4. Ensure Ethical and Fair Use

- Ethical Guidelines: Develop and follow ethical guidelines for AI deployment, ensuring that AI systems are used responsibly and do not reinforce biases or inequalities.
- Human Oversight: Maintain human oversight over critical decisions to ensure that AI recommendations align with ethical standards and organizational values.

#### 5. Foster a Collaborative Culture

- **Encourage Interaction**: Promote a culture where AI and human teams work together seamlessly, with open communication and shared goals.
- Celebrate Successes: Recognize and celebrate successful collaborations between AI and human teams to encourage continued innovation and cooperation.

### 4.6.3. Examples of Successful Human-AI Collaboration

#### 1. Healthcare

- Diagnostic Assistance: AI tools like IBM Watson Health assist doctors in diagnosing diseases and recommending treatments, while medical professionals interpret results and make final decisions.
- Personalized Medicine: Al analyzes genetic data to tailor treatment plans, with doctors using this information to create customized patient care strategies.

#### 2. Finance

- Fraud Detection: Al systems analyze transaction patterns to detect potential fraud, with human analysts reviewing flagged activities and investigating further.
- Investment Management: AI provides data-driven insights and portfolio recommendations, while financial advisors use these insights to guide investment strategies and client interactions.

#### 3. Customer Service

- Al Chabot's: Al-powered Chabot's handle routine inquiries and provide initial support, while human agents address complex issues and offer personalized assistance.
- Sentiment Analysis: AI analyses customer feedback to gauge sentiment, and customer service team's use this information to improve service quality and address concerns.

#### 4. Manufacturing

- Predictive Maintenance: AI predicts equipment failures and schedules maintenance, with human engineers performing repairs and optimizing machinery based on AI recommendations.
- Quality Control: Al inspects products for defects, while human quality control experts verify Al findings and ensure adherence to quality standards.

### 4.6.4. Future Directions

#### **1. Human-AI Teams in Research and Development**

**Innovative Solutions**: AI and human researchers collaborate to explore new scientific discoveries, with AI handling data analysis and pattern recognition while researchers apply insights to experimental design.

#### 2. Al-Augmented Creativity

Art and Design: Al tools assist artists and designers in generating new ideas and refining creative work, leading to novel art forms and innovative designs.

#### 3. Collaborative Robotics

**Human-Robot Interaction**: Advanced robots work alongside humans in various settings, such as manufacturing and healthcare, enhancing capabilities and efficiency through collaboration.

# 4.7 Applying AI to Your CRM Solution

Applying AI to your Customer Relationship Management (CRM) solution can significantly enhance its effectiveness, leading to improved customer experiences, streamlined operations, and better decision-making. Here's how AI can be integrated into your CRM and the benefits it can offer:



# 4.7.1. Enhancing Customer Insights

### 1. Predictive Analytics

- Customer Behaviour Forecasting: AI algorithms analyse historical data to predict future customer behaviour, such as purchasing patterns, churn likelihood, and product preferences.
- **Lead Scoring**: Al evaluates and scores leads based on their likelihood to convert, allowing sales teams to prioritize high-potential prospects.

### 2. Customer Segmentation

- Dynamic Segmentation: AI can automatically segment customers into groups based on behavior, preferences, and demographics, enabling more targeted marketing strategies.
- Personalization: By analyzing individual customer data, AI helps create personalized recommendations and offers, enhancing customer satisfaction and engagement.

### 4.7.2. Automating Routine Tasks

### 1. Automated Data Entry

 Data Extraction: Al can automatically extract relevant information from emails, forms, and other sources, reducing manual data entry and errors.  CRM Updates: AI systems can update customer records and interaction histories in real-time, ensuring accurate and up-to-date information.

#### 2. Workflow Automation

- Task Management: AI automates routine tasks such as scheduling follow-ups, sending reminders, and generating reports, freeing up time for more strategic activities.
- **Email Automation**: AI can create and send personalized email campaigns based on customer behaviour and engagement history.

### 4.7.3. Enhancing Customer Interaction

### 1. Chabot's and Virtual Assistants

- 24/7 Support: Al-powered Chabot's provide instant responses to customer inquiries, handle routine support requests, and escalate complex issues to human agents.
- Virtual Assistants: Al-driven virtual assistants help sales and customer service teams manage schedules, track interactions, and retrieve information.

### 2. Natural Language Processing (NLP)

- Sentiment Analysis: Al analyses customer interactions to gauge sentiment and identify trends, helping businesses address issues proactively.
- **Voice Recognition**: NLP tools transcribe and analyze customer calls, enabling better understanding and response to customer needs.

### 4.7.4. Improving Sales and Marketing

### 1. Sales Forecasting

- Trend Analysis: Al analyses historical sales data and market trends to provide accurate sales forecasts and identify potential growth opportunities.
- Opportunity Identification: AI identifies potential sales opportunities and suggests strategies based on customer interactions and market data.

### 2. Marketing Automation

- Targeted Campaigns: AI helps design and execute targeted marketing campaigns by analysing customer data and predicting the best channels and messages.
- A/B Testing: AI automates the process of A/B testing for marketing campaigns, optimizing content and strategies based on real-time results.

### 4.7.5. Enhancing Customer Retention

### **1. Churn Prediction**

- Early Warning Systems: AI identifies patterns that indicate potential customer churn, allowing businesses to take proactive measures to retain at-risk customers.
- **Retention Strategies**: Al suggests personalized retention strategies and offers based on customer behaviour and engagement history.

#### 2. Customer Feedback Analysis

- Feedback Aggregation: AI aggregates and analyses customer feedback from various sources to identify common issues and areas for improvement.
- Actionable Insights: AI provides actionable insights based on feedback analysis, helping businesses enhance their products and services.

### **4.7.6. Optimizing CRM Processes**

#### **1. Performance Analytics**

- KPI Tracking: AI monitors key performance indicators (KPIs) and provides insights into CRM performance, helping teams identify areas for improvement.
- Predictive Maintenance: AI predicts and addresses potential issues in CRM systems before they impact operations.

#### 2. Integration with Other Systems

 Unified Data: Al integrates CRM with other systems (e.g., ERP, marketing automation) to provide a unified view of customer data and streamline processes.  Cross-Functional Insights: AI facilitates data sharing and collaboration across departments, improving overall organizational efficiency.

### 4.7.7. Implementing AI in CRM: Best Practices

### 1. Define Objectives

 Clear Goals: Establish clear objectives for integrating AI into your CRM, such as improving customer retention, increasing sales, or automating tasks.

### 2. Choose the Right Tools

• **AI Solutions**: Select AI tools and platforms that align with your CRM needs and integrate seamlessly with your existing systems.

### 3. Train and Support Teams

 Employee Training: Provide training for your team to effectively use AI-powered CRM features and understand their impact on daily operations.

### 4. Monitor and Evaluate

- Performance Review: Regularly monitor the performance of AI-driven
   CRM features and evaluate their impact on your business goals.
- Continuous Improvement: Use feedback and performance data to refine and improve AI integrations and strategies.

### 5. Ensure Data Privacy and Security

Compliance: Adhere to data privacy regulations and ensure that AI systems handle customer data securely and ethically.

# 4.8 Ethical Aspects of Al in CRM

The ethical aspects of AI in Customer Relationship Management (CRM) are crucial for ensuring that the technology is used responsibly and does not harm customers or society. Here are key ethical considerations and best practices for addressing them:

# The ethics of AI: dos and don'ts

Do's	C <sub>Don't</sub>	
Consider the risk environment	Treat every situation involving AI the same way	
Tell people when you use Al to create or supplement work	Assume accuracy from Al-generated content and images	
Consider the copyright implications of using Al	Ignore biases in AI-generated content and images	
Have a human review all Al-generated work	Prompt Al to say or do harmful or biased things	

### 4.8.1. Data Privacy and Security

#### 1. Data Protection

- Consent: Obtain explicit consent from customers before collecting, storing, or using their data. Ensure that customers understand what data is being collected and how it will be used.
- **Encryption**: Use strong encryption methods to protect customer data from unauthorized access and breaches.
- Access Controls: Implement strict access controls to ensure that only authorized personnel can access sensitive customer information.

#### 2. Transparency

- Clear Policies: Provide clear and accessible privacy policies that outline how customer data will be used and protected.
- Data Usage: Inform customers about how their data is being used by AI systems and give them options to opt-out if they choose.

### 4.8.2. Bias and Fairness

#### 1. Bias Detection and Mitigation

- Data Audits: Regularly audit AI systems for biases that may arise from skewed or unrepresentative training data. Use diverse datasets to minimize bias.
- Bias Mitigation: Implement techniques to reduce bias in AI algorithms, such as fairness-aware machine learning approaches and bias correction methods.

### 2. Fair Treatment

- Equal Opportunities: Ensure that AI-driven recommendations and decisions are fair and do not discriminate against any particular group based on race, gender, age, or other protected characteristics.
- Inclusive Design: Design AI systems to be inclusive and accessible, considering the needs of diverse customer groups.

### 4.8.3. Transparency and Explainability

### 1. Explainable Al

- Model Transparency: Develop AI models that provide clear explanations for their decisions and recommendations. This helps build trust with customers and allows for better understanding of how decisions are made.
- Communication: Clearly communicate how AI systems work and how they impact customer interactions. Provide mechanisms for customers to ask questions and get explanations about AI-driven decisions.

#### 2. Accountability

- Responsibility: Establish clear lines of accountability for AI-driven decisions and actions. Ensure that there is a process for addressing customer concerns and complaints related to AI outcomes.
- Human Oversight: Maintain human oversight over critical decisions made by AI systems to ensure that they align with ethical standards and organizational values.

### 4.8.4. Customer Autonomy and Control

### **1. Empowering Customers**

- **Opt-Out Options**: Provide customers with the ability to opt-out of Aldriven interactions or data collection if they prefer not to participate.
- Customization: Allow customers to customize their interactions with Al systems, such as setting preferences for personalized recommendations or communication.

### 2. Informed Choices

 Education: Educate customers about the role of AI in CRM and how it affects their interactions with your business. Empower them to make informed choices about their data and interactions.

### 4.8.5. Ethical Use of AI for Personalization

### 1. Avoid Manipulation

- Respectful Personalization: Use AI for personalization in a way that respects customer preferences and does not manipulate or coerce customers into making decisions.
- Transparency in Recommendations: Clearly disclose when recommendations are generated by AI and provide customers with alternatives or options to adjust their preferences.

### 2. Consent and Control

**Granular Consent**: Allow customers to control the level of personalization they receive and how their data is used to generate recommendations.

### 4.8.6. Impact on Employment

#### 1. Job Displacement

- Workforce Planning: Address potential impacts of AI on employment by planning for workforce changes and providing support for affected employees, such as retraining and upskilling programs.
- Human-Al Collaboration: Focus on using Al to augment human work rather than replace it, and create roles where humans and Al can collaborate effectively.

#### 2. Ethical Automation

**Consideration of Impact**: Evaluate the potential impacts of automation on employee roles and ensure that AI implementations are designed to enhance rather than undermine job quality and opportunities.

### 4.8.7. Ethical AI Design and Development

#### 1. Ethical Guidelines

- Adherence to Standards: Follow ethical guidelines and best practices for AI development, including those provided by industry organizations and standards bodies.
- Continuous Evaluation: Regularly review and update AI systems to ensure they adhere to ethical principles and address emerging concerns.

#### 2. Stakeholder Involvement

**Inclusive Design**: Involve a diverse range of stakeholders in the design and development of AI systems, including customers, ethicists, and industry experts, to ensure that various perspectives are considered.

### 4.9 An example of AI in CRM processes

AI can enhance various CRM processes by automating tasks, providing valuable insights, and improving customer interactions. Here are several examples of how AI is applied in CRM processes:

### 4.9.1. Customer Segmentation

- AI Tool: Salesforce Einstein
- **Application:** Al analyses customer data, such as purchasing behaviour, browsing patterns, and demographic information, to automatically segment customers into distinct groups. This segmentation helps businesses tailor marketing campaigns and offers to specific customer needs and preferences.

### 4.9.2. Predictive Analytics

- AI Tool: HubSpot Predictive Lead Scoring
- **Application:** Al algorithms evaluate historical data and patterns to predict which leads are most likely to convert. This enables sales teams to prioritize

high-potential leads and focus their efforts on prospects with the highest likelihood of conversion.

### 4.9.3. Chatbots and Virtual Assistants

- AI Tool: Drift Chatbot
- **Application:** AI-powered chatbots engage with website visitors in real-time, answering frequently asked questions, qualifying leads, and scheduling meetings. The chatbot can handle routine inquiries and escalate complex issues to human agents when necessary.

### 4.9.4. Sales Forecasting

- AI Tool: Zoho CRM Sales Signals
- Application: AI analyses sales data, market trends, and historical performance to generate accurate sales forecasts. Sales teams use these insights to adjust strategies, allocate resources effectively, and set realistic sales targets.

### 4.9.5. Automated Customer Service

- AI Tool: IBM Watson Assistant
- **Application:** AI automates customer service interactions by providing instant responses to customer queries, resolving common issues, and guiding users through troubleshooting steps. Human agents are available for more complex issues that require personalized attention.

### 4.9.6. Personalized Recommendations

- Al Tool: Adobe Experience Cloud
- Application: AI analyses customer behaviour and preferences to provide personalized product recommendations and content. For example, if a customer frequently purchases athletic wear, the AI might suggest new arrivals or complementary products in the same category.

### 4.9.7. Sentiment Analysis

- AI Tool: Zendesk Sunshine
- **Application:** Al analyses customer feedback and interactions to gauge sentiment and identify potential issues. This helps businesses understand

customer satisfaction levels, detect negative sentiment, and take proactive measures to address concerns.

### 4.9.8. Email Automation

- AI Tool: ActiveCampaign
- Application: Al automates email marketing campaigns by personalizing content based on customer data and engagement history. For instance, Al can send targeted follow-up emails based on a customer's previous interactions or behaviour on the website.

### 4.9.9. Lead Nurturing

- AI Tool: Marketo
- **Application:** Al-driven lead nurturing tools automatically engage leads with personalized content and offers based on their behavior and interactions with the brand. This helps move leads through the sales funnel more effectively.

### 4.9.10. Customer Journey Mapping

- Al Tool: Pendo
- Application: Al tracks and analyses customer interactions across various touch points to create detailed customer journey maps. This visualization helps businesses understand how customers move through different stages and identify areas for improvement.

### 4.9.11. Dynamic Pricing

- **AI Tool:** Pricing Engine by Dynamic Pricing Solutions
- Application: Al adjusts pricing dynamically based on factors such as demand, competition, and customer behaviour. For instance, prices for a product might be adjusted in real-time based on inventory levels and customer purchasing trends.

### 4.9.12. Churn Prediction

- AI Tool: HubSpot Churn Prediction
- Application: AI analyses customer behaviour and interaction data to predict which customers are at risk of churning. This allows businesses to

take proactive steps, such as offering incentives or personalized support, to retain at-risk customers.

### 4.9.13. CRM Data Enrichment

- AI Tool: Clearbit
- Application: Al enhances CRM data by automatically enriching customer profiles with additional information, such as company details, social media profiles, and job titles. This provides a more comprehensive view of customers and leads.

### 4.9.14. Customer Feedback Analysis

- AI Tool: MonkeyLearn
- Application: AI analyses customer feedback from surveys, reviews, and social media to identify common themes, trends, and areas for improvement. This helps businesses address customer concerns and improve overall satisfaction.

### 4.9.15. Workflow Automation

- AI Tool: Pipefy
- **Application:** AI automates repetitive CRM workflows, such as task assignments, follow-up reminders, and report generation. This streamlines operations and reduces the administrative burden on CRM users.

#### Unit Summary

Salesforce Einstein exemplifies how AI can be integrated into CRM processes to enhance sales, customer service, marketing, and e-commerce. By leveraging AI technologies such as predictive analytics, natural language processing, and machine learning, Salesforce Einstein helps businesses automate routine tasks, gain actionable insights, and deliver personalized customer experiences. This comprehensive application of AI in CRM not only improves operational efficiency but also drives customer satisfaction and business growth.

### Let us sum up:

Customer Relationship Management (CRM): A strategy or system for managing a company's interactions with current and potential customers, aimed at improving business relationships and driving growth.

Customer Data Platform (CDP): A unified system that collects, integrates, and organizes customer data from various sources to create a single, comprehensive view of each customer.

Lead Management: The process of capturing, tracking, and managing potential customers (leads) through the sales funnel until they are converted into paying customers.

### **Self-Assessment Questions**

- 1) Customer Relationship Management (CRM) and AI Integration
- 2) CRM: Three Main Pillars of CRM
- 3) What are the three main pillars of Customer Relationship Management (CRM)?
- 4) How does Each pillar contribute to the overall effectiveness of CRM strategies?
- 5) Getting to Know Your Customer: 360-Degree Client View
- 6) What is meant by a 360-degree client view in CRM?
- 7) How can a 360-degree client view enhance customer service and satisfaction?
- 8) Utilizing Artificial Intelligence and Machine Learning in Your CRM Strategy
- 9) Describe the evolution of Artificial Intelligence (AI) and its impact on CRM.
- 10) What is the current state of AI in CRM applications?
- 11) How can AI and machine learning be integrated into a CRM strategy to improve customer relationships?
- 12) Discuss the benefits and challenges of teaming up AI with people in CRM processes.
- 13) What ethical aspects need to be considered when applying AI to CRM solutions?
- 14) Provide an example of how AI is used in CRM processes to enhance customer engagement and business outcomes

### **Suggested Reading**

1."Customer Relationship Management: Concepts and Technologies", Authors: Francis Buttle, Stan Maklan
2."CRM at the Speed of Light: Essential Customer Strategies for the 21st Century", Author: Paul Greenberg
3."AI for Customer Service: The Essential Guide to Leveraging Artificial Intelligence for Enhanced Customer Experience", Author: A. M. Loughran
4."Artificial Intelligence for CRM: How to Utilize AI to Optimize Customer Engagement", Author: Michael J. O'Neil

### Glossary

Opportunity Management: In CRM, this refers to tracking potential sales opportunities, managing the sales process, and forecasting sales outcomes.

Contact Management: The practice of organizing and managing information about customers and prospects, including contact details, communication history, and relationship status.

Sales Pipeline: A visual representation of the stages a lead or opportunity goes through in the sales process, from initial contact to final sale.

Customer Segmentation: The process of dividing customers into distinct groups based on characteristics such as demographics, purchasing behavior, or preferences, to tailor marketing and sales efforts.

Customer Engagement: The interaction between a business and its customers through various touchpoints, including sales, customer service, and marketing channels.

CRM Analytics: The use of data analysis tools and techniques within a CRM system to derive insights about customer behavior, sales performance, and marketing effectiveness.

Customer Lifetime Value (CLV): A metric that estimates the total revenue a business can expect from a single customer account over its lifetime.

Churn Rate: The percentage of customers who stop using a company's products or services during a specified period.

Account Management: The process of managing relationships with existing customers, including maintaining communication, addressing issues, and identifying opportunities for upselling or cross-selling.

Campaign Management: The planning, execution, and monitoring of marketing campaigns within a CRM system, aimed at reaching and engaging target audiences.

Service Automation: The use of CRM software to automate customer service processes, such as ticket management, case resolution, and service requests.

Artificial Intelligence (AI): The simulation of human intelligence processes by machines, including learning, reasoning, and self-correction. In CRM, AI is used to enhance customer interactions and automate tasks.

Machine Learning (ML): A subset of AI where algorithms improve automatically through experience. In CRM, ML is used for predictive analytics, customer segmentation, and personalized recommendations.

Natural Language Processing (NLP): A branch of AI that enables machines to understand and interpret human language. In CRM, NLP is used in chatbots, sentiment analysis, and automated responses.

Predictive Analytics: The use of statistical algorithms and machine learning techniques to analyze historical data and predict future outcomes, such as customer behavior or sales trends.

239

Chatbots: AI-powered tools that interact with customers through text or voice, providing automated responses to common queries and assisting with customer service tasks.

Personalization: The use of AI to tailor interactions, recommendations, and content to individual customer preferences and behaviors based on data analysis.

Customer Sentiment Analysis: The process of using AI to analyze customer feedback, reviews, and social media interactions to gauge overall sentiment and satisfaction.

Automated Workflow: The use of AI to automate repetitive tasks and processes within CRM systems, such as follow-up emails, lead scoring, and task assignments.

Recommendation Engines: AI systems that analyze customer data to suggest products, services, or content that a customer is likely to be interested in.

Predictive Lead Scoring: An AI-driven approach to evaluating and ranking leads based on their likelihood to convert, using historical data and behavioral patterns.

Voice Recognition: AI technology that enables systems to understand and process spoken language. In CRM, it can be used for voice-based customer interactions and transcriptions.

Behavioral Analytics: The use of AI to analyze customer behaviors and interactions across different channels to understand patterns and predict future actions.

Customer Journey Mapping: The process of creating a visual representation of the customer experience from initial contact to post-purchase, using AI to analyze and enhance each touchpoint.

Al-Driven Insights: The actionable information derived from analyzing customer data with AI technologies, providing deeper understanding and supporting decision-making.

Intelligent Automation: The integration of AI with automation tools to enhance CRM processes, improving efficiency and accuracy in tasks such as data entry, reporting, and customer communication.

### Check your progress:

1. What is the primary objective of a CRM system in relation to customer relationships?

- A) To automate financial transactions
- B) To build and maintain strong, long-term relationships with customers
- C) To manage inventory levels
- D) To streamline supply chain operations

Answer: B) To build and maintain strong, long-term relationships with customers

2. Which CRM feature helps in improving customer service?

- A) Sales forecasting
- B) Customer support ticketing system
- C) Inventory management
- D) Financial reporting

Answer: B) Customer support ticketing system

3. How does a CRM system support increasing sales and revenue?

- A) By managing employee schedules
- B) By tracking sales leads and managing sales pipelines
- C) By monitoring supply chain logistics
- D) By automating payroll processes

Answer: B) By tracking sales leads and managing sales pipelines

4. Which CRM functionality is designed to optimize marketing strategies and campaigns?

A) Sales forecasting

- B) Customer segmentation and targeting
- C) Financial analysis
- D) Supply chain tracking

Answer: B) Customer segmentation and targeting

5. What does a CRM system use to gain insights into customer behavior and preferences?

- A) Data analytics and reporting tools
- B) Supply chain management features
- C) Financial forecasting tools
- D) Employee scheduling systems

Answer: A) Data analytics and reporting tools

6. Which objective focuses on improving internal communication and collaboration within an organization?

- A) Customer segmentation
- B) Enhanced communication and collaboration
- C) Sales pipeline management

D) Financial reporting

Answer: B) Enhanced communication and collaboration

7. What is the purpose of automating business processes in a CRM system?

- A) To increase employee turnover
- B) To reduce manual effort and increase efficiency
- C) To manage customer feedback
- D) To oversee inventory levels

Answer: B) To reduce manual effort and increase efficiency

8. Which feature of CRM systems ensures that customer data is accurate and up-todate?

- A) Data integration tools
- B) Data backup and recovery
- C) Data management and accuracy
- D) Workflow automation

Answer: C) Data management and accuracy

9. How does a CRM system help in customer retention?

A) By collecting employee performance data

B) By implementing retention strategies and monitoring customer satisfaction

C) By managing supply chain processes

D) By automating payroll tasks

Answer: B) By implementing retention strategies and monitoring customer satisfaction

10. What is the goal of facilitating customer feedback and engagement through a CRM system?

A) To streamline financial transactions

B) To gather feedback and improve service

- C) To manage inventory stock levels
- D) To optimize supply chain efficiency

Answer: B) To gather feedback and improve service

11. Which CRM objective aims to handle increasing data volumes and support business growth?

A) Data integration

B) Scalability and growth

C) Customer segmentation

D) Financial forecasting

Answer: B) Scalability and growth

12. What does effective customer segmentation in a CRM system allow organizations to do?

A) Automate payroll

B) Personalize marketing and sales strategies

C) Manage supply chain logistics

D) Track inventory levels

Answer: B) Personalize marketing and sales strategies

### **Open source e-content links:**

https://www.techtarget.com/searchcustomerexperience/definition/CRM-customer-relationship-

management#:~:text=CRM%20(customer%20relationship%20management)%20is,d ata%20throughout%20the%20customer%20lifecycle.

# UNIT – V

# **Objectives**

#### 1. Define Deployment Options:

Clearly explain the differences between cloud-based, on-premise, and hybrid CRM solutions, including their characteristics and typical use cases.

#### 2. Highlight Advantages and Disadvantages:

Discuss the pros and cons of each deployment model, focusing on aspects such as cost, control, scalability, security, and flexibility.

#### 3. Guide Vendor Selection:

Provide insights into factors that influence the selection of CRM vendors based on the deployment model, helping businesses make informed decisions.

#### 4. Identify Best Use Cases:

Outline scenarios in which each deployment model is most beneficial, guiding organizations in choosing the right approach based on their specific needs and circumstances.

#### 5. Discuss Hybrid Deployment:

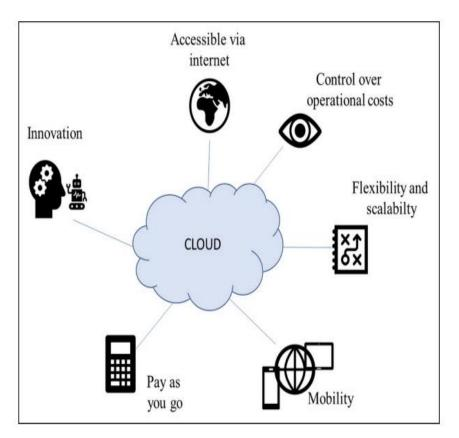
Explore the concept of hybrid deployment, detailing its flexibility, cost efficiency, and security advantages, as well as the challenges associated with managing both cloud and on-premise environments.

#### 6. Provide a Comparison Summary:

Summarize key points of comparison between the different deployment models to facilitate quick understanding and decision-making.

## 5. CLOUD VS ON PREMISE VS HYBRID

When considering CRM deployment options, businesses often choose between **cloud**, **on-premise**, and **hybrid** solutions. Each approach has distinct advantages and trade-offs in terms of cost, control, scalability, security, and flexibility.



# 5.1. Several factors influence vendor selection

### 5.1.1. Cloud CRM

Cloud-based CRM solutions are hosted on remote servers and accessed via the internet, typically on a subscription basis (Software-as-a-Service, or SaaS).

#### Advantages:

- **Cost-Effective**: No upfront costs for hardware or software; maintenance and updates are handled by the vendor.
- **Scalability**: Easily scalable as the business grows; you can add or remove users and storage capacity as needed.
- Accessibility: Accessible from anywhere with an internet connection, making it ideal for remote teams and mobile access.
- Automatic Updates: Vendors manage software updates, security patches, and new feature rollouts without user intervention.
- Quick Deployment: Faster to implement since there's no need for infrastructure setup.

#### **Disadvantages:**

- Limited Customization: Customization options may be more restricted compared to on-premise solutions.
- **Dependency on Internet**: Requires reliable internet access, and performance may be impacted by network issues.
- **Ongoing Costs**: Recurring subscription fees may add up over time, potentially becoming more expensive in the long term.
- Security Concerns: Data is stored off-site, which may raise concerns for companies with strict security or compliance requirements.

#### **Best For:**

- Small and medium-sized businesses (SMBs)
- Organizations with remote or distributed teams
- Companies looking for quick, scalable solutions without heavy IT investment

### 2. On-Premise CRM

On-premise CRM is hosted on a company's own servers and is managed internally. The business purchases and maintains the software and hardware infrastructure.

#### Advantages:

- **Full Control**: Total ownership of data and infrastructure, with the ability to customize the system extensively to meet specific business needs.
- **Security**: Data remains in-house, providing more control over security and compliance, especially for industries with strict regulations (e.g., healthcare, finance).
- No Ongoing Subscription Fees: Only upfront costs for software and hardware, with lower recurring costs than cloud solutions over time.
- **Customization**: Greater flexibility to tailor the CRM to specific business requirements.

#### **Disadvantages:**

- **High Initial Investment**: Significant upfront costs for purchasing hardware, software, and licenses.
- Maintenance & IT Overhead: Requires in-house IT resources for maintenance, updates, security, and troubleshooting.

- Limited Accessibility: Typically only accessible from within the company network, unless additional configurations (e.g., VPN) are set up for remote access.
- **Scalability Challenges**: Scaling the system requires purchasing and configuring additional hardware, which can be costly and time-consuming.

#### **Best For:**

- Large enterprises with dedicated IT teams
- Businesses in industries with stringent security or regulatory requirements
- Organizations requiring heavy customization

### 3. Hybrid CRM

Hybrid CRM combines elements of both cloud and on-premise solutions. Some parts of the CRM may be hosted on the cloud (e.g., customer-facing interfaces), while sensitive data or core applications remain on-premise.

#### Advantages:

- Flexible Deployment: Offers a balance between the flexibility of the cloud and the control of on-premise, allowing companies to tailor the system to their needs.
- Data Security: Sensitive data can remain on-premise for security or regulatory reasons, while less critical services can leverage the scalability and accessibility of the cloud.
- **Scalability**: Certain aspects of the CRM can be scaled via the cloud, reducing the need for constant infrastructure upgrades.
- **Cost Efficiency**: Can lower the cost of infrastructure by offloading some elements to the cloud while maintaining control over critical systems.

#### **Disadvantages:**

- **Complexity**: Managing both cloud and on-premise environments can be more complex and require significant IT expertise.
- Integration Issues: Seamlessly integrating on-premise and cloud systems can be challenging and require additional investment in middleware.
- **Higher Maintenance**: Requires maintaining both cloud and on-premise environments, which can increase costs and IT overhead.

#### Best For:

• Large enterprises with specific data security needs

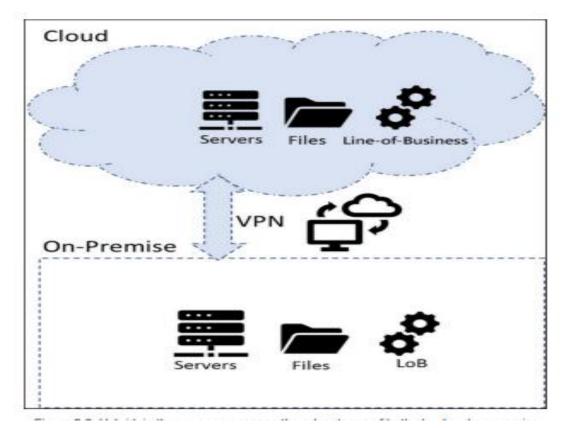
- Businesses transitioning from on-premise to cloud solutions
- Organizations with complex CRM requirements that span both external (cloud) and internal (on-premise) systems

### **Comparison Summary**

Criteria	Cloud CRM	On-Premise CRM	Hybrid CRM
Cost	Lower upfront, ongoing subscription	Higher upfront, lower long-term costs	Mixed, depending on the split
Scalability	High, easily scalable	Limited by hardware capacity	Flexible, scalable in cloud components
Control	0,	Full control over data and customization	Mix of control and flexibility
Accessibility	Accessible from anywhere via internet	Typically limited to on-site access	Varies (cloud is remote, on-premise local)
Security	Vendor-managed,	Full control, more secure for sensitive data	Secure for critical data, flexible for less sensitive
Maintenance	Vendor handles maintenance	In-house IT required	Both in-house and vendor management
Customization	Limited customization	High customization	Moderate customization

# **5.2 Hybrid Deployment**

Hybrid Deployment refers to the combination of both **cloud** and **on-premise** systems to manage various business functions. In a hybrid CRM setup, certain components of the CRM system are hosted on the cloud (such as customer-facing services), while others are kept on-premise (like sensitive data or core applications). This approach allows businesses to take advantage of the scalability and flexibility of the cloud, while maintaining control over critical systems that require higher security or customization.



### 5.2.1. Characteristics of Hybrid Deployment

### 1. Flexibility

 A hybrid CRM allows businesses to leverage both cloud and onpremise environments based on their unique needs. For example, customer interactions can be managed in the cloud for easier access, while internal data is hosted on local servers for security or compliance reasons.

### 2. Cost Efficiency

 Hybrid deployment can reduce infrastructure costs by utilizing cloud services for certain CRM functions (e.g., marketing automation or customer engagement) while keeping other functions in-house to avoid the costs of fully cloud-based subscriptions.

#### 3. Scalability

 Cloud components of the CRM offer easy scalability, meaning businesses can quickly expand their customer-facing services without investing in additional hardware. The on-premise part may require more careful planning for scalability, but the hybrid setup allows a mix of both worlds.

### 4. Security and Compliance

 Sensitive customer data or information that must comply with specific regulations (such as HIPAA, GDPR, etc.) can remain on-premise, where the organization has full control over its security and handling. Meanwhile, less critical data or processes can be moved to the cloud for easier management.

#### 5. Performance Optimization

 With a hybrid deployment, organizations can optimize performance by keeping high-traffic, customer-facing systems in the cloud, while maintaining local control over high-performance or high-security applications.

### 5.2.2. Advantages of Hybrid Deployment

- Balanced Control and Flexibility: Provides control over critical data and processes, while enabling the flexibility to use the cloud for scalability and cost-saving purposes.
- **Compliance and Security:** Allows businesses to meet strict regulatory requirements by keeping sensitive data on-premise while leveraging cloud services for less sensitive functions.
- Cost Management: Hybrid models can help reduce costs by allowing businesses to move non-essential parts of the CRM system to the cloud, reducing the need for on-site hardware.
- **Customizability:** On-premise systems provide the ability to fully customize critical applications, while cloud components can offer out-of-the-box tools for common functions.
- **Remote Access:** Customer-facing or non-sensitive processes hosted in the cloud are accessible from anywhere, providing flexibility for remote teams.

### 5.2.3. Challenges of Hybrid Deployment

• **Complexity in Integration:** Integrating cloud and on-premise systems can be technically challenging and may require middleware or additional resources to ensure seamless operation between both environments.

- Maintenance Overhead: Businesses need to maintain both cloud services and on-premise infrastructure, which could increase IT management complexity and costs.
- **Data Synchronization:** Ensuring real-time synchronization between cloud and on-premise components can be difficult, particularly in larger organizations with complex systems.
- Security Management: While hybrid deployment can enhance security for sensitive data, managing security across both environments can require more attention to detail, with specific policies needed for each.

### 5.2.4. Use Cases for Hybrid Deployment

- Data Privacy and Compliance: Companies in industries with strict data regulations (like healthcare or finance) may keep sensitive customer data onpremise to meet compliance requirements, while leveraging cloud-based CRM functions for sales, marketing, or customer service.
- Scalable Customer Service: Businesses with fluctuating customer demand might use the cloud to scale customer-facing services (e.g., live chat, email marketing) during peak times, while using on-premise systems to manage long-term customer data storage.
- Large Enterprises: Organizations with significant legacy systems may adopt a hybrid model to gradually transition certain functions to the cloud, while continuing to use and maintain on-premise systems for critical operations.

### 5.2.5. Examples of Hybrid CRM Platforms

- **Salesforce:** Though primarily cloud-based, Salesforce offers solutions for on-premise integration, allowing businesses to use their data centers while still taking advantage of Salesforce's cloud features.
- **Microsoft Dynamics 365:** Offers a flexible hybrid deployment option where companies can use both on-premise and cloud services, allowing for tight integration with other Microsoft tools and security measures.

• **SAP CRM:** SAP provides hybrid solutions that integrate on-premise systems with its cloud offerings, particularly useful for organizations with large enterprise resource planning (ERP) systems.

#### 5.2.6. What are the options in Hybrid Deployment?

Hybrid deployment typically refers to a combination of on-premises and cloudbased infrastructure or services. It offers flexibility, scalability, and redundancy by utilizing both environments for different workloads or processes. Here are some common options in hybrid deployment:

#### Hybrid Cloud Deployment Models

- **Cloud Bursting**: Allows an application running in a private cloud to "burst" into a public cloud when demand spikes.
- **Multi-Cloud Strategy**: Using multiple cloud service providers (e.g., AWS, Azure, and GCP) along with on-prem infrastructure for different workloads.
- **Data Distribution**: Keep sensitive or core data on-premises, while storing less critical data in the cloud.
- Edge Computing: Data is processed closer to the source (on-prem or in edge locations) with cloud back-end for further analysis or storage.
- **DR and Backup**: Use the cloud for disaster recovery (DR) or as a backup option for on-prem systems.

#### Hybrid Infrastructure Components

- **On-Premises Data Center**: Existing hardware, networking, and storage infrastructure located physically on-site.
- **Public Cloud**: Services offered by cloud providers like AWS, Microsoft Azure, or Google Cloud for scalability.
- **Private Cloud**: Either on-premises or third-party hosted environments that provide cloud services solely for an organization.
- Virtual Private Network (VPN): Secure connection between on-premises and cloud infrastructure.
- Direct Connect: Private, high-speed connection (such as AWS Direct Connect or Azure ExpressRoute) between on-prem and cloud environments for low-latency workloads.

#### **Hybrid Service Options**

- Cloud Management Platforms (CMPs): Tools for managing hybrid infrastructure, such as VMware Cloud, Google Anthos, or Red Hat OpenShift.
- Identity Management: Unified access control, such as hybrid Active Directory (AD) or cloud-based Single Sign-On (SSO) solutions like Azure AD.
- **DevOps & Automation**: Use CI/CD pipelines that integrate both on-premises and cloud resources for software deployment.
- **Security Solutions**: Implementing security tools that protect data across onprem and cloud environments (e.g., hybrid firewalls, security monitoring tools).

#### **Workload Distribution Strategies**

- **Split Workloads**: Some workloads run on-prem, while others are run in the cloud, depending on performance, security, or cost considerations.
- Microservices Architecture: Certain microservices may run on-prem, while others operate in the cloud, allowing seamless interaction between environments.
- Latency-Sensitive Applications: Keep high-performance, latency-sensitive components on-prem while leveraging the cloud for scalable workloads.

## 5.3 CRM Differentiators

When evaluating different Customer Relationship Management (CRM) systems, there are several differentiators that set them apart. These differentiators help businesses choose the CRM that best aligns with their needs, goals, and technical requirements.

Here are the key CRM differentiators:

#### 5.3.1. Deployment Models

- Cloud-Based vs. On-Premise: Some CRMs are purely cloud-based (e.g., Salesforce), while others offer on-premise options (e.g., Microsoft Dynamics). A hybrid option may also be available for enterprises that need flexibility in data residency and control.
- SaaS vs. Customizable Platforms: SaaS CRMs (e.g., HubSpot) often provide ready-to-use features, while customizable platforms (e.g., Zoho CRM) allow for deeper tailoring to specific business processes.

#### 5.3.2. User Interface (UI) and User Experience (UX)

- Ease of Use: A more intuitive UI with easier navigation can increase user adoption and reduce the training burden. CRMs like HubSpot are praised for their user-friendliness.
- Customizable Dashboards: Some CRMs allow personalized dashboards for each user, showing relevant KPIs, customer data, or workflow processes (e.g., Salesforce).
- **Mobile Access:** The quality of the mobile app, how seamlessly it integrates with desktop versions, and ease of remote access can be a major factor, especially for sales teams in the field.

#### 5.3.3. Scalability and Flexibility

- **Growth Capability:** Some CRMs are better suited for small to mediumsized businesses, while others (like Salesforce or Microsoft Dynamics) are highly scalable and designed to handle large enterprises with complex needs.
- Integration with Other Tools: Integration capabilities with other software, like marketing automation (e.g., Marketo), ERP systems, or communication tools (e.g., Slack), are critical for seamless operations.
- API Availability: CRMs with robust APIs (e.g., Zoho, Salesforce) allow for deeper customization and integration with third-party applications or custombuilt solutions.

#### 5.3.4. Industry-Specific Features

- Vertical-Specific Solutions: Some CRMs offer industry-specific templates and solutions (e.g., real estate, healthcare, finance) with specialized modules or workflows (e.g., Veeva for life sciences).
- **Regulatory Compliance:** Certain industries require compliance with specific regulations like GDPR, HIPAA, or PCI DSS. CRMs designed for these industries will often have built-in compliance features.

#### 5.3.5. Customization and Automation

• Workflow Automation: CRMs differ in their ability to automate sales, marketing, or customer support processes. Tools like Salesforce have

extensive automation features (e.g., Einstein AI), while simpler CRMs may offer basic automation.

 Customization Options: The level of customization in modules, fields, and workflows varies greatly. For instance, Salesforce and Microsoft Dynamics offer deeper customization than less flexible CRMs like Pipedrive or Insightly.

#### 5.3.6. Sales and Marketing Tools

- Sales Features: CRMs may offer sales features like lead scoring, pipeline management, forecasting, and AI-driven insights to improve decision-making. Some, like Zoho and Salesforce, also integrate with third-party sales tools.
- **Marketing Integration:** Some CRMs have built-in or integrated marketing tools for campaign management, email marketing (e.g., HubSpot CRM), and social media integration (e.g., Zoho Social), while others require external tools.

#### **5.3.7. Customer Support and Help Desk Features**

- **Help Desk Integration:** CRMs like Zendesk or Freshdesk have built-in help desk and customer support features, while others may require integration with external tools (e.g., integrating Salesforce with Zendesk).
- Omnichannel Support: Some CRMs allow customer support through multiple channels (email, chat, phone, social media), streamlining interactions. Zendesk is a strong option here, with built-in omnichannel capabilities.

#### **5.3.8.** Analytics and Reporting

- Advanced Reporting: Robust CRMs like Salesforce and Microsoft Dynamics provide advanced reporting and predictive analytics, helping to forecast sales, track customer journeys, and measure KPIs.
- Al and Machine Learning: CRMs with Al-driven insights (like Salesforce's Einstein or Zoho CRM's Zia) can help businesses gain actionable insights, forecast trends, and automate repetitive tasks.

#### 5.3.9. Pricing Models

• Freemium Models: Some CRMs like HubSpot CRM offer free versions with limited features, appealing to small businesses or startups.

- Flexible Pricing: Pricing plans can vary significantly depending on feature sets, users, and deployment options. Some CRMs charge per user (e.g., Salesforce), while others offer bundled pricing with access to different modules.
- Total Cost of Ownership (TCO): Consider the costs for initial setup, customizations, ongoing maintenance, and upgrades.

#### 5.3.10. Security and Data Privacy

- **Data Security:** For businesses handling sensitive customer data, security features such as encryption, multi-factor authentication, and role-based access control are critical. CRMs like Salesforce and Microsoft Dynamics excel here with enterprise-grade security.
- Data Residency and Compliance: Some CRMs offer more flexibility in choosing where data is stored, which may be essential for meeting specific regulatory requirements.

#### 5.3.11. Third-Party Marketplace

• **App Ecosystem:** CRMs with extensive app marketplaces, such as Salesforce's AppExchange or Zoho's Marketplace, provide users with additional tools and integrations that can extend functionality without needing in-house development.

#### 5.3.12. Customer Service and Support

- Onboarding and Training: Some CRMs offer in-depth onboarding and support, either through online resources, training programs, or dedicated customer success teams.
- Ongoing Support: CRMs vary in their customer support, offering options such as 24/7 support, community forums, or dedicated account managers (especially for enterprise clients).

# 5.4. CRM Differentiators not about the Feature List and about the ecosystem

When discussing CRM differentiators beyond just feature lists, it's essential to focus on the ecosystem surrounding the CRM system and how it enhances overall customer relationship management. Here are some key differentiators that highlight the importance of the ecosystem in CRM:

#### 5.4.1. Integration Capabilities

#### **Ecosystem Compatibility:**

A robust CRM system should seamlessly integrate with various third-party applications, including marketing automation tools, customer support platforms, and analytics software. This interoperability allows businesses to create a cohesive ecosystem that enhances data flow and operational efficiency.

#### **APIs and Connectors:**

The availability of APIs and connectors facilitates easy integration with existing systems, enabling businesses to leverage their current technology stack while enhancing CRM functionalities.

#### 5.4.2. Data Ecosystem

#### **Unified Customer Data:**

A CRM that aggregates data from multiple sources (e.g., social media, email, web interactions) provides a comprehensive view of the customer. This 360-degree perspective allows for more personalized interactions and informed decision-making.

#### **Data Quality Management:**

The ecosystem should include tools for maintaining data quality, such as data cleansing and validation processes, ensuring that the information used for customer interactions is accurate and reliable.

#### 5.4.3. Collaboration Tools

#### **Cross-Departmental Collaboration:**

A CRM that fosters collaboration between sales, marketing, and customer service teams enhances communication and ensures a unified approach to customer management. Features like shared dashboards, notes, and task assignments facilitate teamwork.

#### **Partner Relationship Management:**

Integrating partner relationship management capabilities within the CRM ecosystem allows businesses to collaborate effectively with external partners, enhancing joint marketing efforts and service delivery.

#### 5.4.4. Analytics and Insights

#### **Advanced Analytics:**

The ecosystem should include analytics tools that provide actionable insights based on customer data. These tools can help identify trends, measure campaign effectiveness, and predict customer behaviour, enabling data-driven decisionmaking.

#### **Real-Time Reporting:**

Access to real-time analytics and reporting capabilities allows teams to respond quickly to changing customer needs and market conditions, enhancing agility and responsiveness.

#### 5.4.5. Customer Experience Focus

#### **Personalization Engines:**

An effective CRM ecosystem includes AI-driven personalization engines that tailor customer interactions based on individual preferences and behaviours, leading to improved customer satisfaction and loyalty.

#### **Omni-Channel Support:**

A CRM that supports multiple communication channels (e.g., email, chat, and social media) within its ecosystem ensures a consistent and seamless customer experience across all touch points.

#### 5.4.6. Community and Support

#### **User Communities:**

A strong ecosystem often includes user communities where CRM users can share best practices, seek advice, and collaborate on solutions. This fosters a sense of belonging and encourages knowledge sharing.

#### Vendor Support and Resources:

The availability of robust support, training resources, and documentation from the CRM vendor enhances user adoption and maximizes the value derived from the CRM system.

### **5.5. The Fourth Industrial Revolution**

The Fourth Industrial Revolution (4IR) represents a fundamental shift in the way we live, work, and interact, characterized by the integration of advanced technologies into various aspects of daily life and industry. Unlike the previous industrial revolutions, which were driven by mechanization, electricity, and digital technology, the Fourth Industrial Revolution is driven by the convergence of several emerging technologies.

## 5.5.1. Technologies Driving the Fourth Industrial Revolution

#### 1. Artificial Intelligence (AI) and Machine Learning:

 AI and machine learning are enabling systems to learn from data, make decisions, and perform tasks that traditionally required human intelligence. Applications include natural language processing, image recognition, and predictive analytics.

#### 2. Internet of Things (IoT):

 IoT involves connecting everyday objects and devices to the internet, allowing them to collect and exchange data. This connectivity enables smarter homes, cities, and industries through real-time monitoring and automation.

#### 3. Blockchain Technology:

 Blockchain provides a decentralized, secure ledger for recording transactions and data. It is widely used in cryptocurrencies and is also being explored for applications in supply chain management, healthcare, and digital identity verification.

#### 4. 5G and Advanced Connectivity:

 The rollout of 5G technology offers significantly faster and more reliable internet connectivity. This enhances the capabilities of IoT devices, supports new applications like augmented reality (AR) and virtual reality (VR), and improves communication across industries.

#### 5. Robotics and Automation:

 Robotics and automation technologies are transforming manufacturing and service industries by performing repetitive or complex tasks with high precision and efficiency. Advances in robotics are also impacting sectors such as healthcare, agriculture, and logistics.

#### 6. Additive Manufacturing (3D Printing):

 3D printing allows for the creation of objects layer by layer from digital models. This technology is revolutionizing product design, prototyping, and manufacturing, enabling more customized and efficient production processes.

#### 7. Augmented Reality (AR) and Virtual Reality (VR):

 AR and VR technologies provide immersive experiences by overlaying digital information onto the physical world or creating entirely virtual environments. They are used in areas such as training, entertainment, and remote collaboration.

#### 8. Quantum Computing:

 Quantum computing leverages the principles of quantum mechanics to solve complex problems much faster than traditional computers. While still in its early stages, it has the potential to revolutionize fields like cryptography, material science, and optimization.

#### **5.5.2. Impacts of the Fourth Industrial Revolution**

#### **1. Economic Transformation:**

The Fourth Industrial Revolution is reshaping industries by introducing new business models and driving economic growth through innovation. It is fostering the development of tech-driven sectors and creating new job opportunities while also displacing some traditional roles.

#### 2. Workforce Changes:

The rise of automation and AI is changing the nature of work. There is a growing need for workers with skills in technology, data analysis, and

digital literacy. At the same time, there are concerns about job displacement and the need for reskilling and upskilling programs.

#### 3. Enhanced Efficiency and Productivity:

Advanced technologies are increasing efficiency and productivity across industries. Automation, data analytics, and real-time monitoring enable businesses to optimize operations, reduce costs, and improve quality.

#### 4. Improved Quality of Life:

Technologies like smart homes, telemedicine, and personalized healthcare are improving quality of life by enhancing convenience, access to services, and overall well-being. Innovations in transportation and communication are also making daily life more connected and accessible.

#### 5. Challenges and Ethical Considerations:

The rapid pace of technological advancement raises ethical and regulatory challenges. Issues such as data privacy, cybersecurity, algorithmic bias, and the digital divide need to be addressed to ensure that the benefits of 4IR are equitably distributed and responsibly managed.

#### 6. Environmental Impact:

The Fourth Industrial Revolution has the potential to both positively and negatively impact the environment. Technologies such as smart grids and renewable energy solutions can contribute to sustainability, while increased production and consumption may lead to greater environmental challenges.

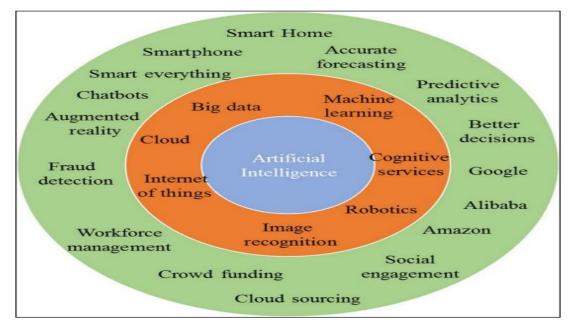
#### 5.5.3. Navigating the Fourth Industrial Revolution

To effectively navigate the Fourth Industrial Revolution, individuals, businesses, and governments must embrace innovation, foster collaboration, and address the associated challenges. This includes investing in education and training, developing ethical frameworks, and promoting policies that support sustainable and inclusive growth.

The Fourth Industrial Revolution is transforming the world in profound ways, offering new opportunities while also presenting complex challenges. Its successful integration into society will shape the future of work, industry, and daily life.

# 5.6. CRM-AI (Artificial Intelligence) and smart cloud technologies

The integration of Artificial Intelligence (AI) and smart cloud technologies into Customer Relationship Management (CRM) systems is transforming how businesses manage customer interactions, streamline operations, and drive growth. Here's a closer look at how these technologies are enhancing CRM systems:



#### 5.6.1. Al in CRM

- 1. Predictive Analytics:
  - Lead Scoring and Sales Forecasting: Al algorithms analyze historical data to predict which leads are more likely to convert and forecast future sales trends. This helps sales teams prioritize their efforts and make informed decisions.
  - Customer Behavior Predictions: Al can identify patterns and predict future customer behavior, such as churn risk, buying patterns, and product preferences.
- 2. Personalization:

- Dynamic Content Recommendations: AI-powered CRMs can provide personalized content recommendations based on customer behavior, preferences, and interactions. This enhances engagement and improves the customer experience.
- Tailored Marketing Campaigns: AI helps in creating highly targeted marketing campaigns by analyzing customer data and segmenting audiences more effectively.

#### 3. Chatbots and Virtual Assistants:

- 24/7 Customer Support: Al-driven chatbots provide instant responses to customer queries, handle routine tasks, and escalate issues to human agents when necessary. This improves customer service and reduces response times.
- Virtual Sales Assistants: Al assistants help sales representatives by automating routine tasks, such as scheduling meetings, sending followup emails, and managing to-do lists.

#### 4. Natural Language Processing (NLP):

- Sentiment Analysis: NLP algorithms analyse customer feedback, reviews, and social media posts to gauge sentiment and identify areas for improvement.
- Speech Recognition: Al-driven CRM systems can convert spoken interactions into text, enabling better documentation and analysis of customer conversations.

#### 5. Automation of Routine Tasks:

- Workflow Automation: Al automates repetitive tasks, such as data entry, lead routing, and task assignment, freeing up time for more strategic activities.
- Email Automation: AI can personalize and automate email responses, follow-ups, and marketing communications based on customer behavior and preferences.

#### 6. Enhanced Data Insights:

 Advanced Analytics: Al enables deeper data analysis and visualization, providing actionable insights into customer behavior, sales performance, and market trends.  Anomaly Detection: AI systems can identify unusual patterns or outliers in data, helping businesses detect and address potential issues proactively.

#### 5.6.2. Smart Cloud Technologies in CRM

#### 1. Scalability and Flexibility:

- Elastic Scalability: Cloud-based CRM systems can easily scale up or down based on business needs, accommodating growth and fluctuating demands without the need for significant infrastructure investments.
- **Flexible Access**: Cloud CRMs offer access from any device with an internet connection, enabling remote work and real-time collaboration.

#### 2. Integration Capabilities:

- Third-Party Integrations: Cloud CRMs can integrate with a wide range of third-party applications, including marketing automation tools, ERP systems, and social media platforms, enhancing overall functionality and data flow.
- API and SDK Availability: Many cloud CRMs provide APIs and SDKs that allow businesses to build custom integrations and extend the CRM's capabilities.

#### 3. Data Security and Compliance:

- Enhanced Security Measures: Leading cloud CRM providers implement robust security protocols, including encryption, multi-factor authentication, and regular security audits, to protect customer data.
- Compliance Support: Cloud CRMs often offer features and certifications that support compliance with regulations such as GDPR, HIPAA, and CCPA.

#### 4. Automatic Updates and Maintenance:

- Continuous Improvement: Cloud CRMs are updated regularly with new features, enhancements, and security patches, ensuring that businesses have access to the latest technology without manual upgrades.
- **Reduced IT Burden**: The cloud provider handles maintenance and infrastructure management, reducing the IT burden on internal teams.

#### 5. Advanced Analytics and Reporting:

- Real-Time Data Access: Cloud CRMs provide real-time access to data and analytics, enabling businesses to make timely, data-driven decisions.
- Customizable Dashboards: Users can create and customize dashboards to visualize key metrics, track performance, and generate reports tailored to their needs.

#### 6. Collaboration and Communication:

- Unified Communication: Cloud CRMs often include features for team collaboration, such as shared calendars, task management, and communication tools, improving coordination and productivity.
- Integration with Collaboration Tools: Integration with platforms like Slack, Microsoft Teams, and Google Workspace enhances communication and workflow within the CRM environment.

## 5.6.3. Benefits of Combining AI and Cloud Technologies in CRM

- Enhanced Customer Experience: Al-driven insights and personalization, combined with the flexibility and accessibility of cloud technologies, provide a seamless and tailored customer experience.
- **Increased Efficiency:** Automation and smart cloud capabilities streamline operations, reduce manual tasks, and improve overall efficiency.
- Scalability and Adaptability: The combination of AI and cloud technologies allows CRMs to scale with business growth and adapt to changing needs and market conditions.
- Data-Driven Decision Making: Advanced analytics and real-time data access enable businesses to make informed decisions and respond quickly to trends and opportunities.

The integration of AI and smart cloud technologies into CRM systems is driving significant advancements in how businesses manage customer relationships, optimize operations, and achieve strategic goals. By leveraging these technologies, organizations can enhance their CRM capabilities, deliver exceptional customer experiences, and stay competitive in a rapidly evolving marketplace.

## 5.7. Factors Support to Cloud

Supporting a successful transition to and operation in the cloud involves several factors that ensure a smooth, secure, and efficient experience. Here are the key factors that support cloud adoption and optimization:

#### 5.7.1. Strategic Planning and Readiness

- Business Objectives Alignment: Ensure that cloud adoption aligns with your organization's strategic goals and objectives. Identify how the cloud will support your business needs, such as scalability, cost savings, or enhanced agility.
- **Cloud Readiness Assessment:** Evaluate your current IT infrastructure, applications, and processes to determine readiness for cloud migration. This includes assessing the technical, organizational, and financial aspects.

#### 5.7.2. Selecting the Right Cloud Model and Provider

- Cloud Model Choice: Decide on the appropriate cloud model (public, private, hybrid, or multi-cloud) based on your organization's requirements for control, security, and flexibility.
- Provider Evaluation: Choose a cloud provider that meets your needs in terms of services offered, compliance, security, and support. Compare providers based on their SLAs (Service Level Agreements), pricing models, and performance.

#### 5.7.3. Security and Compliance

- **Data Protection:** Implement robust security measures, such as encryption, access controls, and regular security audits, to protect data in the cloud.
- Compliance Adherence: Ensure that your cloud provider and your cloud setup comply with relevant regulations and standards (e.g., GDPR, HIPAA). The provider should offer features and certifications that support compliance requirements.

#### 5.7.4. Cost Management and Optimization

 Cost Analysis: Conduct a thorough cost analysis to understand the pricing structure of different cloud services and to project the total cost of ownership (TCO).  Cost Optimization: Use cloud cost management tools to monitor and optimize spending. Implement practices such as rightsizing instances, leveraging reserved instances, and managing unused resources.

#### 5.7.5. Migration Strategy and Execution

- **Migration Planning:** Develop a detailed migration plan that includes application inventory, migration timelines, resource allocation, and risk management.
- **Data Migration:** Use tools and services designed for efficient and secure data migration. Consider data transfer speeds, compatibility, and potential downtime during the migration process.

#### 5.7.6. Performance and Scalability

- **Performance Monitoring:** Continuously monitor cloud performance to ensure that applications and services are running efficiently. Use monitoring tools to track metrics like latency, uptime, and resource utilization.
- Scalability Management: Leverage the cloud's ability to scale resources up or down based on demand. Implement auto-scaling and load balancing to handle varying workloads effectively.

#### 5.7.7. Disaster Recovery and Backup

- Disaster Recovery Planning: Establish a disaster recovery plan that includes backup strategies, recovery objectives, and procedures for data restoration.
- **Backup Solutions:** Implement automated and regular backups to ensure data integrity and availability in case of failures or data loss.

#### 5.7.8. Governance and Management

- Governance Policies: Define and enforce cloud governance policies to manage access, resource usage, and compliance. This includes setting up roles, permissions, and auditing processes.
- **Management Tools:** Utilize cloud management tools to oversee and control cloud resources, track usage, and automate management tasks.

#### 5.7.9. Integration and Interoperability

- **Application Integration:** Ensure that cloud services integrate seamlessly with existing on-premises systems and applications. Use APIs and connectors to facilitate interoperability.
- Data Integration: Implement data integration strategies to ensure smooth data flow between cloud and on-premises environments, and among various cloud services.

#### 5.7.10. Training and Change Management

- **Employee Training:** Provide training and resources to help employees understand cloud technologies, tools, and best practices. This includes training for IT staff and end-users.
- Change Management: Implement a change management strategy to guide your organization through the transition to the cloud, addressing potential challenges and fostering adoption.

#### 5.7.11. Vendor Support and Service Levels

- **Support Services:** Evaluate the support services offered by the cloud provider, including availability, responsiveness, and expertise. Ensure that support meets your organization's needs for troubleshooting and assistance.
- Service Level Agreements (SLAs): Review and negotiate SLAs to ensure that the cloud provider meets performance, uptime, and support expectations.

#### **5.7.12.** Innovation and Continuous Improvement

- **Stay Updated:** Keep abreast of the latest cloud technologies and trends. Regularly review new features and services offered by your cloud provider to take advantage of innovations.
- Continuous Improvement: Continuously assess and optimize cloud usage and strategies based on performance data, evolving business needs, and emerging technologies.

#### 5.7.13. Data and Application Modernization

• **Application Refactoring:** Evaluate and, if necessary, refactor applications to optimize them for the cloud environment. This might include rearchitecting applications for cloud-native features and scalability.

 Data Modernization: Modernize data management practices to leverage cloud capabilities, such as using cloud databases and data lakes for better scalability and analytics.

By focusing on these factors, organizations can successfully adopt cloud technologies, leverage their benefits, and address potential challenges, leading to more efficient operations, enhanced scalability, and improved overall performance.

#### **5.8 Factors not Support to Cloud**

When considering cloud adoption, it's important to be aware of factors that can hinder or complicate the transition. These challenges can impact the effectiveness, security, and overall success of cloud initiatives. Here are key factors that may not support cloud adoption:

#### 5.8.1. Data Security and Privacy Concerns

- Sensitive Data Handling: Concerns over how sensitive or confidential data is managed and protected in the cloud can be a significant barrier. Issues related to data breaches, unauthorized access, and compliance with privacy regulations can cause hesitation.
- Control over Data: Lack of control over data storage and access, especially when using public cloud services, can be a concern for organizations with strict security requirements.

#### 5.8.2. Cost Overruns and Management

- Unexpected Costs: Unanticipated expenses due to poorly managed cloud resources, such as over-provisioning or inefficient use of services, can lead to cost overruns.
- **Complex Pricing Models:** The complexity of cloud pricing models can make it difficult to predict costs and manage budgets effectively.

#### 5.8.3. Integration Challenges

- Compatibility Issues: Difficulties in integrating cloud services with existing on-premises systems and applications can disrupt workflows and create operational inefficiencies.
- Legacy Systems: Integration of legacy systems with cloud environments may be challenging and costly, potentially requiring significant modifications or replacements.

#### 5.8.4. Performance and Reliability Issues

- Latency and Downtime: Cloud services may experience latency or downtime, which can affect application performance and user experience.
- Service Interruptions: Reliance on cloud service providers means that service interruptions or outages can impact business operations, especially if there are inadequate backup or failover solutions.

#### **5.8.5. Compliance and Regulatory Challenges**

- **Regulatory Requirements:** Adhering to industry-specific regulations and standards (e.g., GDPR, HIPAA) can be complex in a cloud environment, especially if the cloud provider does not meet compliance requirements.
- **Geographical Data Regulations:** Compliance with data residency and sovereignty laws can be other cloud environments or platforms.

#### 5.8.6. Skills and Expertise Gaps

• Lack of In-House Expertise: Insufficient challenging, particularly if the cloud provider stores data in multiple global locations.

#### 5.8.7. Vendor Lock-In

- **Dependence on Specific Providers:** Organizations may become dependent on a single cloud provider's technologies, tools, and APIs, making it difficult to switch providers or move data and applications elsewhere.
- Proprietary Technologies: Use of proprietary technologies or services can limit flexibility and interoperability with knowledge and experience with cloud technologies can hinder effective implementation and management. This includes understanding cloud architecture, security, and cost management.

 Training Needs: The need for extensive training and upskilling for staff can be a barrier to cloud adoption, particularly for organizations with limited resources.

#### 5.8.8. Data Migration Challenges

- **Migration Complexity:** Migrating large volumes of data or complex applications to the cloud can be time-consuming, costly, and technically challenging.
- **Data Integrity:** Ensuring data integrity during migration and addressing potential data loss or corruption issues can be a concern.

#### 5.8.9. Change Management Issues

- Resistance to Change: Organizational resistance to adopting new technologies and processes can impede cloud adoption. Change management strategies are needed to address cultural and operational challenges.
- **Workflow Disruptions:** Transitioning to the cloud can disrupt existing workflows and processes, potentially affecting productivity and efficiency during the transition period.

#### 5.8.10. Legal and Contractual Issues

- Service Agreements: Ambiguities or unfavourable terms in service level agreements (SLAs) can lead to disputes over service quality, performance, and support.
- Legal Jurisdiction: Legal and jurisdictional issues related to cloud services, especially when dealing with international providers, can complicate dispute resolution and compliance.

#### 5.8.11. Data Backup and Recovery Concerns

- Backup Reliability: Ensuring that cloud backups are reliable and can be restored effectively is critical. Inadequate backup solutions or poor recovery processes can lead to data loss in case of failures.
- Disaster Recovery: Developing and testing disaster recovery plans in a cloud environment can be complex and may require additional considerations compared to traditional on-premises setups.

#### 5.8.12. Environmental and Energy Considerations

- Energy Consumption: The energy consumption of cloud data centers can be significant, raising concerns about the environmental impact of cloud computing.
- **Sustainability Practices:** Not all cloud providers prioritize sustainability or have transparent practices regarding their environmental footprint.
- **Management Complexity:** Managing a multi-cloud environment can add complexity in terms of integration, security, and cost management.
- Data Consistency: Ensuring data consistency and seamless operation across multiple cloud providers can be challenging and require careful coordination.

Recognizing and addressing these factors is essential for a successful cloud adoption strategy. Careful planning, thorough evaluation of providers, and effective change management can help mitigate these challenges and lead to a more successful cloud deployment.

## 5.9. Leveraging smart cloud technologies in

## **Customer Relationship Management (CRM)**

Leveraging smart cloud technologies in Customer Relationship Management (CRM) can significantly enhance how businesses manage customer interactions, streamline processes, and drive growth. Here's how smart cloud technologies can be applied to CRM systems:

#### 5.9.1. Scalability and Flexibility

- Elastic Resources: Cloud-based CRM systems can scale resources up or down based on demand. This flexibility ensures that the CRM can handle fluctuations in customer data and interaction volumes without performance degradation.
- On-Demand Access: Cloud CRMs provide access from any device with an internet connection, enabling remote work and real-time collaboration. This is particularly valuable for teams that are geographically dispersed or work in the field.

#### 5.9.2. Advanced Analytics and Reporting

- **Real-Time Insights:** Cloud CRMs often come with built-in analytics tools that provide real-time insights into customer behavior, sales performance, and marketing effectiveness. Dashboards and customizable reports help businesses make data-driven decisions.
- **Predictive Analytics:** By analyzing historical data and trends, cloud CRMs can offer predictive insights into customer behavior, sales forecasts, and market opportunities. This helps in better planning and strategy formulation.

#### 5.9.3. Integration Capabilities

- Seamless Integration: Cloud CRMs can easily integrate with a variety of other cloud-based applications, such as marketing automation platforms, ERP systems, and social media tools. This integration enhances data flow and operational efficiency.
- **APIs and Connectors:** Many cloud CRMs offer APIs and pre-built connectors that facilitate integration with third-party applications and services, allowing for customization and extended functionality.

#### 5.9.4. Enhanced Security and Compliance

- **Robust Security Measures:** Leading cloud CRM providers implement advanced security features, including encryption, multi-factor authentication, and regular security audits, to protect sensitive customer data.
- **Compliance Support:** Cloud CRMs often provide tools and features that help businesses comply with data protection regulations (e.g., GDPR, HIPAA), including data access controls, audit logs, and data retention policies.

#### 5.9.5. Automation and Efficiency

- Workflow Automation: Cloud CRMs enable automation of repetitive tasks, such as data entry, lead assignment, and follow-up reminders. This reduces manual effort and increases operational efficiency.
- Email and Campaign Automation: Automate email communications and marketing campaigns based on customer behaviour, preferences, and triggers. This ensures timely and relevant interactions with customers.

#### 5.9.6. Personalization and Customer Engagement

- **Dynamic Personalization:** Cloud CRMs leverage customer data to deliver personalized experiences, such as tailored product recommendations, customized offers, and targeted content.
- **Omni channel Engagement:** Integrate various communication channels (e.g., email, chat, and social media) into the CRM to provide a unified view of customer interactions and ensure consistent engagement across touch points.

#### **5.9.7. Collaboration and Communication**

- Integrated Collaboration Tools: Cloud CRMs often include built-in collaboration features, such as shared calendars, task management, and internal messaging, to facilitate team coordination and communication.
- **Document Sharing:** Easily share documents and resources within the CRM system, ensuring that all team members have access to the information they need to support customers effectively.

#### 5.9.8. Mobile Access and Usability

- **Mobile Apps:** Cloud CRMs typically offer mobile applications that provide access to CRM data and functionalities on the go. This is particularly useful for sales teams and customer service representatives who need to access information while out of the office.
- Responsive Design: Ensure that the CRM system is optimized for various devices and screen sizes, enhancing usability and accessibility for users.

#### 5.9.9. Cost Management and Optimization

- Pay-As-You-Go Model: Many cloud CRM providers offer flexible pricing models, such as pay-as-you-go or subscription-based plans, which allow businesses to manage costs based on their usage and needs.
- Cost Transparency: Cloud CRM platforms often provide tools for monitoring and managing usage, helping businesses avoid unexpected costs and optimize their CRM investments.

#### 5.9.10. Innovation and Continuous Improvement

- **Regular Updates:** Cloud CRMs are regularly updated with new features, enhancements, and security patches. This ensures that businesses benefit from the latest technology without the need for manual upgrades.
- Access to Emerging Technologies: Cloud CRMs can integrate with emerging technologies, such as artificial intelligence (AI), machine learning, and advanced analytics, to further enhance CRM capabilities and drive innovation.

#### 5.9.11. Disaster Recovery and Backup

- Automatic Backups: Cloud CRMs typically offer automated backup solutions to ensure data protection and recovery in case of data loss or system failure.
- Disaster Recovery Plans: Cloud providers often have disaster recovery plans and infrastructure in place to minimize downtime and ensure business continuity.

#### 5.9.12. Customer Support and Service

- Enhanced Support: Many cloud CRM providers offer comprehensive support services, including online resources, customer service teams, and community forums, to assist businesses with troubleshooting and optimizing their CRM systems.
- Service Level Agreements (SLAs): Cloud CRM providers often include SLAs that define performance expectations, uptime guarantees, and support response times.

By leveraging these smart cloud technologies, businesses can enhance their CRM capabilities, improve customer experiences, streamline operations, and achieve better overall performance. The cloud's scalability, flexibility, and integration capabilities enable businesses to adapt to changing needs and stay competitive in a rapidly evolving marketplace.

## 5.10. Integrating Big Data into Customer Relationship Management (CRM)

Integrating Big Data into Customer Relationship Management (CRM) systems can significantly enhance how businesses understand and interact with their customers. By leveraging large volumes of diverse data, organizations can gain deeper insights, improve personalization, and drive more informed decision-making. Here's how to effectively integrate Big Data into CRM systems:

#### 5.10.1. Data Collection and Integration

- Aggregating Data Sources: Integrate various data sources into the CRM system, including customer interactions, purchase history, social media activity, web analytics, and external data (e.g., market trends, demographic data).
- **Data Integration Platforms**: Use data integration tools and platforms to aggregate and unify data from disparate sources, ensuring a comprehensive and accurate view of customer information.

## 5.10.2. Advanced Analytics and Insights

- **Customer Segmentation:** Utilize Big Data analytics to segment customers based on behaviour, preferences, and demographics. This allows for more targeted marketing efforts and personalized experiences.
- **Predictive Analytics:** Apply predictive analytics to forecast customer behaviour, such as potential churn, buying patterns, and product interests. This helps in proactive engagement and strategy planning.
- Sentiment Analysis: Analyse customer feedback, reviews, and social media posts using natural language processing (NLP) to gauge sentiment and identify trends or issues.

#### 5.10.3. Personalization and Targeting

 Customized Offers: Use insights from Big Data to deliver highly personalized offers, recommendations, and content based on individual customer preferences and behaviour. • **Behavioural Targeting**: Implement targeted marketing campaigns and communications based on detailed analysis of customer behaviour and interactions with your brand.

#### 5.10.4. Enhanced Customer Experience

- **Real-Time Interaction:** Leverage real-time data to provide immediate responses and support during customer interactions. This includes personalized recommendations and timely problem resolution.
- Omni channel Integration: Integrate data across all customer touch points to provide a seamless and consistent experience, whether customers are interacting via email, social media, chat, or in-store.

#### 5.10.5. Improved Decision-Making

- Data-Driven Strategies: Utilize Big Data insights to inform strategic decisions, such as product development, market expansion, and customer engagement strategies.
- Performance Metrics: Analyze key performance indicators (KPIs) and other metrics to assess the effectiveness of CRM initiatives and make datadriven improvements.

#### 5.10.6. Automation and Efficiency

- Automated Insights: Implement automation tools that use Big Data to generate actionable insights and recommendations without manual intervention.
- **Process Optimization:** Use data analytics to identify inefficiencies in CRM processes and optimize workflows, such as lead management, customer service, and marketing automation.

#### 5.10.7. Data Quality and Governance

 Data Cleansing: Ensure data accuracy and quality by implementing data cleansing processes to remove duplicates, correct errors, and standardize data formats.  Governance Framework: Establish data governance policies to manage data privacy, security, and compliance. This includes defining roles, responsibilities, and procedures for data management.

#### 5.10.8. Advanced Reporting and Visualization

- **Custom Dashboards:** Create custom dashboards and visualizations that display key metrics and insights derived from Big Data, making it easier for teams to interpret and act on the information.
- Interactive Reports: Use interactive reporting tools to explore data dynamically, allowing users to drill down into specific metrics and gain a deeper understanding of customer trends and behaviours.

#### 5.10.9. Integration with AI and Machine Learning

- Al-Driven Insights: Combine Big Data with artificial intelligence (AI) and machine learning to enhance predictive analytics, automate decision-making, and improve personalization.
- Recommendation Engines: Implement AI-powered recommendation engines that analyse Big Data to provide personalized product or service suggestions based on customer behaviour and preferences.

#### 5.10.10. Scalability and Flexibility

- Cloud-Based Solutions: Leverage cloud-based Big Data solutions to handle large volumes of data and scale resources as needed. Cloud platforms offer flexibility and scalability to accommodate growing data needs.
- **Data Warehousing:** Use data warehousing solutions to store and manage large datasets, enabling efficient data retrieval and analysis.

#### 5.10.11. Customer Journey Mapping

- **Comprehensive View:** Map the entire customer journey using Big Data to understand how customers interact with your brand across different stages and touch points.
- Journey Optimization: Use insights from journey mapping to optimize customer experiences, identify pain points, and enhance engagement strategies.

#### 5.10.12. Compliance and Ethics

 Data Privacy: Ensure compliance with data protection regulations (e.g., GDPR, CCPA) by implementing strong privacy controls and transparent data handling practices.

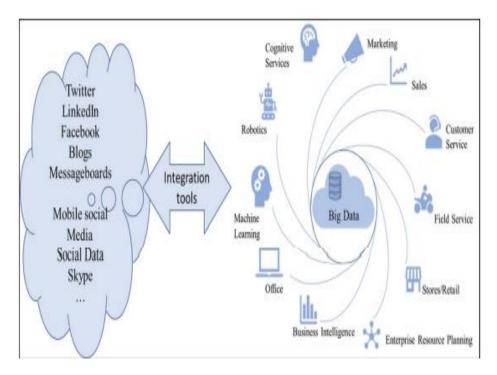
**Ethical Use**: Consider the ethical implications of using Big Data and AI, and ensure that data practices align with organizational values and customer expectations. By effectively integrating Big Data into CRM systems, organizations can gain a more comprehensive understanding of their customers, enhance engagement and personalization, and drive more strategic decisionmaking. The combination of Big Data and CRM enables businesses to leverage actionable insights, improve customer experiences, and stay competitive in a datadriven marketplace.

## 5.11. Social selling and social advertising

Social selling and social advertising are two key strategies in leveraging social media for business growth and customer engagement. While they are interconnected, they serve different purposes and involve distinct approaches. Here's a breakdown of each:



Social selling involves using social media platforms to build relationships, engage with potential customers, and drive sales through direct interactions. It focuses on creating a genuine connection with prospects by providing value and addressing their needs.



#### 5.11.2. Aspects about Social Selling:

#### 1. Building Relationships:

- **Engagement**: Actively engage with prospects by liking, commenting on, and sharing their content. This helps in building trust and rapport.
- Networking: Connect with potential clients, industry influencers, and thought leaders to expand your network and create opportunities for business development.

#### 2. Providing Value:

- Content Sharing: Share valuable and relevant content (e.g., articles, case studies, and whitepapers) to establish yourself or your brand as a thought leader in your industry.
- Personalized Communication: Tailor your messages and interactions based on the interests and needs of your prospects, showing that you understand their specific challenges and goals.

#### 3. Leveraging Social Media Tools:

- Social Listening: Use social listening tools to monitor conversations, track mentions of your brand, and identify potential leads based on their discussions and pain points.
- **4. CRM Integration:** Integrate social media interactions with your CRM system to track engagement, manage relationships, and follow up effectively.

#### 5. Building a Personal Brand:

- Professional Presence: Maintain a professional and consistent presence on social media platforms, showcasing your expertise and establishing credibility in your field.
- Thought Leadership: Share insights, opinions, and knowledge to position yourself as an expert and attract followers interested in your expertise.

#### 6. Metrics and Measurement:

- Engagement Metrics: Track metrics such as likes, comments, shares, and direct messages to assess the effectiveness of your social selling efforts.
- Lead Generation: Measure the number of leads generated through social interactions and the conversion rates of those leads into customers.

#### 5.11.3. Social Advertising

Social advertising involves using paid ads on social media platforms to reach a targeted audience, drive traffic, and achieve specific marketing objectives. It leverages the advanced targeting capabilities of social media platforms to reach potential customers based on their interests, behaviours, and demographics.

#### 5.11.4. Aspects about Social Advertising:

#### 1. Targeted Advertising:

 Audience Segmentation: Define and target specific audience segments based on criteria such as age, gender, location, interests, behaviours, and job titles. This helps in reaching the right audience with your ads.  Custom Audiences: Utilize custom audience features to target users who have previously interacted with your brand, visited your website, or engaged with your content.

#### 2. Ad Formats:

- **Image and Video Ads**: Create visually appealing ads using images and videos to capture attention and convey your message effectively.
- Carousel Ads: Use carousel ads to showcase multiple products or features in a single ad unit, allowing users to swipe through different options.
- **Sponsored Content**: Promote posts or articles to increase visibility and engagement with your content.

#### 3. Ad Placement and Budgeting:

- Platform Selection: Choose the social media platforms that align with your target audience and advertising goals (e.g., Facebook, Instagram, LinkedIn, and Twitter).
- Budget Management: Set a budget for your social advertising campaigns, including daily or lifetime budgets, and adjust based on performance and ROI.

#### 4. Performance Tracking and Optimization:

- Analytics: Monitor ad performance using analytics tools provided by social media platforms. Track metrics such as impressions, clicks, conversions, and cost-per-click (CPC).
- A/B Testing: Conduct A/B tests to compare different ad variations and determine which elements (e.g., headlines, images, calls-to-action) perform best.

#### 5. Retargeting and Remarketing:

- Retargeting: Implement retargeting campaigns to reach users who have previously visited your website or engaged with your content but have not yet converted.
- Lookalike Audiences: Create lookalike audiences based on your existing customer base to reach new users who share similar characteristics and behaviours.

## **5.11.5. Differences and Complementary Aspects**

- Social Selling focuses on relationship-building and organic engagement with prospects through social interactions and content sharing. It is a longterm strategy aimed at nurturing relationships and establishing trust.
- **Social Advertising** involves paid efforts to reach a broader audience quickly and achieve specific marketing goals. It is more focused on driving immediate actions, such as website visits, sign-ups, or purchases.

#### 5.11.6. Complementary Use:

- Integrated Approach: Combining social selling and social advertising can enhance overall effectiveness. For example, social ads can drive traffic and awareness, while social selling can build deeper relationships and engage potential leads.
- **Consistent Messaging:** Ensure that the messaging and branding used in social advertising align with your social selling efforts to create a cohesive and compelling customer experience.

By leveraging both social selling and social advertising, businesses can create a comprehensive social media strategy that maximizes reach, builds meaningful relationships, and drives conversions.

## 5.12. Integrating Social Selling and Social

## Advertising

Integrating social selling and social advertising creates a powerful strategy that combines the strengths of both approaches to maximize customer engagement, build relationships, and drive conversions. Here's how to effectively integrate social selling and social advertising:

#### 5.12.1. Seamless Customer Journey

Combining social selling and social advertising ensures a seamless customer journey from initial awareness to final purchase.

- Lead Generation with Ads: Use social advertising to attract potential leads by promoting content, products, or services to a broader audience.
- Follow-Up with Social Selling: Once potential leads interact with your ads, social selling strategies can nurture these leads through personalized engagement, relationship-building, and content sharing.

#### 5.12.2. Targeting and Personalization

- Audience Segmentation: Use the targeting capabilities of social advertising to define and segment your audience by behaviour, demographics, and interests. Ads can attract potential customers who are most likely to benefit from your product or service.
- Social Selling for Tailored Interactions: After gaining interest from your ads, social sellers can engage with prospects through tailored and personalized communication, addressing their specific needs and providing solutions.

#### 5.12.3. Building Trust with Paid Content and Organic

#### Interactions

- Sponsored Content as a Trust Builder: Promote content that adds value, such as blog posts, webinars, and case studies, to educate and build trust with your audience. Sponsored ads can introduce potential customers to your expertise.
- Authentic Conversations: Social selling takes over from here by engaging users who interacted with the sponsored content. Sellers can initiate personalized conversations based on the prospect's behavior, thus deepening trust.

#### 5.12.4. Leveraging Data and Insights

- Ad Performance Insights: Use data from social advertising campaigns to identify high-potential leads based on ad interactions such as clicks, views, and conversions.
- **Inform Social Selling Tactics:** This data can inform social selling strategies by identifying which users to target for personalized engagement and which messages resonate most with them.

#### 5.12.5. Retargeting and Relationship Nurturing

• **Retargeting with Ads**: Use social advertising to retarget users who have interacted with your brand but haven't converted yet. Retargeting can re-engage these users with personalized offers or reminders.

- Social Sellers Close the Loop: Social sellers can follow up with these prospects in a more personal manner, initiating conversations and addressing any objections or questions that may prevent them from making a purchase.
- ٠

## 5.12.6. Combining Paid Reach and Organic Relationships

- Expanding Reach with Ads: Social advertising helps you reach a broader audience that may not yet be familiar with your brand. Paid ads can introduce them to your brand and value proposition.
- Relationship-Building with Organic Efforts: Social selling can take the broader pool of leads generated by ads and build relationships through organic interactions, including social media engagement, direct messaging, and content sharing.

#### 5.12.7. Lead Nurturing and Customer Engagement

- Lead Capture through Ads: Social ads can promote lead capture mechanisms, such as webinars, e-books, or gated content, where users provide their contact information in exchange for valuable content.
- Social Sellers Engage with Warm Leads: Social sellers can then follow up with these captured leads, initiating personalized interactions to move them further down the sales funnel.

#### 5.12.8. A/B Testing and Content Optimization

- Test Messaging with Ads: Use A/B testing in your social ads to determine which messages and content types resonate most with your target audience.
- Refine Social Selling Approach: Based on the performance of different ad variations, social sellers can refine their communication strategies, using the best-performing content in their one-on-one interactions.

#### **5.12.9. Strengthening Brand Presence and Consistency**

• **Unified Branding:** Ensure that both your social ads and social selling efforts reflect a consistent brand voice and messaging. This helps build a cohesive brand experience and reinforces trust with customers.

 Omnichannel Engagement: Align your social selling and social advertising efforts across multiple social platforms (LinkedIn, Instagram, Facebook, and Twitter) to provide consistent engagement regardless of where your customers interact with your brand.

#### 5.12.10. Performance Tracking and Continuous

#### Improvement

- Ad Analytics: Track the performance of social advertising campaigns through metrics such as impressions, clicks, conversion rates, and cost-perclick (CPC). Use this data to refine targeting and content.
- Social Selling KPIs: Measure the effectiveness of social selling efforts through engagement metrics (e.g., messages sent, responses received) and lead conversion rates. Adjust your approach based on the data.

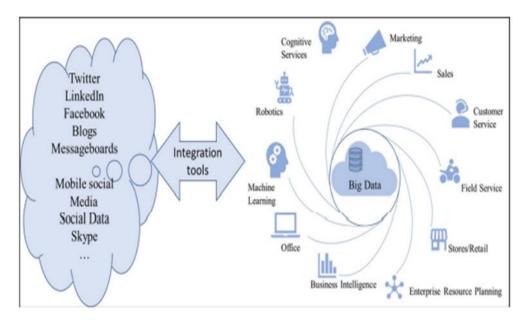
#### 5.12.11. Example: Integration in Practice

- 1. Awareness Stage (Advertising): A company runs targeted ads promoting a free whitepaper on LinkedIn. The ad reaches a wide audience and directs them to download the whitepaper by filling out a form.
- 2. Consideration Stage (Social Selling): Once prospects download the whitepaper, the social selling team uses LinkedIn to follow up with personalized messages. They provide additional resources, answer questions, and build a relationship based on the prospect's specific industry or challenge.
- 3. Decision Stage (Advertising and Social Selling): If the prospect shows further interest (e.g., engaging with more content or responding to messages), the company runs a retargeting ad with a special offer. At the same time, the social seller may arrange a demo or consultation to guide the prospect toward making a purchase decision.

By integrating social selling and social advertising, businesses can create a unified strategy that maximizes the impact of paid outreach while fostering meaningful, personalized connections with prospects and customers. This synergy ensures a more comprehensive and effective approach to customer engagement and sales.

# 5.13. Implementing Tools of social selling and social advertising

Implementing tools for social selling and social advertising involves choosing the right platforms, integrating technologies, and aligning strategies to ensure seamless execution. Here's a guide to the tools that can help maximize the impact of both approaches:



## 5.13.1. Tools for Social Selling

#### 1. LinkedIn Sales Navigator

- **Purpose**: A comprehensive social selling tool designed for B2B sales.
- Features:
  - Advanced lead search and recommendations based on your target market.
  - InMail messaging to contact leads directly.
  - Real-time insights on leads and companies.
  - Integration with CRM tools like Salesforce.
- Usage: Use Sales Navigator to identify potential leads, track prospect activities, and engage with personalized outreach.

#### 2. Hootsuite

 Purpose: A social media management tool that allows for monitoring and engagement across multiple platforms.

- Features:
  - Schedule and automate social media posts.
  - Monitor social mentions and keywords related to your business.
  - Integrate with CRM systems and other sales tools.
  - Social listening and analytics.
- Usage: Use Hootsuite to track and engage with customer conversations, monitor competitor activity, and maintain an active social presence across networks.

### 3. Sprout Social

- Purpose: A social media management and listening tool tailored for customer engagement.
- Features:
  - Social listening for monitoring brand mentions and industry trends.
  - Customizable reports on engagement and social performance.
  - Tools for managing customer relationships through social media channels.
  - Conversation history tracking for personalized interactions.
- Usage: Leverage Sprout Social to engage with prospects, track interactions over time, and maintain organized communications for social selling.

### 4. HubSpot CRM with Social Integration

- **Purpose**: A CRM platform with integrated social selling capabilities.
- Features:
  - Track interactions and activity across social platforms.
  - Manage email and social outreach in one place.
  - Automated follow-up workflows based on social interactions.
  - Integrated lead tracking and nurturing.
- **Usage**: Use HubSpot to track prospects' social activity, integrate personalized outreach, and align with the sales funnel.

### 5. ZoomInfo

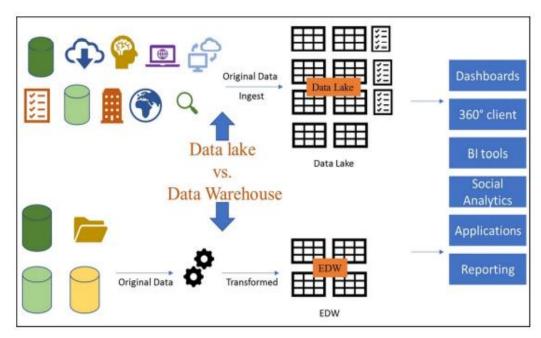
- **Purpose**: A platform for prospecting and B2B data intelligence.
- Features:

- Access to a large database of company and contact information.
- Advanced search filters to find targeted leads.
- Insights on company changes, job openings, and news.
- Integration with social selling strategies and platforms like LinkedIn.
- Usage: Use ZoomInfo to enhance lead generation efforts with accurate data and relevant context, enabling more personalized outreach via social selling.

#### 6. Crystal

- Purpose: A tool for understanding personality types based on social profiles.
- Features:
  - Personality assessments for LinkedIn contacts.
  - Communication tips tailored to each individual's personality.
  - Email and social outreach templates customized based on psychological insights.
- Usage: Integrate Crystal into your social selling to tailor outreach strategies based on prospects' personality traits, enhancing rapportbuilding and relationship development.

# 5.13.2. Tools for Social Advertising



### 1. Facebook Ads Manager

- Purpose: A comprehensive platform for creating and managing Facebook and Instagram ads.
- Features:
  - Audience targeting based on demographics, interests, and behaviours.
  - Lookalike audience creation.
  - A/B testing for different ad creatives and strategies.
  - Detailed analytics on ad performance and ROI.
- Usage: Use Facebook Ads Manager to run targeted ads to different audience segments, retarget website visitors, and test campaigns for performance optimization.

### 2. LinkedIn Ads

- Purpose: A platform for creating targeted ads on LinkedIn, especially for B2B advertising.
- Features:
  - Targeting based on job titles, industries, company size, and professional attributes.
  - Sponsored content, InMail ads, and dynamic ads.
  - LinkedIn Lead Gen forms for capturing lead information directly from ads.
- **Usage**: Use LinkedIn Ads for B2B lead generation, brand awareness, and promoting industry-related content to a professional audience.

### 3. Google Ads (Social Campaign Integration)

- Purpose: Google Ads can be integrated with social campaigns for retargeting and audience expansion.
- Features:
  - Create display ads across YouTube and Google's display network.
  - Retarget social visitors using Google's remarketing features.
  - Smart bidding and optimization based on social and search interactions.

• **Usage**: Use Google Ads to retarget prospects who have engaged with your social media content or ads and create cross-platform campaigns.

### 4. AdEspresso

- Purpose: A tool designed to simplify the creation and management of Facebook, Instagram, and Google ads.
- Features:
  - Create, test, and optimize ads across multiple social platforms.
  - Easy A/B testing of different ad creative and audiences.
  - Detailed performance analytics for cross-channel campaigns.
- Usage: Use Ad Espresso for efficient ad creation, audience targeting, and testing to ensure you maximize ROI across social advertising platforms.

### 5. Buffer Ads Manager

- Purpose: A simplified social media scheduling and ad management platform.
- Features:
  - Plan, create, and schedule paid social ads across Facebook, Instagram, and other networks.
  - Manage social posts and ads in one place.
  - Analyse both organic and paid performance from a single dashboard.
- Usage: Use Buffer Ads Manager to create and optimize both paid and organic social content, managing your entire social media strategy in one tool.

### 6. Kenshoo

- **Purpose**: A platform for managing and optimizing social and search advertising campaigns.
- Features:
  - Al-powered insights for optimizing social ad campaigns.
  - Cross-channel advertising management (Facebook, Instagram, Google, etc.).
  - Unified reporting and analytics.

 Usage: Use Kenshoo for advanced optimization of social and search ad campaigns, focusing on performance improvements driven by AIbased recommendations.

# 5.13.3. Integrating Social Selling and Social Advertising

### Tools

- CRM Integration: Use tools like HubSpot or Salesforce that integrate social selling efforts (such as LinkedIn messages) and social advertising data (such as lead generation from ads). This provides a unified view of customer interactions and lead nurturing.
- Retargeting Campaigns: Tools like Facebook Ads Manager and LinkedIn Ads allow you to retarget users who have interacted with your social posts or visited your website. Combine this with your social selling outreach to engage prospects more personally.
- Cross-Platform Analytics: Use tools like Hootsuite and AdEspresso to track both organic engagement and paid ad performance. This allows for data-driven decision-making in both your social selling interactions and social advertising strategies.
- 4. Al and Automation: Tools like Sprout Social and Kenshoo offer AI-driven insights for optimizing both paid ads and organic social efforts, helping you manage both advertising spend and social selling tactics with greater efficiency.
- 5. Personalized Messaging with Advertising: Use tools like LinkedIn Sales Navigator or Crystal alongside your advertising tools to inform your outreach. For example, after running a LinkedIn ad, use the data from interactions to craft highly personalized follow-up messages in LinkedIn Sales Navigator.

By implementing these tools effectively, businesses can seamlessly integrate social selling and social advertising efforts, creating a comprehensive strategy that drives both engagement and conversions. This allows for a more data-driven, targeted approach to customer interactions, ultimately leading to stronger relationships and better sales outcomes.

# 5.14. A sustainable CRM platform

A sustainable CRM (Customer Relationship Management) platform integrates eco-friendly practices with effective customer relationship management. As sustainability becomes increasingly important for businesses and consumers, selecting or developing a CRM platform that supports sustainability can help align corporate values with operational practices. Here's what to look for and how to implement a sustainable CRM platform:

# 5.14.1. Features of a Sustainable CRM Platform

### 1. Energy Efficiency

- Cloud-Based Solutions: Opt for cloud-based CRM platforms that utilize data centres powered by renewable energy sources. Cloud providers like AWS, Google Cloud, and Microsoft Azure have commitments to sustainability.
- Energy-Efficient Data Centres: Choose CRM providers with data centres that prioritize energy efficiency, reducing the carbon footprint associated with data storage and processing.

### 2. Eco-Friendly Practices

- Green Certifications: Look for CRM platforms that have certifications such as ISO 14001 (Environmental Management Systems) or LEED (Leadership in Energy and Environmental Design) for their data centers.
- Carbon Offset Programs: Some CRM providers participate in carbon offset programs to mitigate the environmental impact of their operations.

### **3.** Resource Efficiency

- Optimized Data Storage: Ensure the CRM platform uses efficient data storage and management practices to minimize unnecessary data duplication and storage.
- Efficient Resource Allocation: Choose a CRM that optimizes server and network resource usage to reduce overall energy consumption.

### 4. Sustainable Development Practices

- Green Software Development: Select CRM solutions developed with sustainable coding practices, such as efficient algorithms and minimal resource consumption.
- Continuous Improvement: The platform should engage in regular updates and improvements that enhance performance while minimizing environmental impact.

### 5. Support for Sustainable Business Practices

- **Paperless Operations**: Support electronic document management and digital communication to reduce reliance on paper.
- Sustainable Supply Chain Management: The CRM should integrate with tools and systems that support sustainable supply chain practices, including tracking and reporting on sustainability metrics.

### 6. User Education and Awareness

- Sustainability Reporting: The CRM platform should provide tools for tracking and reporting on sustainability metrics and goals, helping businesses monitor and improve their environmental impact.
- Training and Resources: Offer resources and training to users on how to use the CRM in an eco-friendly manner, such as reducing unnecessary data processing and promoting digital rather than physical interactions.

# **5.14.2. Examples of Sustainable CRM Practices and Tools**

### 1. Salesforce Sustainability Initiatives

- Sustainable Data Centres: Salesforce operates data centres that are powered by renewable energy and have achieved carbon neutrality.
- Sustainability Cloud: Salesforce offers the Sustainability Cloud, which helps businesses track and report their sustainability metrics and carbon footprint.

### 2. Microsoft Dynamics 365

• **Green Data Centres**: Microsoft is committed to running its data centres on renewable energy and achieving carbon neutrality.

 Sustainability Features: Dynamics 365 integrates with Microsoft's broader sustainability initiatives, including tools for tracking environmental impact and promoting sustainable practices.

### 3. HubSpot

- Paperless Documentation: HubSpot promotes digital interactions and documentation, reducing the need for physical paper.
- Energy-Efficient Operations: HubSpot utilizes cloud services that are committed to renewable energy and efficient data centre practices.

### 4. Zoho CRM

- Energy-Efficient Cloud: Zoho operates data centres with energyefficient practices and a focus on reducing the carbon footprint.
- Eco-Friendly Initiatives: Zoho has various green initiatives, including tree planting and promoting sustainable practices within their operations.

## 5.14.3. Implementing a Sustainable CRM Platform

### 1. Evaluate Provider Sustainability

 Assess potential CRM providers based on their environmental policies, data centre energy efficiency, and participation in sustainability initiatives.

### 2. Integrate with Sustainable Practices

Align CRM operations with your company's overall sustainability goals.
 For example, use CRM features to streamline processes and reduce waste, and integrate with other tools that support sustainable practices.

### 3. Monitor and Report

 Utilize the CRM's reporting capabilities to track and analyze your company's sustainability performance. Use these insights to set and achieve sustainability goals.

### 4. Educate and Train

 Provide training to your team on how to use the CRM efficiently and in alignment with your sustainability objectives. Encourage practices that reduce digital waste and optimize resource use.

#### 5. Regular Review and Improvement

 Continuously review the sustainability performance of your CRM platform and seek improvements. Stay informed about new technologies and practices that can further enhance sustainability.

# **Unit summary**

Cloud deployment involves using third-party service providers to host and manage IT resources, such as servers and applications, accessible over the internet. This model is highly scalable, allowing organizations to easily adjust their resources based on demand without the constraints of physical hardware. Costefficiency is a significant advantage, with pay-as-you-go pricing reducing upfront investments and ongoing expenses. The cloud also provides high accessibility, enabling remote work and collaboration from anywhere with an internet connection. Additionally, cloud providers handle automatic updates and maintenance, alleviating the burden on internal IT staff and often including disaster recovery solutions. However, reliance on third-party providers raises concerns about data security, and performance can be affected by internet connectivity issues. Organizations also have less control over the physical infrastructure and some aspects of the environment.

### Let us sum up:

Cloud Computing: The delivery of computing services—including servers, storage, databases, networking, software, and more—over the internet ("the cloud"), providing flexible resources, faster innovation, and economies of scale.

Public Cloud: A cloud service model where resources are provided over the internet and shared among multiple organizations or users. Examples include Amazon Web Services (AWS), Microsoft Azure, and Google Cloud Platform (GCP).

Private Cloud: A cloud infrastructure exclusively used by a single organization, either hosted on-premise or by a third-party provider. It offers more control and security but may have higher costs.

# Self-assessment questions

- 1) What are the three main pillars of Customer Relationship Management?
- 2) How does each pillar contribute to overall effectiveness of CRM strategies?
- 3) What is meant by a 360-degree client view in CRM?
- 4) How can a 360-degree client view enhance customer service and satisfaction?
- 5) Describe the evolution of Artificial Intelligence (AI) and its impact on CRM.
- 6) What is the current state of AI in CRM applications?
- 7) How can AI and machine learning be integrated into a CRM strategy to improve customer relationships?
- 8) Discuss the benefits and challenges of teaming up AI with people in CRM processes.
- 9) What ethical aspects need to consider when applying AI to CRM solutions?
- 10) Provide an example of how AI is used in CRM processes to enhance customer engagement and business outcomes.

# **REFERENCE:**

- 1. Gordon, Keith Principles of data management \_ facilitating information sharing-BCS Learning & Development Limited (2013) (1)\_compressed
- 2. Michael T. Goodrich, Roberto Tamassia, Michael H. Goldwasser Data Structures and Algorithms in Python (2013, Wiley) - libgen.li
- 3. https://en.wikipedia.org/wiki/Customer\_relationship\_management

### Glossary

Software as a Service (SaaS): A cloud-based service where applications are hosted by a service provider and made available to customers over the internet. Examples include Salesforce, Office 365, and Dropbox.

Infrastructure as a Service (IaaS): A cloud computing model that provides virtualized computing resources over the internet. Users can rent virtual servers,

storage, and networks. Examples include AWS EC2, Google Compute Engine, and Microsoft Azure VMs.

Platform as a Service (PaaS): A cloud computing model that provides a platform allowing customers to develop, run, and manage applications without dealing with the underlying infrastructure. Examples include Google App Engine and Heroku.

Scalability: The capability of a cloud service to handle growing amounts of work or to be easily enlarged. It can be vertical (scaling up) or horizontal (scaling out).

Cost-Efficiency: A pricing model in cloud computing where users pay only for the resources they consume, often leading to reduced costs compared to traditional on-premise setups.

On-Premise Computing: The practice of hosting and managing IT resources, such as servers and applications, within an organization's own facilities. All hardware and software are managed internally.

Capital Expenditure (CapEx): The upfront costs associated with purchasing and installing hardware and software for on-premise deployment. These costs are usually significant and involve long-term investment.

Data Security: Measures and protocols in place to protect data from unauthorized access and breaches. On-premise deployment allows organizations to have direct control over their security measures.

Maintenance: The ongoing tasks involved in keeping IT systems operational, including updates, patches, and troubleshooting. In on-premise setups, these responsibilities fall on internal IT staff.

Customization: The ability to tailor IT systems and applications to meet specific organizational needs and requirements. On-premise solutions often offer greater customization opportunities compared to cloud services.

Hybrid Deployment

Hybrid Cloud: A computing environment that combines public and private cloud infrastructures, allowing data and applications to be shared between them. It provides a balance of flexibility and control.

Hybrid IT: The integration of on-premise IT resources with cloud services, allowing organizations to utilize both environments effectively according to their needs.

Data Integration: The process of combining data from different sources, such as on-premise and cloud systems, to create a unified view. This is crucial in hybrid deployments to ensure seamless data flow and consistency.

Workload Management: The practice of distributing workloads across different environments, such as cloud and on-premise systems, to optimize performance, cost, and resource utilization.

Flexibility: The ability to adjust resources and services in a hybrid environment to meet changing demands or requirements, taking advantage of both cloud scalability and on-premise control.

Disaster Recovery: Strategies and tools used to recover data and resume operations in the event of a failure. Hybrid deployments can offer enhanced disaster recovery options by utilizing both cloud and on-premise resources.

Security Management: The practice of overseeing and securing data and applications across both cloud and on-premise environments. Hybrid deployments require careful coordination to manage security across different platforms.

# Check your progress:

- 1. What is a primary benefit of cloud computing related to scalability?
  - A) High initial capital investment
  - B) Ability to scale resources up or down based on demand
  - C) Requirement for extensive on-site hardware
  - D) Fixed resource allocation

Answer: B) Ability to scale resources up or down based on demand

- 2. Which of the following is a key advantage of on-premises computing regarding data control?
  - A) High latency in data access
  - B) Limited customization options
  - C) Complete control over hardware and security configurations
  - D) Automatic scalability

Answer: C) Complete control over hardware and security configurations

- 3. How does a hybrid computing environment help with disaster recovery?
  - A) By eliminating the need for disaster recovery planning
  - B) By combining cloud-based backups with on-premises systems
  - C) By focusing solely on on-premises backups
  - D) By relying exclusively on cloud storage
  - Answer: B) By combining cloud-based backups with on-premises systems
- 4. Which objective is a primary benefit of cloud computing in terms of cost?
  - A) High upfront capital expenditure
  - B) Pay-as-you-go pricing model
  - C) Long-term fixed costs
  - D) High maintenance costs
  - Answer: B) Pay-as-you-go pricing model
- 5. What is a key benefit of on-premises computing related to performance?
  - A) High latency due to remote access
  - B) Reduced performance due to shared resources
  - C) High performance with minimal latency due to local management
  - D) Limited performance optimization options

Answer: C) High performance with minimal latency due to local management

- 6. Which objective of hybrid computing allows organizations to bridge legacy systems with new technologies?
  - A) Increased initial setup costs
  - B) Integration and modernization of existing systems

C) Sole reliance on cloud services

D) Limited customization

Answer: B) Integration and modernization of existing systems

7. What is a primary advantage of cloud computing related to accessibility?

A) Limited access from remote locations

B) Access to applications and data from anywhere with an internet connection

C) Dependence on physical hardware for access

D) Restricted access to local users only

Answer: B) Access to applications and data from anywhere with an internet connection

8. Which objective of on-premises computing supports stringent regulatory requirements?

A) Easy scalability

- B) Data control and privacy
- C) High availability of cloud serves
- D) Automatic disaster recovery

Answer: B) Data control and privacy

- 9. How does hybrid computing optimize costs?
  - A) By focusing solely on on-premises infrastructure
  - B) By balancing costs between cloud and on-premises resources
  - C) By eliminating cloud services entirely
  - D) By increasing expenses for both cloud and on-premises systems

Answer: B) By balancing costs between cloud and on-premises resources

10. What is a major objective of hybrid computing related to performance?

A) Solely relying on cloud-based resources

B) Achieving high performance for critical applications while using the cloud for other workloads

- C) Limited options for integrating cloud and on-premises resources
- D) Reduced flexibility in managing workloads

Answer: B) Achieving high performance for critical applications while using the cloud for other workloads

# **Open-Source e-content links:**

https://atlan.com/cloud-vs-on-premise-vs-hybrid/ https://nettechconsultants.com/blog/cloud-computing-hybrid-cloud-on-premiseguide/